



CUTTING | MOUNTING | GRINDING, POLISHING, ETCHING | ANALYSIS, HARDNESS TESTING

SOLUTIONS IN MATERIALOGRAPHY & HARDNESS TESTING





I 1980

Foundation of ATM.

Start of sales activities as a fullservice provider for the metallographic laboratory.

I 1996

I 1998

Innovation award for the cut-off machine Brillant 260.

1 2007

Relocation to today's headquarters in Mammelzen.

1 2009

First materialography conference QUALITY.

I 2010

QNESS is founded.

I 2015

ATM becomes part of Verder Scientific.

I 2018

Qness becomes part of Verder Scientific and a cooperation partner of ATM.

12020

ATM and Qness are growing together: QATM is the new benchmark in materialography and analysis.

QATM - MATERIALOGRAPHY & HARDNESS TESTING

CUSTOMIZED SOLUTIONS - WITH COMPETENCE AND PASSION

Machines and equipment for the materialographic laboratory

Whatever you need for quality testing and material analysis, QATM has it all: As a manufacturer of high-quality machines for materialography and hardness testing, we offer the most comprehensive solutions for your needs. We not only supply a wide range of instruments but also accessories, consumables, complete laboratories and tailor-made special-purpose solutions.

We aim for highest quality

Our innovative cut-off machines, mounting presses, grinders, polishers/ electrolytic etchers, as well as hardness testers and analysis systems provide maximum reliability and flexibility. The R&D departments for hard- and software work in close cooperation with our customers to ensure continuous optimization of our products. QATM is certified according to EN ISO 9001:2015 to make sure our internal procedures for conception, development, purchasing, sales and service are efficient and reflect our high standards.

Customers all over the world appreciate QATM's extensive sales and service network as well as the direct communication with our experts. The comprehensive expertise and creativity of our qualified staff are the basis for the consistent high quality of our solutions.

QATM offers:

- I Modern production engineering and high vertical integration
 Optimum control of every single component of our machines
 guarantees reliable product quality "made in Germany" and "made in
 Austria".
- I Application consultation and end-user seminars with individual focus
 Our application experts determine parameters and equipment
 configurations best suited for your sample preparation process. Our
 team of lab experts and lecturers offers individual as well as advanced
 seminars.
- I In-house hardware and software development

QATM hosts the complete R&D process in-house. Tailor-made solutions to meet individual requirements are our strength.



MAMMELZEN / GERMANY

- I Materialography, consumables, manufacture of lab furniture
- I Development, manufacturing, assembly
- I Training center



GOLLING / AUSTRIA

- I Hardness testing, Analysis
- I Development and assembly
- I Training center

www.qatm.com

CUT-OFF MACHINES FOR ALL REQUIREMENTS

The size and geometry of a work piece may require sectioning into smaller pieces for examination. Successful sample preparation starts with correct cutting.

To avoid deformation of the sample it is necessary to extract it as gently as possible from the component to be examined. Cut-off machines, adapted to requirements such as geometry or size of the work piece, guarantee low-contact cutting. The permanent stream of coolant as well as the use of different cutting modes help to avoid thermal damages and to remove cutting debris.

PRECISION CUT-OFF MACHINES

BENCHTOP MODELS



Gcut **150** M

- I Max. cutting capacity: Ø 40 mm
- I Chop cut 120 mm manuel



Gcut **150** A

- I Max. cutting capacity: Ø 40 mm
- I Chop cut 120 mm manuel / automatic







Gcut **200** A

- I Max. cutting capacity: Ø 75 mm
- I Traverse cut: 210 mm. automatic
- I Chop cut: 80 mm. automatic
- I Cross feed (optional): 80 mm, manual / automatic
- I Extendable with rotation device for samples





- I Max. cutting capacity: Ø 55 / 90 mm (up to 25 mm length)
- I Chop cut: 155 mm, manual





























Gcut **350** A

- I Max. cutting capacity: Ø 135 mm
- I Traverse cut: 260 mm, automatic
- I Chop cut: 180 mm, automatic



BRILLANT 230

- I Max. cutting capacity: Ø 110 mm
- I Traverse cut: 250 mm. manual
- I Chop cut: 125 mm, manual
- I Cross feed (optional): 100 mm, manual

Gcut **250** A

- I Max. cutting capacity: Ø 95 mm
- I Traverse cut: 225 mm, automatic & manual
- I Chop cut: 170 mm, manual
- I Cross feed (optional): 120 mm, automatic







- I Cross feed (optional): 140 mm, automatic



FLOOR-STANDING MODELS



BRILLANT 255

- I Max. cutting capacity: Ø 150 mm
- I Traverse cut: 365 mm, manual
- I Chop cut: 170 mm, manual
- I Cross feed (optional): 150 mm, manual / automatic



Gcut **400** A

- I Max. cutting capacity: Ø 150 mm
- I Traverse cut: 345 mm. automatic
- I Chop cut: 200 mm. automatic
- I Cross feed (optional): 150 mm, manual / automatic



I Max. cutting capacity: Ø 190 mm

I Traverse cut: 420 mm. automatic

I Cross feed (optional): 200 mm, automatic

I Chop cut: 280 mm. automatic







EASY NUT

PRODUCT

SPECIFICATIONS Cutting wheel diameter - in millimeters Drive power - in kilowatt

AT A GLANCE

The easy nut fastening system guarantees an effortless exchange of the cut-off wheels. The floor-standing machines Qcut 500 A to Qcut 800 A use a power lock nut to ensure an easy fastening of the cut-off wheels.



AXES

Manual axis drive



Manual or automatic axis drive



Automatic axis drive



Without Z axis













Gcut **600** A

- I Max. cutting capacity: Ø 244 mm
- I Traverse cut: 550 mm, automatic
- I Chop cut: 360 mm, automatic
- I Cross feed (optional): 550 mm, automatic



Gcut 600 ⁶⁰

- I Max. cutting capacity: Ø 244 mm
- I Traverse cut: 550 mm, automatic
- I Chop cut: 360 mm, automatic
- I Cross feed: 550 mm, automatic
- I B and C axis: up to max. 360° (patented)



Gcut **800** A

Gcut **500** A

- I Max. cutting capacity: Ø 295 mm
- I Traverse cut: 700 mm, automatic
- I Chop cut: 450 mm, automatic
- I Cross feed (optional): 700 mm, automatic





ATTA

MINTAL

Qp 50

MTM

Opress 50

MOUNTING DEVICES

HOT MOUNTING PRESSES



Opress 50

- (6 different diameters)
- I Closure system: Slide closure















A sufficient selection of cylindric and rectangular moulds is offered to the customer. Intuitive software and good ergonomics are further defining properties of our products.

QATM offers robust hot mounting presses, which offer different pressure- and temperature modes for the generation of almost gapless

MOUNTING

mounted samples.

WITH FORMAT

QATM furthermore offers devices for cold mounting samples under UV irradiation. This enables the fast generation of transparent, mounted samples for standard applications. They offer long-lasting LED technology and simple control elements.

- I Modular setup
- I Max. number of pressing units: 2 or 4
- I Molds: Ø 25.2 50 mm

OPAL 410

- I Mold: Ø 25.2 40 mm (6 different diameters)
- I Closure system: Bajonet closure
- I Double mounting possible

OPAL 480

- Mold: Ø 50 mm / Ø 60 mm / Ø 70 mm rectangular 30 x 60 mm / 40 x 60 mm
- I Closure System: Slide closure
- I Double mounting possible

UV MOUNTING DEVICE



Mmount

- I UV mounting in the shortest possible time
- I Highly efficient, long-life LED technology
- I Up to 12 samples with a diameter of 40 mm
- I Connectable suction unit (optional)



AT A GLANCE

PRODUCT SPECIFICATIONS



Mould size or

max. sample area - in millimeters



Heating capacity - in watt



ECO FUNCTION

The machine is equipped with an eco function, which strongly reduces the machine's water consumption.



GRINDING AND POLISHING MACHINES

PRE-GRINDING MACHINES





Ggrind 100

- I Dry/wet belt grinder
- I Two grinding belts for different grain
- I Endless grinding belts: 100 x 920 mm
- I Easy exchange of grinding belts



Qgrind XL

- I Powerful planar grinding machine for high sample throughput
- I Reproducible results thanks to electronic force measuring system and automatic material removal measurement
- I Automatic diamond dresser and optional cleaning station

MANUAL GRINDING AND POLISHING MACHINES





Gpol 200 M

- I Working wheels: Ø 200 mm
- I Speed: 20 600 rpm, continuously adjustable
- I Single wheel unit







Gool 250 M1/M2

- I Working wheels: Ø 200/250 mm
- I Speed: 30 600 rpm, continuously adjustable
- I Single or twin wheel unit

OPTIMIZED SAMPLE PREPARATION

Grinding and Polishing are essential steps in sample preparation. The aim is a sample surface which is free of deformations and scratches - because this is the basic requirement for a correct evaluation under the microscope. Contrasting with an appropriate etchant is often required to make the structure visible.

MANUAL GRINDING AND POLISHING MACHINES



Gpol 300 M1/M2

- I Working wheels: Ø 250/300 mm
- I Speed: 30 600 rpm, continuously adjustable
- I Single or twin wheel unit
- I Visualization of the current grinding force
- I Timer function
- I Automatic water valve



Cdoser ^{MB}

- I Dosing attachment for standard suspension bottles
- I Adjustable dosing quantity
- I Freely positionable using a tripod
- I Screwable to polishing heads Qpol GO and ECO



Odoser 📾

- I Automatic dosing unit
- I Dosing interval adjustable
- I Reverse rinsing function
- I Optional single/automatic operation
- I Suspension containers refillable and removable

AT A GLANCE



PRODUCT SPECIFICATIONS

Working wheel diameter, max. sample diameter single pressure in brackets - in millimeters.



Drive power

- in kilowatt

GRINDING AND POLISHING MACHINES

AUTOMATIC GRINDING AND POLISHING MACHINES





(Grinding and polishing head)

- I Adjustable pressure (single pressure 5 45 N)
- I Adjustable timer for preparation time
- I Toolless sample holder clamping
- I Single pressure: 4x Ø 40 mm
- I Retrofittable on Qpol 250/300 M machines



Cipol 250 A1/A2 ⁶⁶

- I Working wheels: Ø 200/250 mm
- I Programmable memory for reproducible results
- I Single or twin wheel unit
- I Single/central pressure: 6 samples Ø 40 mm



Gpol 300 A1/A2 ****

- I Working wheels: Ø 250/300 mm
- I Programmable memory for reproducible results
- I Single or twin wheel unit
- I Single/central pressure: 6 samples Ø 50 mm





- I Automatic dosing unit
- I Dosing interval adjustable
- I Reverse rinsing function
- I Suspension containers refillable
- I Incl. accessories for installation in the Eco polishing head
- I Auto-dosing for final polishing suspension, expandable to 1 L capacity (only Qdoser Eco+)



SAPHIR 550 / RUBIN 520

- I Working wheels: Ø 200/300 mm
- I Single/central pressure: 6x ∅ 50 mm
- I Programmable memory for reproducible results
- Dosing system (optional): 6-fold
- I Single or twin wheel unit



Gpol XL

- I Working wheels: Ø 300/350 mm
- I Central pressure: 50 750 N
- I Programmable memory for reproducible results
- Integrated cleaning station (optional)
- I Integrated modular dosing system (optional)



Cpol Vibro

- I Polishing bowl: Ø 308 mm
- I Vibration frequency: 60 120 Hz
- I Pressure via weights for sensitive samples
- I Programmable memory for reproducible results
- I Customized sample holders



COMPACT GRINDING AND POLISHING ROBOTS









Gpol 250 🚥

- I Working wheels: Ø 250 mm
- I Central pressure: 20 350 N
- I Changer for 16 grinding and polishing media
- I Dosing system: 6-fold, incl. fine polishing suspension
- I Cleaning station and ultrasonic cleaner
- I Integrated settling tank

Apol 300 ⁶⁰

- I Working wheels: Ø 300 mm
- I Central pressure: 50 450 N, adjustable
- I Foil changer station
- I Dosing system: 6-fold, incl. fine polishing suspension
- I Storage for up to 10 sample holders
- I Individual configuration

ELECTROLYTIC POLISHER AND ETCHER



Getch 1000

- I Current & voltage diagram in real time
- I Automated temperature control of electrolytes
- I Connection for a second electrolytic tank (optional)
- I Memory for up to 200 programs (password-protected)



Getch 100 M

- I Portable unit for electrolytic polishing and etching
- I Independent of the mains supply
- I Low-weight, high-performance batteries
- I Replaceable tank for electrolytes
- I Integrated manual grinder (optional)
- I Aluminium housing with strong carrier grip and shoulder strap

AUTOMATIC GRINDING AND POLISHING MACHINES

With the semi-automatic grinding and polishing machines both single and central pressure can be applied. The central pressure allows grinding and polishing of embedded, unembedded and oversized specimens. In combination with a removal measurement, grinding can be done automatically to a defined sample height if required. With single pressure, up to six samples (depending on sample holder) of different sizes can be processed in one sample holder by pressing on individual plungers.

ELECTROLYTIC POLISHING AND ETCHING

In electrolytic polishing and etching, an electrochemical process is used to contrast phase boundaries under the light microscope. This process often saves mechanical grinding and polishing steps.



HARDNESS TESTERS

MICRO HARDNESS TESTERS



Qness 10/30/60 CHD MASTER+

- Test force range: 0.25 g 62.5 kg
- I Test methods: Vickers, Knoop, Brinell
- I Fully automatic, economical and up-to-date hardness testing
- I 6-position tool changer
- I XY slide
- I Camera for samples, automated testing of multiple samples



©ness 60 M [™]

- I Test force range: 0.25 g 62.5 kg
- I Test methods: Vickers, Knoop, Brinell
- I Semiautomatic hardness testing and microscopy
- I 8-position tool changer
- Manual XY movable cross table for simple hardness traverse measurements



©ness 60 A+[∞]

- I Test force range: 0.25 g 62.5 kg
- I Test methods: Vickers, Knoop, Brinell
- I Fully automated hardness testing and microscopic analysis
- I 8-position tool changer
- I Very precise XY-cross table
- I Unique 3D positioning features
- I Integrated sample camera for unique ease of use



☑ness 60 A+[®] PORTAL

- I Test force range: 0.1 kg 62.5 kg
- I Test methods: Vickers, Knoop, Brinell
- I 8-position tool changer
- I As a portal solution the Qness 60 EVO offers unique movements and new possibilities in micro/low load hardness testing
- I X 500 / Y 500 / Z 300 mm





ONLINE PRODUCT CONFIGURATOR

ROCKWELL HARDNESS TESTERS



Qness 150 CS

- I Test force range: 1 kg 250 kg
- I Test methods: Rockwell, HVT, HBT
- I Classic concept new defined
- A flexible solution for easy Rockwell hardness testing
- I 7" full-color touch display



Qness 150 CSA+

- I Test force range: 1 kg 250 kg
- I Test methods: Rockwell, HVT, HBT
- I Fully automatic, economical and up-to-date hardness testing
- I XY slide
- I Unique 3D control functions
- I With integrated sample image camera



Oness 150 R

- I Test force range: 1 kg 250 kg
- I Test methods: Rockwell, HVT, HBT
- I Extremely versatile
- I 10.1" full-color touch display
- I Integrated workspace lighting



Oness 150 RCS

- I HRA, HRC or HBT
- I Very fast Rockwell hardness testing
- I Cycle times down to 2 seconds

AUTOMATIC EXPORT FUNCTIONS















Many professional export features are included in the standard.

CALIBRATION MANAGER

The QATM Calibration Manager has an automated feature for mandatory verification of the hardness tester using suitable testing plates.

OCONNECT

Oconnect is the software interface of the Oness Opix Control2 software.

VERDER IOT PLATFORM



Networking of all devices in the Verder IoT Cloud environment.

- Virtual laboratory
- I Status of devices
- I Retrieval of measurement data

HARDNESS TESTERS

MACRO HARDNESS TESTERS



Qness 200 CS

- I Test force range: 0.5 187.5 kg
- I Test methods: Rockwell, Vickers, Knoop, Brinell
- I 5-position tool changer
- I Classic concept new defined
- I Economical hardness testing



Oness 200 CSA+

- I Test force range: 0.5 187.5 kg
- I Test methods: Rockwell, Vickers, Knoop, Brinell
- I 5-position tool changer
- I Fully automatic, economical and up-to-date hardness testing
- I XY slide
- I With integrated sample image camera



Qness 250/750/3000 C/CS™

- I Test force range: 0.3 3000 kg
- I Test methods: Rockwell, Vickers, Knoop, Brinell
- 8-position tool changer
- I Classic concept new defined
- I Ideal for small parts



Qness 250/750/3000 M/E[™]

- I Test force range: 0.3 3000 kg
- I Test methods: Rockwell, Vickers, Knoop, Brinell
- 8-position tool changer
- I Variant M
- Manual adjustable (z-axis) testing head
- Well suited for big parts
- | Variant E
- Motorized testing head positioning
- Suited for a wide range of part sizes and high preload foces



Qness 250/750/3000 A+™

- I Test force range: 0.3 3000 kg
- I Test methods: Rockwell, Vickers, Knoop, Brinell
- I 8-position tool changer
- I High precision XY slide
- I Fully automated testing of serial parts
- I Protective housing with light grid
- I Unique 3D control functions
- I Integrated sample image camera for unique operating comfort

SOFTWARE FOR HARDNESS TESTING AND ANALYSIS



Qpix TZ

- I Large 12" touchscreen user interface
- I Fully automated image analysis
- I Full screen mode




- I Clearly structured batch management
- I Effective report template feature
- I Comprehensive data management
- I Data import and export functions



CIPIX CONTROLE

- I Innovative 3D operation concept
- I Professional generation of fully automated testing routines
- I Comprehensive data management
- I Data import and export functions



INSPECT SOFTWARE MODULE

- I INSPECT phase analysis
- I INSPECT layer thickness measurement
- I INSPECT grain size measurement
- I INSPECT weld seam measurement

CUSTOMIZED SOLUTIONS



Iness 60 A+ Sample Disc

- I Grinding, polishing and hardness testing in one sample holder
- I Sample holder is compatible with the grinding and polishing machine Qpol XL



Qness 3000 A+ 1000 mm cross table

- I Automated serial testing on the 1000 mm cross table
- I Robust industrial design
- I Data connection to primary customer systems



Cradial 60 kg - 3000 kg

- I Fully automated Brinell/Rockwell hardness tester
- I Integrated test point preparation (milling device)

OPTICAL ANALYSIS



Qeye 800

- I Fast, high-resolution and efficient optical analysis and measurement of specimens
- I Innovative LED analysis area illumination
- I 8.5 megapixel color camera system
- I 20x optical zoom 35x combined zoom (optical and digital)



CONTROL Inspect Vision System

- I Fast, high resolution and efficient for optical analysis and measurement of samples for microscopic evaluation
- I Compatible with reflected light and/or stereo microscopes



@mobile

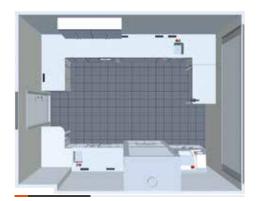
I Mobile image analysis of existing Brinell indentations





LABORATORY FURNITURE

SYSTEM LABORATORY FURNITURE



Laboratory planning

I The QATM 3D Lab software is used for generating blueprints of customer specific machine- and laboratory-layouts. They are visualized in a realistic, three-dimensional format.



Laboratory tables and desks

Configure you perfect working place with solutions from the extensive QATM laboratory furniture assortment.

Laboratory tables:

- I Very robust and durable construction
- I Passive vibration damping (optional)
 Desks:
- I Electric or manual height adjustment
- I Integrated cable management



Customized laboratory furniture

The laboratory furniture system combines QATM quality with a flexible modular system.

- I Base, corner and end cabinets
- I Wall units and shelves
- I Doors, liner bases, integrated media bars
- I Worktop surfaces
- I Installations e.g. recirculatory cooling unit, safety storage cabinet, inset sink or waste collectors



Shelves and cabinets

- I The open shelves as well as the two-door cabinets are equipped with adjustable shelf boards.

 The cabinets can also be ordered lockable.
- I Shelves and cabinets are available in heights of 900 mm, 1200 mm and 1950 mm.

MISCELLANEOUS LABORATORY FURNITURE



Fume Cupboard

I The system fume cupboard is designed for the use in a materalographic laboratory and follows the design rules of the laboratory furniture system. It fulfills the requirements of DIN EN 14175 and is suited for other applications as well.



Safety cabines for acids and bases

I Safety cabinets for the storage of acids, bases and other hazardous substances. With integrated system ventilation monitoring system. They are designed for laboratory use and comply with the regulations for the safe storage of flammable substances, acids and bases.

COMPLETELY FURNISHED LABORATORIES

QATM offers customized solutions for your needs. From single machines to fully equipped laboratory container everything is possible. All used parts are designed for easy and clean disposal.

The laboratory furniture system combines QATM quality with a flexible, modular system. Based on a standardized aluminium module, each cabinet element can be fitted with doors, drawer inserts and other installations. The benchtop can also be fitted to customer needs. The cabinet elements have screw connections. QATM offers an on-site assembly service.

THE FULL SCOPE

Here you can find our current consumables catalog: www.qatm.com/downloads/brochures



EXPERT GUIDE MATERIALOGRAPHY METALLOGRAPHY

- I Guide for materialographers and beginners
- I Tips & Tricks
- I Artefacts avoidance
- I From sampling to the finished cut



Qprep CONSUMABLES

EVERYTHING FOR CUTTING, MOUNTING, GRINDING, POLISHING, ETCHING, ANALYZING AND HARDNESS TESTING




I Corundum cut-off wheels



I CBN cut-off wheels



I Diamond cut-off wheels



I Diamant-pot wheels



I Anti-corrosion coolants



I Accessories and additives for anti-corrosion coolants



I Filter accessories for recirculatory cooling units



I Mounting accessories



I Hot mounting materials



I Cold mounting materials



I Infiltration unit



I Cold mounting molds



I Solution Boxes



Diamond grinding discsSiC grinding discs




I Diamond grinding foils



I Adhesive carrier



I Alumina grinding foils



I SiC grinding papers



I Grinding belts



I Diamond suspensions



I Diamond pastes
I Diamond spray



I Polishing cloths



I Desiccator cabinet



Etchants



I Miscellaneous laboratory accessories



I Accessories for microscopy



I Hardness test blocks and indenters



ATM Qness GmbH

Emil-Reinert-Str. 2 57636 Mammelzen Germany

Phone: +49 2681 9539 0 +49 2681 9539 27

PREMIUM QUALITY MADE IN GERMANY

ATM Qness GmbH

Reitbauernweg 26 5440 Golling Austria

Phone: +43 6244 34393

+43 6244 34393 30

info@qatm.com www.qatm.com



1

VERDER SCIENTIFIC

ENABLING PROGRESS. Under the roof of VERDER SCIENTIFIC we support thousands of customers worldwide in realizing the ambition we share.

As their technology partner behind the scenes, we deliver the solutions they need to make progress and to improve the everyday lives of countless people. Together, we make the world a healthier, safer and more sustainable place.

