



CUTTING | MOUNTING | GRINDING, POLISHING, ETCHING | ANALYSIS, HARDNESS TESTING

GENERAL CATALOGUE







SCIENCE FOR SOLIDS

HEAT TREATMENT ELEMENTAL ANALYSIS MATERIALOGRAPHY & HARDNESS TESTING MILLING & SIEVING PARTICLE CHARACTERIZATION As part of the VERDER Group, the business division VERDER SCIENTIFIC sets standards in the development, manufacture and sales of laboratory and analytical equipment. The instruments are used in the areas of quality control, research and development for sample preparation and analysis of solids.



Materialography & Hardness testing

Customized solutions – with competence and passion

Machines and equipment for the materialographic laboratory

Whatever you need for quality testing and material analysis, QATM has it all: As a manufacturer of high-quality machines for materialography and hardness testing, we offer the most comprehensive solutions for your needs. We not only supply a wide range of instruments but also accessories, consumables, complete laboratories and tailor-made special-purpose solutions.

We aim for highest quality

Our innovative cut-off machines, mounting presses, grinders, polishers/electrolytic etchers, as well as hardness testers and analysis systems provide maximum reliability and flexibility. The R&D departments for hard- and software work in close cooperation with our customers to ensure continuous optimization of our products. QATM is certified according to EN ISO 9001:2015 to make sure our internal procedures for conception, development, purchasing, sales and service are efficient and reflect our high standards.

Customers all over the world appreciate QATM's extensive sales and service network as well as the direct communication with our experts. The comprehensive expertise and creativity of our qualified staff are the basis for the consistent high quality of our solutions.

QATM offers:

- I MODERN PRODUCTION ENGINEERING AND HIGH VERTICAL INTEGRATION Optimum control of every single component of our machines guarantees reliable product quality "made in Germany" and "made in Austria".
- I APPLICATION CONSULTATION AND END-USER SEMINARS WITH INDIVIDUAL FOCUS Our application experts determine parameters and equipment configurations best suited for your sample preparation process.
- I IN-HOUSE HARDWARE AND SOFTWARE DEVELOPMENT QATM hosts the complete R&D process in-house. Tailor-made solutions to meet individual requirements are our strength.



I Materialography, consumables, manufacture of lab furniture

- I Development, manufacturing, assembly
- I Training center

ATM Qness CmbH Emil-Reinert-Str. 2 57636 Mammelzen Germany Phone: +49 2681 9539-0 info@qatm.com



- GOLLING / ÖSTERREICH I Hardness testing, Analysis
- I Development and assembly
- I Training center

ATM Qness CmbH Reitbauernweg 26 5440 Golling Austria Phone: +43 6244 34393 info@qatm.com

www.qatm.com

3



Expert knowledge about products and applications

Webinars

QATM offers live webinars and webinar recordings on interesting topics at regular intervals. To learn about new webinars, please subscribe to the QATM Newsletter.

Online product demo – profit from our new service!

Are you interested in QATM products from the materialography or hardness testing range? Then you can now have the machines of your choice demonstrated online by our experts at the comfort of your desk! You are also welcome to send us parts for testing or preparation and join us LIVE when our application engineers are processing these parts. This new online offer is made possible by the uncomplicated Microsoft Teams software which you can easily start on your computer.

Want to know more?

Then touch base with your local QATM contact or our customer service to make an appointment or clarify further questions.

Expert Guide - Materialography/Metallography

A comprehensive guide is hereby provided to all who deal with materialographic sample preparation. The systematic structure with extensively photographically documented examples is suitable for both beginners and experienced users who want to learn or look up a particular preparation technique. You will find numerous tips and tricks in this book, which can also prove useful for experienced practitioners. This is especially true when working on complex or not everyday test objects.



German version

Order No.: 95016622

English version Order No.: 95016686

4



Excellent sales and service network throughout the world



Our comprehensive network of distributors and agents provides expert advice on products and applications throughout the world as well as technical service. For detailed information please refer to our website www.qatm.com

5



CONTENT

6



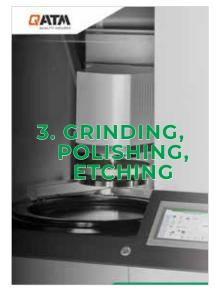
1. Cutting

- I Benchtop
- cut-off machines
- I Floor-standing
- cut-off machines I Clamping tools



2. Mounting

I Hot mounting pressesI UV mounting device



3. Grinding, Polishing, Etching

- I Pre-grindersI Manual grinding & polishing machines
- Automatic grinding & polishing machines
- I Fully automatic systems
- I Accessories for grinders & polishers
- I Electrolytic polishers & etchers



4. Hardness testingI Hardness testers



- 5. System Lab /
- Various
- I System Lab
- I Complementing devices



1. CUTTING

21 V 60



CONTENT CUTTING

BENCHTOP CUT-OFF MACHINES		PAGE
Qcut 150 M	Precision cut-off machine	1.5
Qcut 150 A (Brillant 210 A)	Precision cut-off machine	1.13
Brillant 220	Precision cut-off machine	1.21
Qcut 250 M (Brillant 200)	Cut-off machine	1.26
Brillant 230	Cut-off machine	1.29
Qcut 250 A (Brillant 240)	Cut-off machine	1.33
Qcut 350 A (Brillant 250)	Cut-off machine	1.37

FLOOR-STANDING CUT-OFF MACHINES		
Brillant 255	Cut-off machine	1.41
Qcut 400 A (Brillant 265)	Cut-off machine	1.45
Qcut 500 A (Brillant 275)	Cut-off machine	1.49
Qcut 600 A (Brillant 285)	Industrial cut-off machine	1.53
Qcut 600 BOT	Cutting robot	1.57
Qcut 800 A (Brillant 2000)	Industrial cut-off machine	1.61

CLAMPING TOOLS	
Easy-clamping plates	1.65
Easy-clamping modules	1.67
Fast lock vice	1.73
Cross vice, Expansion clamping device	1.77
Angle vice	1.78
Clamping systems	1.79
Universal vice	1.82



Qcut 150 M



Qcut 150 A



Brillant 220



Qcut 250 M



Brillant 230



Qcut 250 A



Qcut 350 A



Brillant 255



Qcut 400 A



Qcut 500 A



Qcut 600 A



Qcut 600 BOT



Qcut 800 A



CROSS VICE, EXPANSION CLAMPING DEVICE



EASY-CLAMPING PLATES



ANGLE VICE



EASY-CLAMPING MODULES



CLAMPING SYSTEMS



FAST LOCK VICE



UNIVERSAL VICE



CUTTING - EXPLANATIONS ARTICLE - FUNCTION - EQUIPMENT

EQUIPMENT

The complete device consists of a basic module and its equipment. When compiling a complete unit, the selection of the respective equipment is required.

A device thus consists of several article numbers. The numbering in the

,Specifications' correspond to the equipment.

OPTION

Options if desired, have to be selected in ordering equipment. They can not be easily retrofitted.

ACCESSORIES

Accessories can be selected independently of the ordering equipment.



EASY-NUT

Due to the Easy-nut the cut-off wheel can be changed quickly and easily. For the big cut-off machines Qcut 500 A to 800 A the nut can be tensioned with less effort. A facilitation, which can also be retrofitted.



PREREQUISITES

For certain specified functions, automatic axes must be present.



NO DRIPPING SLIDING DOOR

No dripping of coolant during set-up of machine.



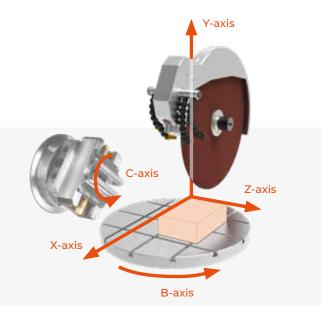
WEAR RING

The wear ring protects the arbour and can be replaced if necessary.



E-LAB

An e-Lab-ready device can be connected to a PC with a network. Preparation procedures are thus reproducible and interchangeable.



MADE IN GERMANY

All components used by us, as well as the construction design correspond to the normal device requirements for industry in Germany and EC Safety Regulations. The units are finished in service friendly modular construction. Technical changes reserved.

MANUAL PRECISION CUT-OFF MACHINE **QCUT 150 M**



The Qcut 150 M is a manual precision cut-off machine with manual cross feed and cutting discs up to a size of 203 mm / 8 ".

Both the cutting force and the speed of the cutting disc are infinitely adjustable. With different operating modes and cooling systems, a very wide range of applications and materials can be covered. The user-friendly fastening system for the clamp arm, specimen holder and table top is designed in such a way that they can be changed toolfree.


A wide range of different clamping devices enables versatile use.



FUNCTIONAL DESIGN

and ergonomically positioned functions. The cutting chamber, which is equipped with LED lighting, is covered with a transparent protective hood with a soft-close function.

The powder-coated stainless steel housing is the stable basis of the compact precision cut-off machine. The robust machine design integrates many clearly



VARIABLE CUTTING FORCE

The cutting force can be set manually depending on the sample geometry and sample material, which ensures precise and deformation-free cutting of particularly sensitive materials and samples.





WIDE RANGE OF ACCESSORIES

With the help of a suitable clamping device from the extensive range of accessories, embedded or nonembedded samples up to a size of Ø 40 mm can be clamped in the cut-off machine comfortable. Larger samples such as PCBs and plate material can be quickly and manually cut with the table top that can be mounted toolfree.

ADJUSTABLE PARAMETERS FOR VERSATILE APPLICATION

The rotations speed of the precision cutting wheel is infinitely variable adjustable in the range of 150 - 3000 rpm using the rotary knob. Therefore diamond cutting wheels, diamond cup wheels and corundum cutting wheels can be used for a wide variety of applications. The cutting process is started and ended with the QATM start-stop button.

MANUAL Z-AXIS

The Qcut 150 M is equipped with a manual Z-axis. For parallel cuts or defined grinding with a diamond cup wheel, the specimen can be fed up to 25 mm across.



BASIC MODULE

Qcut 150 M

- I Solid stainless steel housing, powder coated I Manual Y-axis
- I Swivel arm with variable load
- | Manual Z-axis with scale
- Variable speed
- I Table attachment (accessory)
- I Dressing device (option)
- I Rotation device (option)
- I LED illumination of cutting chamber
- I Soft-closing hood
- I Connection to external exhausting system on request

3 different operation modes

(depending on equipment)

- Feed-controlled cutting
- I Cutting on table attachment
- I Cutting with lever

200-240V 50/60Hz (1Ph/N/PE)

Order No.: M1870022

100-120V 50/60Hz (1Ph/N/PE)

Order No.: M1870023



EQUIPMENT

COOLING SYSTEMS (no voltage selection required) Equipment 1

Cut-off wheel immersion cooling (integrated)



- I Equipment to seal and fill cutting chamber with coolant
- I Incl. drain hose and shut-off valve for easy
- emptying
- Sample collector

Order No.: A1870022



Recirculation cooling system 15 L incl. filter

- I External two-chamber PVC tank I Portable, incl. filter insert and lid
- I Rinsing hose

Equipment 2

Flow rate (pump) Filling capacity WxHxD

12 ltr./min. 15 liters 330 x 398 x 449 mm

Order No.: A1870023

Equipment 3

Recirculation cooling system 45 L



- I PVC tank with removable separating slide
- I Inlet sieve with filter bag and overflow
- I Mobile, without folding wheels
- I Rinsing hose included

Flow rate (pump)	15 ltr./min.
Filling capacity	45 liters
WxHxD	366 x 550 x 600 mm

Order No.: A1870024

Equipment 5

Fresh water cooling system

- Automatic water valve
- I Waterflow manually adjustable
- I Rinsing hose included

Order No.: A1870026

Equipment 4 Recirculation cooling system 45 L Systemlab





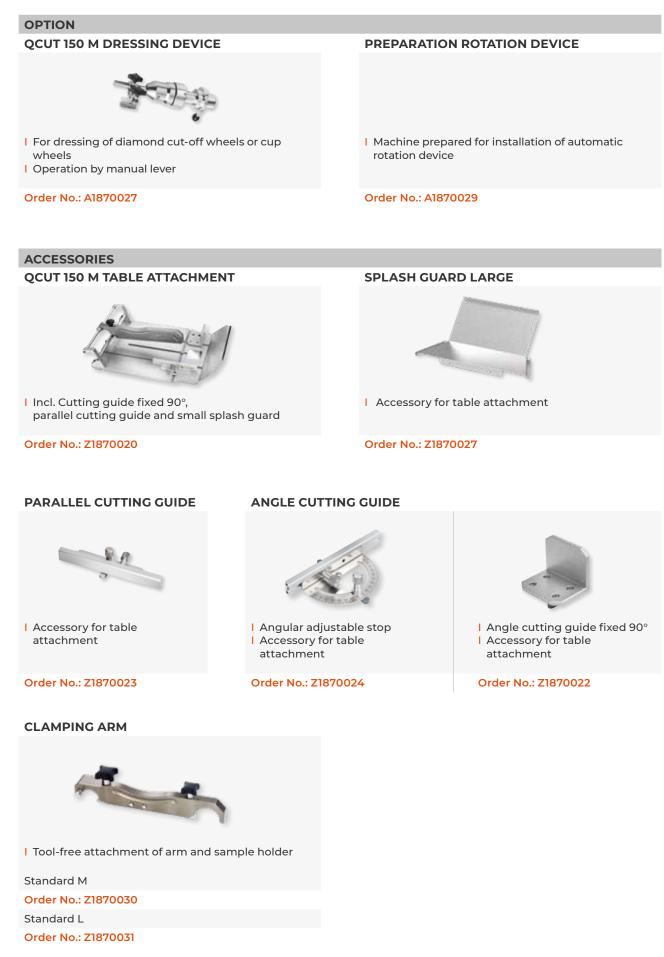
- I PVC tank with removable separating slide
- I Inlet sieve with filter bag and overflow
- I Mobile, with insertion mechanism for System Lab cabinets
- I Rinsing hose included

Flow rate (pump)	15 ltr./min.
Filling capacity	45 liters
WxHxD	366 x 540(640) x 610 mm
Order No.: A1870025	



qatm.com







ACCESSORIES

SAMPLE HOLDER STANDARD

- I For round or irregular shaped samples
- I 3-point clamping
- I Up to 6 fixing screws

Standard M (open)



Order No.: Z1870034

Standard M (closed)

I For clamping arm M I Diameter Ø 30 mm

For clamping arm M

I Diameter Ø 30 mm,

depth 15 mm

Standard L (open)



I For clamping arm L I Diameter Ø 40 mm

Order No.: Z1870035

Standard L (closed)

Order No.: Z1870037



I For clamping arm LI Diameter Ø 40 mm, depth 15 mm

Order No.: Z1870036

SAMPLE HOLDER FLEX

- I To insert in grinding and polishing machines
- For round or irregular shaped samples
- I 3-point clamping
- I Up to 6 fixing screws

FLEX M (closed)



 For clamping arm M
 Diameter Ø 30 mm, depth 21 mm

Order No.: Z1870038

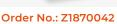
SAMPLE HOLDER PARALLEL CLAMPING VICE

- I Parallel clamping jaws
- I Clamping range variable, dependent on screws

Sample holder parallel clamping vice M (open)



I For clamping arm M I Diameter Ø 30 mm



Sample holder parallel clamping vice M (closed)



For clamping arm M
Diameter Ø 30 mm, depth 27 mm





 For clamping arm L
 Diameter Ø 40 mm, depth 21 mm

Order No.: Z1870039

Sample holder parallel clamping vice L (open)



I For clamping arm L I Diameter Ø 40 mm



Sample holder parallel clamping vice L (closed)



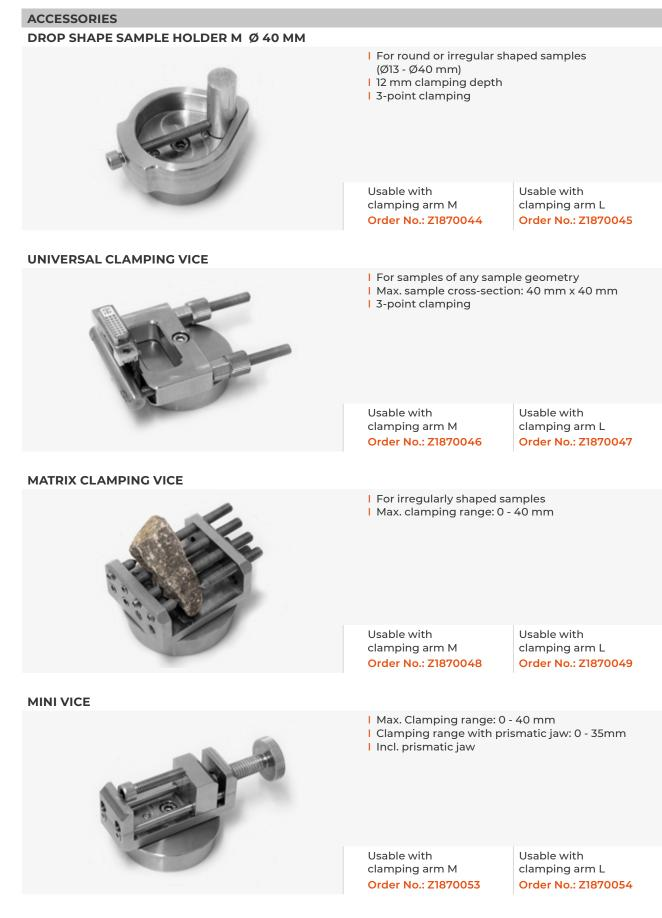
I For clamping arm LI Diameter Ø 40 mm, depth 27 mm

Order No.: Z1870041

qatm.com

Order No.: Z1870040







ACCESSORIES

DOUBLE PARALLEL VICE



ADAPTOR WITH BALL JOINT



I Swivel device for alignment

- the sample to the cutting disc I Can be combined with all clamping devices
- Swivel range +/- 18°

Usable with clamping arm M Order No.: Z1870057 Usable with clamping arm L Order No.: Z1870058







ACCESSORIES EXTRA FLANGES



I Counteracts offset of the cut-off wheel during cutting

Flange Set Ø 59 mm Order No.: Z1870050

Flange Set Ø 99 mm

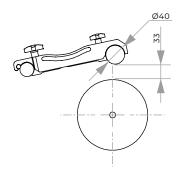
Order No.: Z1870051

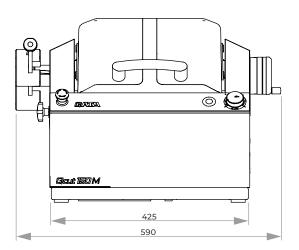
Flange Set Ø 139 mm Order No.: Z1870052

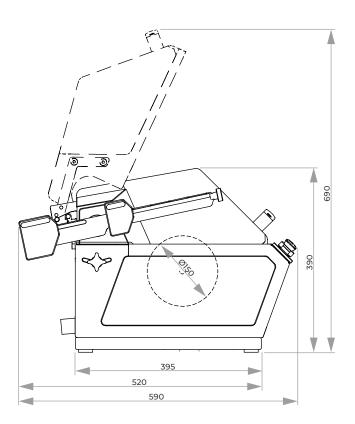
ACCESSORIES BASIC SET QCUT 150 M Order No.: Z1870029

TECHNISCHE DATEN	
Cut-off wheel	Ø 75 - 203 mm/8"
Variable speed	150 - 3000 rpm
Max. cutting capacity	Ø 40 mm
Arbour size	Ø 12.7 mm
Variable adjustable cutting force:	0 - 10 N
Manual vertical movement Y-axis	120 mm
Z-axis (paralell cut) manual	25 mm
Precision Z-axis*	0.01 mm
Motor power	0.37 kW (S1)
Connection power	0.75 kVA
W x H x D	591 x 391 x 590 mm
Weight	45 kg (dep. on equipment)

* the results may differ dependent on material, cut-off wheel or clamping







AUTOMATIC PRECISION CUT-OFF MACHINE **QCUT 150 A**



The Qcut 150 A is a compact automatic precision cut-off machine with manual cross feed. With its different operation modes and cooling systems it covers a wide range of applications and materials. The user-friendly system of clamping arm, sample holder and table attachment is designed to change it tool-free. The proven QATM-software on the 4.3" touchscreen contains a consumable and program

database which allows also to create individually set user profiles.



TABLE ATTACHMENT

With the tool-free mountable table attachment PCBs, plate material or large samples can be quickly sectioned manually.

ZONE-CUTTING

The feed rate or cutting force can be adjusted individually to different areas of the samples. It reduces deformation and warming of the material thus shortens the preparation process.

FORCE-CONTROLLED CUTTING

The cutting force gets precisely controlled by an integrated force-sensor. It keeps the cutting force constant by adjusting the feed rate automatically throughout the cutting process.











GRINDING MODE

In grinding mode, samples can be grinded down with a cup wheel manually or semi-automatically (Target preparation).

CROSS FEED

With a precision of 5 μ m the manual Z-axis can be monitored via display for parallel cuts or defined grinding of samples.



BASIC MODULE

Qcut 150 A

E

- | Automatic Y-axis
- l Manual Z-axis
- I Automatic travel measurement (Y-/Z-axis)
- I Variable speed
- I Table attachment (accessory)
- I Dressing device (option)

Up to 5 different operation modes (depending on equipment)

- I Feed-controlled cutting
- I Force-controlled cutting (option)
- I Cutting on table attachment
- I Cutting with lever
- I Grinding mode (defined material removal with grinding cup)
- I 4.3" Touch-Screen with intuitive QATM user software
- I Zone-cutting feature
- I LED illumination of cutting chamber
- I Solid stainless steel housing, powder coated.
- I Soft-closing hood
- I Connection to external exhausting system on
- request 200 customized cutting programs storable
- I Consumables data base
- I Individual setting of user access rights
- I Setting of care and maintenance tasks incl. automatic reminder
- I USB plug for data exchange and software updates
- Ethernet plug for online-diagnostics and user support

200-240V 50/60Hz (1Ph/N/PE)

Order No.: M1870020

100-120V 50/60Hz (1Ph/N/PE)

Order No.: M1870021



EQUIPMENT

COOLING SYSTEMS (no voltage selection required) Equipment 1

Cut-off wheel immersion cooling (integrated)



- I Equipment to seal and fill cutting chamber with coolant
- I Incl. drain hose and shut-off valve for easy
- emptying
- Sample collector

Order No.: A1870022



Recirculation cooling system 15 L incl. filter

- I External two-chamber PVC tank I Portable, incl. filter insert and lid
- I Rinsing hose

Equipment 2

Flow rate (pump) Filling capacity WxHxD

12 ltr./min. 15 liters 330 x 398 x 449 mm

Order No.: A1870023

Equipment 3

Recirculation cooling system 45 L



- I PVC tank with removable separating slide
- I Inlet sieve with filter bag and overflow
- I Mobile, without folding wheels
- I Rinsing hose included

Flow rate (pump) Filling capacity 15 ltr./min. 45 liters 366 x 550 x 600 mm

Order No.: A1870024

Equipment 5

WxHxD

Fresh water cooling system

- Automatic water valve
- I Waterflow manually adjustable
- I Rinsing hose included

Order No.: A1870026

Equipment 4 Recirculation cooling system 45 L Systemlab

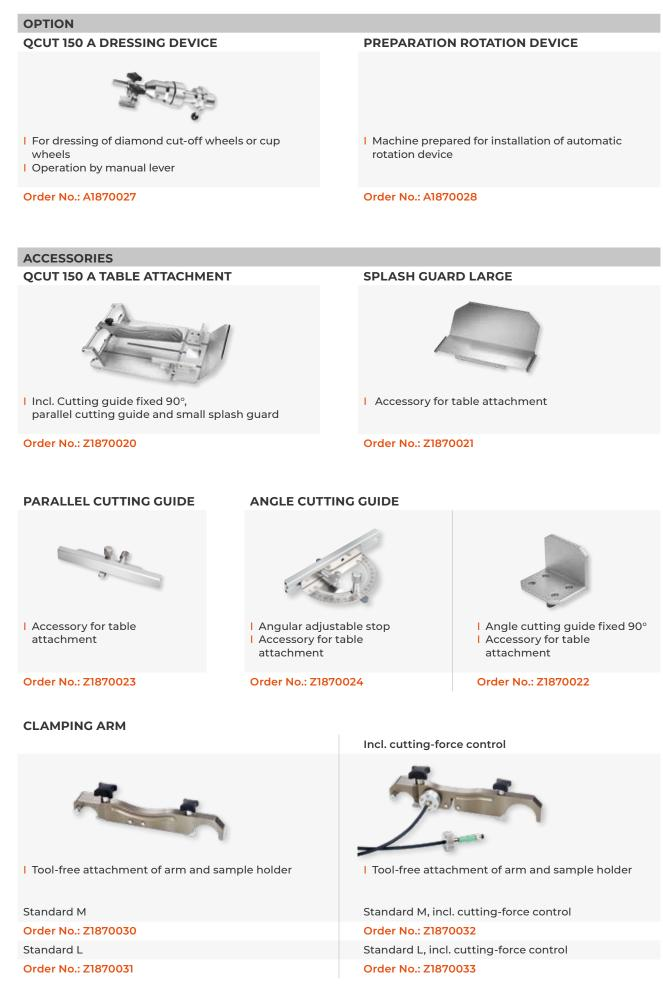




- I PVC tank with removable separating slide
- I Inlet sieve with filter bag and overflow
- I Mobile, with insertion mechanism for System Lab cabinets
- I Rinsing hose included

Flow rate (pump)	15 ltr./min.
Filling capacity	45 liters
WxHxD	366 x 540(640) x 610 mm
Order No.: A1870025	







ACCESSORIES

SAMPLE HOLDER STANDARD

- I For round or irregular shaped samples
- 3-point clamping
- I Up to 6 fixing screws

Standard M (open)



Order No.: Z1870034

Standard M (closed)

I For clamping arm M I Diameter Ø 30 mm

I For clamping arm M

I Diameter Ø 30 mm,

depth 15 mm

Standard L (open)



I For clamping arm L I Diameter Ø 40 mm

Order No.: Z1870035

Standard L (closed)

Order No.: Z1870037



I For clamping arm L I Diameter Ø 40 mm, depth 15 mm

Order No.: Z1870036

SAMPLE HOLDER FLEX

- I To insert in grinding and polishing machines
- I For round or irregular shaped samples
- 3-point clamping
- I Up to 6 fixing screws

FLEX M (closed)



I For clamping arm M I Diameter Ø 30 mm, depth 21 mm

Order No.: Z1870038


SAMPLE HOLDER PARALLEL CLAMPING VICE

- I Parallel clamping jaws
- I Clamping range variable, dependent on screws

Sample holder parallel clamping vice M (open)



I For clamping arm M I Diameter Ø 30 mm



Sample holder parallel clamping vice M (closed)



I For clamping arm M I Diameter Ø 30 mm, depth 27 mm





I For clamping arm L I Diameter Ø 40 mm, depth 21 mm

Order No.: Z1870039

Sample holder parallel clamping vice L (open)



I For clamping arm L I Diameter Ø 40 mm



Order No.: Z1870043

Sample holder parallel clamping vice L (closed)



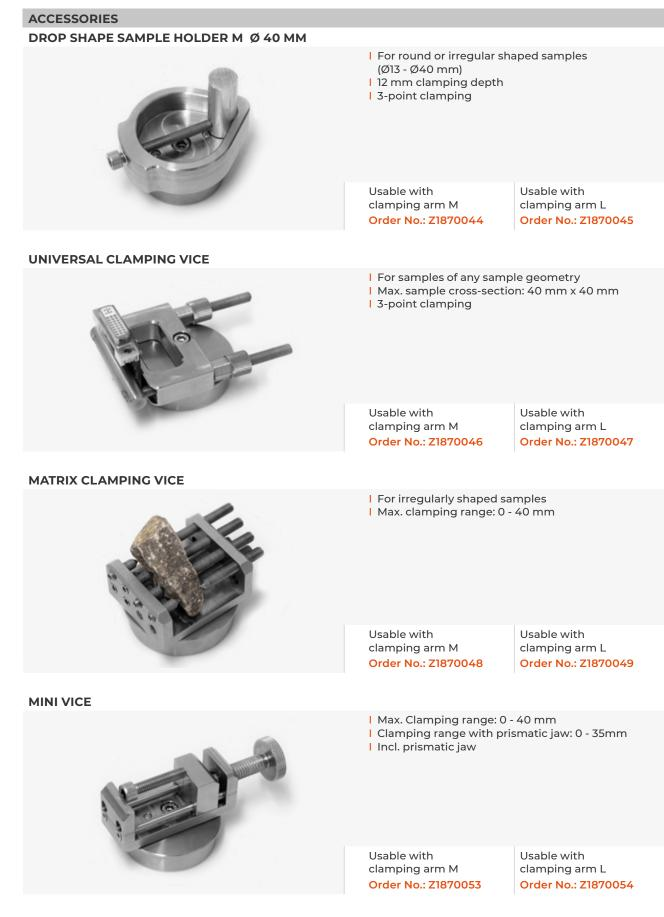
I For clamping arm L I Diameter Ø 40 mm, depth 27 mm

Order No.: Z1870041

qatm.com

Order No.: Z1870040







ACCESSORIES

DOUBLE PARALLEL VICE



ADAPTOR WITH BALL JOINT



I Swivel device for alignment the sample to the cutting disc

- I Can be combined with all clamping devices
- I Swivel range +/- 18°

Usable with clamping arm M Order No.: Z1870057

Usable with clamping arm L Order No.: Z1870058







ACCESSORIES EXTRA FLANGES

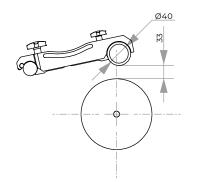


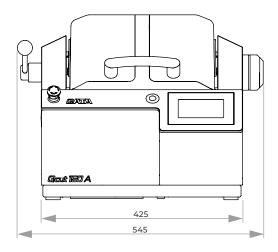
I Counteracts offset of the cut-off wheel during cutting

Flange Set Ø 59 mm Order No.: Z1870050

Flange Set Ø 99 mm Order No.: Z1870051

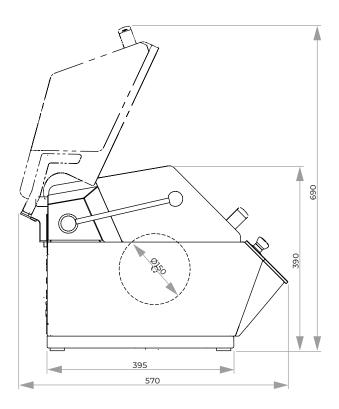
Flange Set Ø 139 mm Order No.: Z1870052





ACCESSORIES BASIC SET QCUT 150 A Order No.: Z1870025

SPECIFICATIONS		
Cut-off wheel		Ø 75-203 mm/8"
Max. sample size		Ø 40 mm
Arbour size		Ø 12.7 mm
Variable speed		150-3000 rpm
Y-axis (vertical) manual/automatic		120 mm
Feed Y-axis		0.01-20 mm/s
Precision Y-axis		0.1 mm
Z-axis manual (cross feed)		25 mm
Precision Z-axis		0.005 mm
Motor cut-off wheel		0.37 kW, S1-mode
Connected load		0.75 kVA
Power supply	1 2	230 V/50 Hz (1Ph/N/PE) 110 V/60 Hz (1Ph/N/PE)
WxHxD		545 x 391 x 566 mm
Weight		45 kg (dep. on equipment)



PRECISION CUT-OFF MACHINE BRILLANT 220



CONTROL

All axes can be controlled with a joystick. The built-in electronic control with its simple and clearly defined touch screen display enables easy programming, storage and loading.

During the automatic cutting process all parameters such as feed speed, cutting force etc. can be monitored and modified.



The Brillant 220 is a compact, user-friendly precision wet abrasive cut-off machine. It can be fitted with up to three automatic axes (X, Y, Z) and several cutting modes for maximum flexibility and ideal use of space.

With its modular construction and different options and clamping tools the Brillant 220 can be easily equipped for specific applications.







CONSTRUCTION

Openings on both sides of the solid aluminium construction allow sectioning of long or continuous parts up to \emptyset 70 mm.

The cutting chamber which is illuminated by enegysaving LED is easily accessable through a sliding front door and the side door with safety interlock. The cutting wheel is water cooled by versatile jointed hoses on both sides.

AXES

The Brillant 220 is standardly equipped with automatic vertical cut-off (Y-axis, 80 mm) and definable regulated travel for large cutting wheels.

The horizontal movement (X-axis, 210 mm) is available in automatic or manual mode. In combination with optional cross-feed (Z-axis, 80 mm) it allows maximum flexibility for precise, soft touch cutting.



CUTTING MODES

Step and diagonal cut optimize the operating angle for gently cutting. The step cut divides the sample in layers and is especially suited for large parts and bulky materials. The diagonal cut is recommended for asymmetrical specimens; this is done by combining vertical and horizontal cut modes.

PRECISION CROSS FEED

The automatic cross feed with serial cutting function produces precise parallel cuts of 1 μ m (0.001 mm) in equal or varied sizes. The preselected cut-off wheel thickness is automatically included in the process. The integrated Z-axis can also be used as a precision cross feed for pot wheels (thin cuts).

FEED CONTROL

The feed adjusts automatically to different thickness and hardness of materials. The feed speed is variable.

PULSED CUTTING

In pulsed cutting mode the feed speed is interrupted and continued in opposite direction periodically. This helps the wheel stay sharp and allows coolant to flush the point of contact, clearing debris and keeping the material cool. The characteristic, pulsed cutting in definable intervals can be switched on to every cutting mode.

LASER

With line laser you can display the scheduled cut on the sample. This helps to define the exact cutting position.






CLAMPING TOOLS

The Brillant 220 is equipped with the innovative QATM-easy-clamping system.

This makes changing and adjusting of clamping tools very easy and supersedes fixing by T-slots. All clamping tools, e.g. Fast Lock Vice 50, 60, 80, X-Clamp, Vacuum Vice and Rotavice can be fitted with the Easy-clamping system.



SHARPENING DEVICE

Diamond cutting wheels and pot wheels can be dressed easily with the sharpening device. It is manually operated by a lever from outside and during the operation sequence.



1.22

qatm.com





BASIC MODULE

Brillant 220

- automatic Y-axis
 openings on the left and right for continuous long parts
- sliding door
- I table made of stainless steel
- l electronic control with clear LCD
- l electronic travel measuring
- cutting force dependent feed-control
- automatic pulsed cutting
- step cut, diagonal cut
- l program storage
- I direct positioning via joystick (all automatic axes)
- I current safety standard with door interlock (safety protection)
- I optimal cutting chamber with LED illumination
- I solid aluminium construction, powder coated
- e-Lab-ready

Order No.: M1890000



Serial cuts with Z-axis

EQUIPMENT

POWER SUPPLY Equipment 1 230 V/50 Hz (1Ph/N/PE) Order No.: A1890000

ARBOUR SIZE Equipment 1

Fixed shaft fittingArbour sizeØ 12.7 mm

Order No.: A1890002

TABLE DRIVE

Equipment 1	
X-axis manual (har	ndle)
Travel X-axis	210 mm
Precision	0.1 mm
Order No.: A1890004	

Equipment 2

110 V/60 Hz (1Ph/N/PE) Order No.: A1890001

Equipment 2 Quick-change system

on request

Equipment 2

X-Axis automatic	
Travel X-axis	210 mm
Precision	0.1 mm
Order No.: A1890005	

CROSS FEED Z-AXIS

Order No.: A1890008

Equipment 1 without Z-axis Equipment 2Z-axis manual (handle)Travel Z-axis80 mmPrecision0.1 mmOrder No.: A1890009

Equipment 3

Z-axis automatic	
Travel Z-axis	80 mm
Precision	0.001 mm
Order No.: A1890010	

qatm.com





OPTION

ROTATION TOOL

- I tool with vertical rotary feed, parallel to wheel I angle input via software control
 - angle input via software c

on request

LASER ALIGNMENT AID

I laser line to visualize the cutting lineI laser class 1

Order No.: A1890011



15 ltr.

8 ltr./min, 24 V

~ 350 mm

400 x 220 x 300 mm

ACCESSORIES RECIRCULATION COOLING SYSTEM

Tank

Pump

WxHxD

Height incl. pump

Order No.: A1800160

I no voltage selection required



- I controlled by cut-off machine
- I mobile with insertion mechanism for System Lab cabinets
- 2-chamber-pvc-
- compartment 45 ltr. I inlet sieve and filter bag

Tank	45 ltr.
Pump	8 ltr./min, 24 V
WxHxD	366 x 540(640) x 610 mm

Order No.: A5800494

CENTRIFUGAL SEPARATOR



to remove coolant mist
increases quality of illumination
exhauster power 180 or 215 m³/h, depends on power supply

SAMPLE COLLECTOR

I stainless steel, incl. fixing screws

Order No.: Z1800002

SHARPENING DEVICE




I for dressing diamond and pot wheel

Order No.: A1890012

1.24

400 V/50 Hz (3Ph/PE) Order No.: Z1820009 480 V/60 Hz (3Ph/PE) Order No.: Z1820012 220 V/60 Hz (3Ph/PE) Order No.: Z1820011





ACCESSORIES

BASIC SET BRILLANT 220 Order No.: Z1890003

SPECIFICATIONS

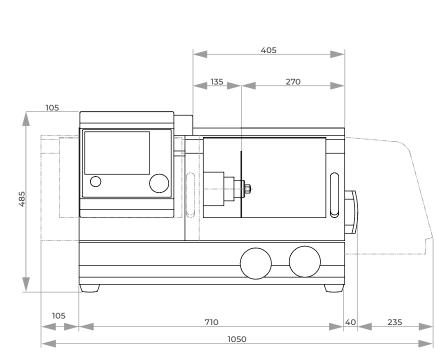
Max. cutting capacity	Ø 75 mm (depends on cut-off wheel)
Cut-off wheel	75 – 203 mm/8"
Arbour size	Ø 12.7 mm

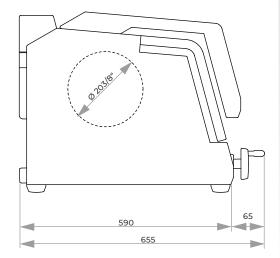
VERTICAL / HORIZONTAL MOVEMENT (X-/Y-AXIS)

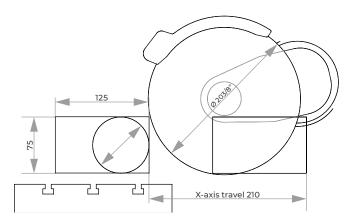
Table WxD	300 x 210 mm (8 mm T-slot)
Feed	0.005 – 3 mm/sec
Precision	0.1 mm
Vertical movement (Y-axis)	80 mm
Horizontal movement (X-axis)	210 mm



Table WxD		280 x 210 mm (8 mm T-slot)
Feed		80 mm
Precision		0.001 mm (1 µm)
Variable speed		300 – 5000 rpm in steps of 100 rpm
Motor cut-off wheel		0.75 kW, S1-mode
Connected load		2.3 kVA
Power supply	1 2	230 V/50 Hz (1Ph/N/PE) 110 V/60 Hz (1Ph/N/PE)
WxHxD		710 x 570 x 485 mm
Cutting chamber WxD		405 x 500 mm
Weight		~ 82 kg









CUT-OFF MACHINE QCUT 250 M



SAFETY

The integrated standstill monitoring allows opening only when the cutting wheel is not rotating.



The Qcut 250 M is an especially user-friendly wet abrasive cut-off machine with manual cut-off. Opening the machine folds away the hood to the inside so that the whole cutting chamber is easily accessible. The round window opens a wide field of view during the cutting process. The cutting wheel cooling is integrated directly into the wheel guarding cover. The large, stainless table is equipped with replaceable wearing plates. Transverse grooves allow optimized alignment of clamping vices (e. g. clamping vice 80).





FINE DYNAMIC CUT-OFF

The manual cutting movement of the Y-axis is executed precisely and jerk-free via lever. Length and angle of the lever are adjustable. Further, the cutting depth can easily be adjusted by using a limiter.





ILLUMINATION

Through the large rounded window, the cutting chamber is comfortably visible. For direct lighting, the Qcut 250 M can be equipped with a flexible LED light.





BASIC MODULE

Qcut 250 M

- I manual vertical movement
- I simple operationI opening on left- and righthand side for continuous
- long materials large table with replaceable wearing plates
- I large hood for optimal accessibility
- I latest safety standard with door interlocking system
- I solid aluminium design, powder coated
- l optional LED lamp
- Easy-nut

Order No.: M1880000

EQUIPMENT						
POWER SUPPLY						
Equipment 1		Equipment 2			Equipment 3	
400 V/50 Hz (3Ph/N/PE)		480 V/60 Hz (3Ph/PE)			220 V/60 Hz (3Ph/PE)	
Order No.: A1880000		Order No.: A1880001			Order No.: A1880002	
		1			1	
ACCESSORIES						
	RECIRC	JLATION CO	OLING SYSTEM			
	cc 4. I in fil I m in fil r fo	 2-chamber-pvc- compartment 45 ltr. inlet sieve and filter bag mobile, with insertion mechanism for System Lab cabinets 			 I incl. connection set I controlled by cut-off machine I mobile 	
	WxHxD		5 x 540 (640) x mm	W	kHxD	366 x 550 x 600 mm
	400 V/50 Hz (3Ph/PE)		40	400 V/50 Hz (3Ph/PE)		
	Order No.: A5800484		Or	Order No.: A5800487		
	480 V/60 Hz (3Ph/PE)		48	480 V/60 Hz (3Ph/PE)		
Order No.: A5800485 220 V/60 Hz (3Ph/PE) Order No.: A5800486		Or	Order No.: A5800488			
		Hz (3Ph/PE)	(3Ph/PE)		220 V/60 Hz (3Ph/PE)	
		Or	Order No.: A5800489			



ACCESSORIES CENTRIFUGAL SEPARATOR

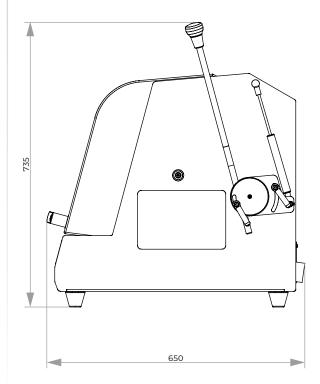


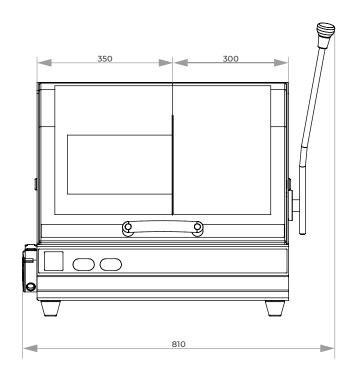
- I to remove coolant mist increases quality of
- illumination exhauster power 180 or 215 m³/h (depends on power supply)

400 V/50 Hz (3Ph/PE) Order No.: Z1820009 480 V/60 Hz (3Ph/PE) Order No.: Z1820012 220 V/60 Hz (3Ph/PE) Order No.: Z1820011

BASIC SET QCUT 250 M Order No.: Z1880000

SPECIFICATIONS		
Cutting capacity		Ø 90mm - 25mm long parts Ø 55mm for continuous long parts
Cut-off wheel		Ø 254 mm/10"
Arbour size		Ø 32 mm
Vertical movement		~ 155 mm (depends on cut-off wheel)
Table WxD		350 x 288 mm
T-slot		12 mm
Speed		50 Hz / 2850 rpm 60 Hz / 3420 rpm
Motor cut-off wheel		3 kW, S6-mode
Connected load		4.5 kVA
Power supply	1 2 3	400 V/50 Hz (3Ph/N/PE) 480 V/60 Hz (3Ph/PE) 480 V/60 Hz (3Ph/PE)
WxHxD		~ 810 x 735 x 650 mm
Weight		~ 75 kg









The Brillant 230 is a wet abrasive cut-off machine with fine dynamic, manual wheel movement into samples up to \emptyset 110 mm.

-0.0

b c

The spacious cutting chamber allows various clamping variations. The solid aluminium design comes with openings on the right and left hand side for cutting continuous long parts.



FINE DYNAMIC CUT-OFF

With the manual cutting movement, the cutting force is regulated through a set of gears. The cut is thereby jerk-free and more precise.

MANUAL HORIZONTAL MOVEMENT

The manual horizontal movement allows cutting long parts longitudinally and easy positioning of the sample below the cut-off wheel.





INNOVATIVE DETAILS

The sliding front door and the side door with safety interlock allow easy and optimal access to the cutter chamber. Further, the LED cutting chamber illumination is energy-saving. The arbour is protected against wearing by an interchangeable ring.

Z-AXIS

The manual Z-axis can be adjusted with 0.1 mm precision for parallel cuts.





1.30



BASIC MODULE

Brillant 230

- I precise manual vertical movement with agle adjustable lever
- table adjustable in x-direction
- sliding door and side door with door interlock I T-slot table, stainless steel
- opening on left- and righthand side for continuous long materials
- I chamber illumination with LED, arbour with protector
- I Easy-nut for easy change of cut-off wheel I solid aluminium design, powder coated

Order No.: M1820000

EQUIPMENT

POWER SUPPLY Equipment 1 400 V/50 Hz (3Ph/N/PE) Order No.: A1820015

Equipment 2 480 V/60 Hz (3Ph/PE) Order No.: A1820016

WHEEL GUARD

TABLE DRIVE

Equipment 1 Cut-off wheel Ø 254/10" Max. cutting capacity Ø 85 mm Order No.: A1820013

Equipment 3 220 V/60 Hz (3Ph/PE) Order No.: A1820017

Equipment 2

Cut-off wheel Max. cutting capacity Order No.: A1820014

Ø 305/12" Ø 110 mm

Equipment 1 without (without X-axis, without Z-axis) Order No.: A1820028

Equipment 2 X-axis manual (without Z-axis) Order No.: A1820029 Equipment 3

Z-axis manual (without X-axis) Order No.: A1820030

Equipment 4 X-axis manual/ Z-axis manual Order No.: A1820031

Manuelle 7-Achse



OPTION

LASER ALIGNMENT AID I laser line to visualize the cutting line l laser class 1

Order No.: A1820027

qatm.com



ACCESSORIES



A CONTRACT OF CONTRACT.	 2-chamber-pvc- compartment 45 ltr. inlet sieve and filter bag mobile with insertion mechanism for System Lab cabinets 		 incl. connection set controlled by cut-off machine mobile
WxHxD	366 x 540 (640) x 610 mm	WxHxD	366 x 550 x 600 mm
400 V/50 Hz (3Ph/	PE)	400 V/50 Hz (3Ph/PE)	
Order No.: A58004	484	Order No.: A5800487	
480 V/60 Hz (3Ph/PE)		480 V/60 Hz (3Ph/PE)	
Order No.: A5800485		Order No.: A5800488	
220 V/60 Hz (3Ph/PE)		220 V/60 Hz (3Ph/PE)	
Order No.: A5800486		Order No.: A5800489	

RECIRCULATION COOLING SYSTEM

BELT FILTER SYSTEM 130

I incl. filter roll



Tank

Filter capacity Pump WxHxD Weight 400 V/50 Hz (3Ph/PE) Order No.: A6501009 480 V/60 Hz (3Ph/PE) Order No.: A6501011 220 V/60 Hz (3Ph/PE) Order No.: A6501010

130 ltr. 30 ltr./min (referring emulsion) 15 ltr./min 607 x 632 x 1308 mm ~ 90 kg

CENTRIFUGAL SEPARATOR



I to remove coolant mist I increases quality of illumination I exhauster power 180 or 215 m³/h depends on power supply

400 V/50 Hz (3Ph/PE) Order No.: Z1820009 480 V/60 Hz (3Ph/PE) Order No.: Z1820012 220 V/60 Hz (3Ph/PE) Order No.: Z1820011

BASIC SET BRILLANT 230 Order No.: Z1820005

CONNECTION SET 230/250

I for belt filter system please order connection set

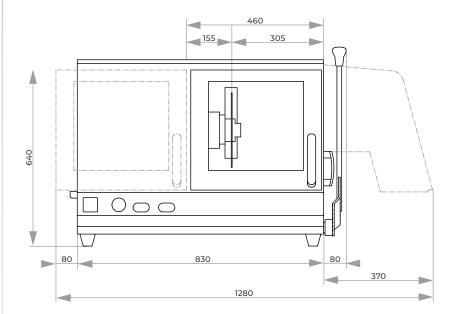
Order No.: Z6501004

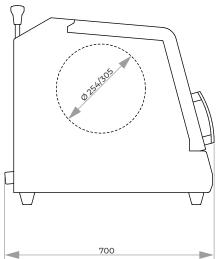




Clamping example

SPECIFICATIONS		
Max. cutting capacity	1	Ø 85 mm (Ø 254 mm cut-off wheel)
	2	Ø 110 mm (Ø 305 mm cut-off wheel)
Cut-off wheel	1 2	Ø 254 mm/10" Ø 305 mm/12"
Arbour size		Ø 32 mm
Vertical movement		125 mm
Table WxD	1	380 x 250 mm
	2	(without Z-axis) 300 x 250 mm
		(with Z-axis)
T-slot		12 mm
Speed		2750 rpm
Motor cut-off wheel		4 kW, S1-mode
Connected load		6 kVA
Power supply	1 2 3	
WxHxD		~ 830 x 640 x 670 mm
Weight		~ 130 kg









The Qcut 250 A is a wet abrasive cut-off machine with fine dynamic and manual vertical wheel movement (chop cut) for samples up to Ø 95 mm and electromechanical lever brake.

INTUITIVE CONTROL SOFTWARE

The new control software with integrated, extensive maintenance menu makes the operation simple and comfortable.



The automatic X-axis allows a precise pulsed cut and oscillation cut while the spacious cutting chamber gives various clamping variations. The solid aluminum design comes with openings on the right and left hand side for cutting long parts.





AUTOMATIC CROSS TRAVEL

The automatic Z-axis can be adjusted with 0.1 mm precision for parallel cuts.

HORIZONTAL MOVEMENT

The manual horizontal or automatic movement allows cutting long parts longitudinally and easy positioning of the sample below the cut-off wheel. In pulsed cutting mode the sample material is cut particularly gently.

FINE DYNAMIC CUT-OFF

With the manual cutting movement, the cutting force is regulated through a set of gears. The cut is thereby yerk-free and more precise.

The easy-to-use lever brake fixes the cutting disc in any position.

INNOVATIVE DETAILS

The sliding front door and the side door with safety interlock allow easy and optimal access to the cutting chamber, which is optimal illuminated by a LED lamp. The Quick-Change-System makes change of the cutting wheel quick and easy and simplifies maintenance.







BASIC MODULE

Qcut 250 A

I manual Y-axis with electromechanical lever brake
 7" Touch-Screen user interface with intuitive QATM user software

I automatic X-axis - manual travel via hand wheel I cutting-force dependent feed control (X-axis)

I superior LED illumination of cutting chamber I parallel setting of wheel guard during cutting

sequences increases cutting capacity I opening on both sides for long parts

Order No.: M1822000

EQUIPMENT		
POWER SUPPLY		
Equipment 1		
400 V/50 Hz (3Ph/PE)		
Order No.: A1822001		



Equipment 2 480 V/60 Hz (3Ph/PE) Order No.: A1822002

TABLE DRIVE Equipment 1 X-axis automatic/manual (without Z-axis) Order No.: A1822004 Equipment 3 220 V/60 Hz (3Ph/PE) Order No.: A1822003

Equipment 2

X-axis automatic/manual and Z-axis (cross feed) automatic Order No.: A1822005



OPTION

LASER ALIGNMENT AID

laser line to visualize the cutting linelaser class 1

Order No.: A1822006



ACCESSORIES



RECIRCULATION COOLING SYSTEM				
A CONTRACTOR	 I 2-chamber-pvc- compartment 45 ltr. I inlet sieve and filter bag I mobile with insertion mechanism for System Lab cabinets 	Contraction of the second seco	 incl. connection set controlled by cut-off machine mobile 	
WxHxD	366 x 540 (640) x 610 mm	WxHxD	366 x 550 x 600 mm	
400 V/50 Hz (3Ph/	PE)	400 V/50 Hz (3Ph/PE)		
Order No.: A5800	484	Order No.: A5800487		
480 V/60 Hz (3Ph/PE)		480 V/60 Hz (3Ph/PE)		
Order No.: A5800485		Order No.: A5800488		
220 V/60 Hz (3Ph/PE)		220 V/60 Hz (3Ph/PE)		
Order No.: A5800486		Order No.: A5800489		

BELT FILTER SYSTEM 130

I incl. filter roll

130 ltr.

emulsion)

15 ltr./min

~ 90 kg



Tank

Pump

WxHxD Weight

Filter capacity

400 V/50 Hz (3Ph/PE) Order No.: A6501009 480 V/60 Hz (3Ph/PE) Order No.: A6501011

220 V/60 Hz (3Ph/PE)

Order No.: A6501010

30 ltr./min (referring

607 x 632 x 1308 mm

CENTRIFUGAL SEPARATOR



- I removes coolant mist I purifies the air and increases visibility
- l exhaust power 180 m³/h



220 V/60 Hz (3Ph/PE) Order No.: A1822008

BASIC SET QCUT 250 A Order No.: Z1822001

CONNECTION SET 230/250

I connection tubing for belt filter system 130

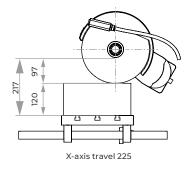
Order No.: Z6501004

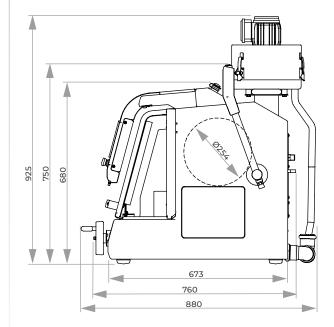


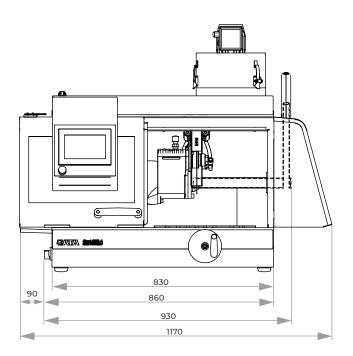


Clamping example

SPECIFICATIONS		
Max. theoretical cutting capacity		Ø 95 mm
Cut-off wheel		Ø 254 mm/10"
Arbour size		Ø 32 mm
Horizontal movement		225 mm
Vertical movement		170 mm
Cross feed		120 mm
Table WxD	1 2	380 x 270 mm (without Z-axis) 300 x 270 mm (with Z-axis)
T-slot		12 mm
Speed		3015 rpm (50 Hz) 3100 rpm (60 Hz)
Motor cut-off wheel		3 kW, S1-mode
Connected load		5.5 kVA
Power supply	1 2 3	400 V/50 Hz (3Ph/N/PE) 480 V/60 Hz (3Ph/PE) 220 V/60 Hz (3Ph/PE)
WxHxD		~ 930 x 680 x 880 mm
Weight		~ 130 kg













The Qcut 350 A is an automatic wet abrasive cut-off machine for samples up to max. Ø 135 mm. It cuts gentle with low contact cutting (lcc) different type of samples in various geometries, sizes and materials. The machine is commonly used in Materialography, Mineralogy, as well as for cutting of composite materials (CFC/PMC/MMC) or electronic devices such as PCBs.

ELECTRONIC PERFORMANCE CONTROL

The feed rate is reduced upon reaching the preset maximum power. This protects the machine and its cutting components from overloading.

ELECTRONIC CONTROL

Cutting parameters for the automatic traverse cuts can be saved in the electronic control, and then loaded later. The position of the manual traverse cut is also shown on the display.

All parameters such as feed rate, travel and cutting force can be altered during automatic cycles.

MULTI-POSITION-PROCESS MPP

With the "Multi-Position-Process" (MPP) you can place multiple specimens on the table and cut them in one sequence. The teach-in function enables a simple and user-friendly setting of various cutting positions.

The large scale cutting chamber, the stainless steel table as well as other software based functions of the large abrasive machines such as automatic touch detection, MPP and parallel setting of the wheel guard during vertical cutting, make operation comfortable and processes reproducable and flexible.

PULSED CUTTING

In cases where there are heavy sections and materials which are difficult to cut, the variable pulsed cutting system gives decisive advantages.

AUTOMATIC TOUCH DETECTION

After automatic start of the cutting process the sample is approached in rapid run. By touching the cut-off wheel the sample is cut efficiently and safely with preset cutting parameters.



NEW DIMENSIONS

The enlarged cutting chamber and worktable combined with parallel setting of wheel guard increases cutting capacity and travel for all axes. The side door ensures optimum access to the cutting chamber and the additional opening for supplying long sample parts opens up much possibilities.

PRECISION CROSS FEED

The optional, automatic cross-feed with series cut function is suitable for exact parallel cuts. Operational handling takes place via electronic control. The electronic cross-feed can also be applied as feeder axis when working with pot wheel.





BASIC MODULE

Qcut 350 A

- l automatic table (X-axis)
- I cutting wheel movement (Y-axis)
- I equipment: automatic cross feed (Z-axis) note equipm. version
- manual control of X-/Y-/Z-axis via an industrial joystick
- I high dymnamic drive up to 40 mm/sec. automatic touch detection
- parallel setting of wheel guard during vertical cutting sequences increases cutting capacity variable speed
- I incl. cutting wheel arbout with wear ring
- I Easy-nut for easy change of cutting wheel
- I Touch-Screen display and QATM-Software control
- I optical menu navigation for drawing up precise program sequences with position steps and cutting modes (horizontal, vertical, diagonal and step cut)
- I variable pulsed cutting
- I storage of programs with password; update and backup via USB
- I remote service/support is available via controller
- I robust aluminium construction, powder-coated
- I large sliding and side door for optimal access to cutting chamber; with safety lock when machine is running
- I sliding door with large window
- I opening on the right for long parts
- I optimal chamber illumination
- I options: laser alignment aid, centrifugal separator

Order No.: M1821001

EQUIPMENT **POWER SUPPLY** Equipment 1 Equipment 2 **Equipment 3** 400 V/50 Hz (3P/PE) 480 V/60 Hz (3Ph/PE) 220 V/60 Hz (3Ph/PE) Order No.: A1821015 Order No.: A1821016 Order No.: A1821017 WHEEL GUARD Equipment 1 **Equipment 2** Cut-off wheel Ø 305/12" Cut-off wheel Ø 356/14" Max. cutting capacity Ø 110 mm Max. cutting capacity Ø 135 mm Order No.: A1821018 Order No.: A1821019 **CROSS-FEED AXIS** Equipment 1

without Z-axis

Order No.: A1821020

Equipment 2	
Z-axis manual (hand	le)
Travel	140 mm
Precision	0.1 mm
Order No.: A1821021	

Equipment 3

Z-axis automatic	
Travel	140 mm
Precision	0.1 mm
Order No.: A1821022	

CUT-OFF MACHINE CUTTING

1.38

 \triangleleft

QCUT 350



OPTION **ROTATION TOOL**



I tool with vertical rotary feed, parallel to wheel I angle input via software control

on request

CENTRIFUGAL SEPARATOR

- I to remove coolant mist
- I increases quality of illumination
- I exhauster power 180 or 215 m³/h depends on power supply

LASER ALIGNMENT AID

I laser line to visualize the cutting line l laser class 1

Order No.: A1821023

ADDITIONAL LED

I illumination for the left hand area of the cutting chamber

Order No.: A1821027

BELT FILTER SYSTEM 130

Order No.: A1821024

ACCESSORIES

RECIRCULATION COOLING SYSTEM





- I 2-chamber-pvc-compartment 45 ltr. I inlet sieve and filter bag
- I mobile with insertion mechanism for System Lab cabinets

WxHxD	
Order No.: A5800	50

366 x 540 (640) x 610 mm

7



I incl. connection set I controlled by cut-off machine

I mobile

WxHxD Order No.: A5800508 366 x 550 x 600 mm

BASIC SET QCUT 350 A Order No.: Z1821002



incl. filter roll

480 V/60 Hz (3Ph/PE)

Order No.: A6501011

220 V/60 Hz (3Ph/PE)

Order No.: A6501010

CONNECTION SET 230/250

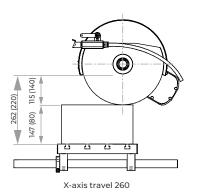
I for belt filter system please order connection set

Order No.: Z6501004

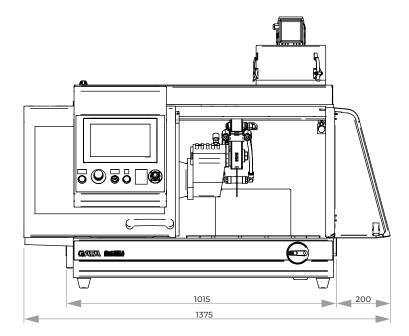


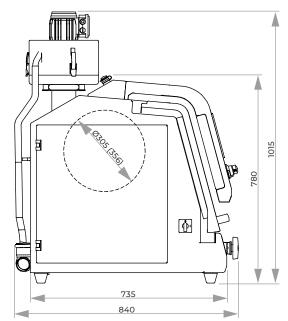


Clamping example



SPECIFICATIONS		
Max. cutting capacity	1 2	Ø 110 mm (Ø 305 mm cut-off wheel) Ø 135 mm (Ø 356 mm cut-off wheel)
Cut-off wheel	1 2	<i>b</i> eee
Arbour size		Ø 32 mm
Y-axis automatic		180 mm
Z-axis automatic (parallel cut) (option)		140 mm
X-axis automatic		260 mm
Feed rate		0.001 - 40 mm/sec
Table WxD	1 2	400 x 300 mm (with Z-axis) 500 x 300 mm (without Z-axis)
T-slot		12 mm
Motor cut-off wheel		4 kW (S1), 5.5 kW (S3)
Connected load		9.5 kVA
Power supply	1 2 3	
WxHxD		~ 1,015 x 780 x 840 mm
Weight		~ 200 kg





CUT-OFF MACHINE BRILLANT 255







The universal wet abrasive cut off machine Brillant 255 with manual travel and fine dynamic cuting allows precise, soft touch cutting with 2 axes in arbitrary directions (Y/X axis) and can be equipped with a manual Z-axis for parallel serial cuts (option).

Side openings allow cutting continuous long parts in the spacious cutting chamber of this solid and powder-coated aluminium construction.

MANUAL VERTICAL MOVEMENT

Cutting force can be regulated precisely and with little effort by using the wheel spider. The wheel hight can be locked at each point of the wheel spider rotation.

MANUAL HORIZONTAL MOVEMENT

The manual horizontal movement allows cutting long parts longitudinally.

Complex geometric shaped samples can be fixed securely on the T-slot table using our reliable clamping systems. The vibration reducing design of the cutting arm allows a low noise cutting process. Our approved LED cutting chamber illumination is energy saving, damage resistant and guarantees optimum illumination of the cutting chamber.



MANUAL CROSS FEED

The Z-axis is integrated in the table, and a measured parallel slice can be set using the hand wheel with scale. The height of the cutting wheel does not need to be altered when setting the Z-axis dimension.

SAFETY

Integrated safety protection only allows the automatic doors to be opened when the cutting wheel has stopped rotating.



LASER ALIGNMENT

With line laser you can display the scheduled cut on the sample. This helps to define the exact cutting position.





BASIC MODULE

Brillant 255

I manual horizontal movement with handle
 I manual, fine dynamic cut-off with lateral wheel spider

spacious cutting chamber with large T-slot table
 openings on the left and right for continuous long parts

- I sliding door
- I current safety standard with door interlock (safety protection)
- I cutting wheel arbour with wear ring
- I optimum cutting chamber illumination with LED
- I solid aluminium construction, powder coated
- I Easy-nut for quick and easy exchange of cutting wheels

Order No.: M1841001

EQUIPMENT POWER SUPPLY Equipment 1 400 V/50 Hz (3Ph/N/PE) Order No.: A1841020

TABLE DRIVE

Equipment 1 Without Z-axis I made of stainless steel

480 V/60 Hz (3Ph/PE)

Order No.: A1841021

Equipment 2

Equipment 2 Z-axis m manual (handle) I made of stainless steel

Travel Z-xis 150 mm Precision. 0.1 mm

Order No.: A1841024

WHEEL GUARD

Order No.: A1841023

Equipment 1 Cut-off wheel Ø 356 mm/l4" Max. cutting Ø 130 mm capacity Order No.: A1841009 Equipment 2 Cut-off wheel Ø 406 mm/16" Max. cutting Ø 150 mm capacity Order No.: A1841010 Equipment 3 220 V/60 Hz (3Ph/PE) Order No.: A1841022



EQUIPMENT

COOLING AND FILT	ER SYSTEMS		
Equipment 1		Equipment 2	
Recirculation cooling systems		Belt filter system 285	
	I integrated I inlet sieve with filter bag (see consumables)		I incl. filter roll
Tank	~ 130 ltr.	Tank	285 ltr.
		Filtering capacity	100 ltr./min (referring emulsion)
Pump	~ 100 ltr./min	Pump	100 ltr./min
		Filter area	0.85 m ²
		Filter fleece width	710 mm
WxHxD	755 x 663 x 921 mm	WxHxD	929 x 790 x 1745 mm
		Weight	~ 120 kg
400 V/50 Hz (3Ph/PE)		400 V/50 Hz (3Ph/PE)	
Order No.: A1841011		Order No.: A6501000	
480 V/60 Hz (3Ph/PE)		480 V/60 Hz (3Ph/PE)	
Order No.: A1841012		Order No.: A6501002	
220 V/60 Hz (3Ph/PE)		220 V/60 Hz (3Ph/PE)	
Order No.: A1841013		Order No.: A6501001	
		Connection set 285	

Connection set 285

I for belt filter system please order connection set Order No.: Z6501003

OPTION

CENTRIFUGAL SEPARATOR



- I to remove coolant mist increases quality of illumination
- exhauster power 425 or
 500 m³/h depends on power supply

LASER ALIGNMENT AID



I laser line to visualize the cutting lineI laser class 1

Order No.: A1841032

400 V/50 Hz (3Ph/PE) Order No.: A1841029 480 V/60 Hz (3Ph/PE) Order No.: A1841030 220 V/60 Hz (3Ph/PE) Order No.: A1841031 1.43

BRILLANT 255




OPTION

FOR Brillant 255 I Qcut 400 A PULSED CLAMPING SYSTEM

- I parallel, continuous serial cuts of 5–130 mm width I clamping and adjusting of sheet material up to
- 20 mm thickness in Z-direction I max. material width (cutting length) 300 mm with cut-off wheel Ø 350 mm

Manual I for manual Z-xis Order No.: Z1841010

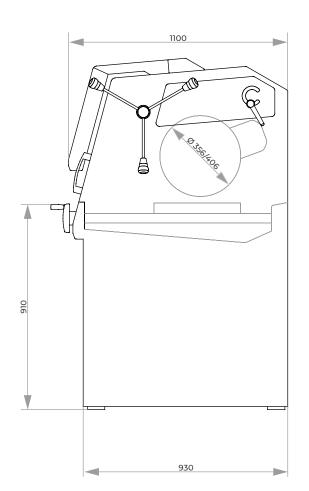


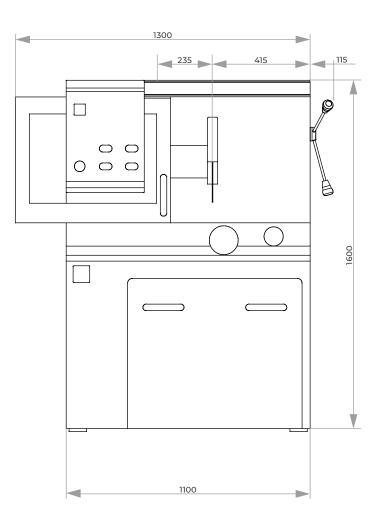
ACCESSORIES

BASIC SET BRILLANT 255 Order No.: Z1841020

SPECIFICATIONS

Max. cutting capacity		Ø 150 mm (depends on cut-off wheel)
Cut-off wheel	1 2	Ø 356/14" mm Ø 406/16" mm
Arbour size		Ø 32 mm
Vertical movement		170 mm (depends on cut-off wheel)
Horizontal movement		365 mm
Table WxD	1 2	550 x 375 mm (without Z-axis) 420 x 375 mm (with Z-axis)
T-slot		12 mm
Motor cut-off wheel		7 kW, S1-mode
Connected load		12.5 kVA
Speed Power supply	1 2 3	fixed speed 1950 rpm 400 V/50 Hz (3Ph/N/PE) 480 V/60 Hz (3Ph/PE) 220 V/60 Hz (3Ph/PE)
WxHxD		~ 1100 x 1600 x 930 mm
Weight		~ 450 kg (depends on equipment)





CUT-OFF MACHINE QCUT 400 A



The universal wet-abrasive cut-off machine Qcut 400 A with automatic travel and cut-off allows precise, soft touch cutting with 2 axes in arbitrary directions (Y/X axis) and can be equipped with an automatic or manual Z-axis for parallel serial-cuts (option).

The newly developed intuitive user software with graphical LCD interface makes the automatic process sequence easy and clear.

ELECTRONIC CONTROL

With the electronic control, all cutting parameters can be saved and loaded again. Maintenance tasks can also be stored in a customer-specific manner. During the automatic cutting process, all parameters such as feed speed, cutting force etc. can be modified.

PROGRAM CYCLE

By pressing the start button, the main motor and the feed are activated. The integrated cut detection ensures a constant cutting behavior, even when the cutting disk wears during sectioning.

The feed speed is automatically decreased when an overload occurs during the cutting process.

The large cutting chamber of solid, powder coated aluminum construction is easily accessible through sliding door and side doors. Complex geometric shaped samples can be fixed securely on the T-slot table using our reliable clamping systems. The innovative Quick-Change system facilitates maintenance and replacement of the cutting disc. Our approved LED illumination of the cutting chamber is energy saving, damage resistant and guarantees optimum illumination of the cutting chamber.

PULSED CUTTING

Especially when the material is thick and difficult to cut, the adjustable automatic pulsed-cut offers advantages such as gentle cutting and optimal cooling of the intersection area.

CUTTING FORCE DEPENDENT FEED CONTROL

The feed speed automatically decreases when the cutting force reaches a pre-defined limit. This protects the machine, sample and clamping tools from over-loading.



PRECISION CROSS FEED

The Z-axis is integrated in the table. This allows keeping the cutting height at the same level. The automatic cross feed with serial cutting function produces precise parallel cuts.

JOYSTICK CONTROL

To reduce times for setting up, all axes can be controlled with a joystick.





SAFETY

Integrated safety protection only allows the automatic doors to be opened when the cutting wheel has stopped rotating.



LASER ALIGNMENT

With the optional line laser the cutting line can be projected on the sample.

This helps to define the exact cutting position.



BASIC MODULE Qcut 400 A I automatic horizontal and vertical movement (X- and Y-axis) variable speed 10.1" Touch-Screen user interface with intuitive QATM user software superior LED illumination of cutting chamber Т parallel setting of wheel guard during cutting sequences increases cutting capacity I opening on the right for long parts I automatic touch detection cutting-force dependent feed control (X- and Y-axis) I 200 customized programs storable I solid aluminum design

Order No.: M1842000

EQUIPMENT

POWER SUPPLY Equipment 1 Variable speed 400 V/50 Hz (3Ph/N/PE) Order No.: A1842000

Table drive

Equipment 1 X-axis automatic (without Z-axis)

I included in basic unit

Order No.: A1842003

Equipment 2 Variable speed 480 V/60 Hz (3Ph/PE) Order No.: A1842001

Equipment 2

X-axis automatic Z-axis (cross feed) manual (hand wheel) I made of stainless : Travel Z-axis 150 mm Precision 0.1 mm Order No.: A1842004

Equipment 3

Variable speed 220 V/60 Hz (3Ph/PE) Order No.: A1842002

Equipment 3

X-axis automatic Z-axis (cross feed) automatic I made of stainless steres Travel Z-axis 150 mm Precision 0.1 mm Order No.: A1842005



EQUIPMENT

COOLING AND FILT	COOLING AND FILTER SYSTEMS				
Equipment 1		Equipment 2			
Recirculation cooling	unit	Belt filter system 285	5		
	 I integrated, mobile I multi-chamber filtration I inlet sieve with filter bag (see consumables) 		I incl. filter roll		
Tank	~ 130 ltr.	Tank	285 ltr.		
		Filtering capacity	100 ltr./min (referring emulsion)		
Pump	~ 100 ltr./min	Pump	100 ltr./min		
		Filter area	0.85 m ²		
		Filter fleece width	710 mm		
WxHxD	625 x 608 x 810 mm	WxHxD	929 x 790 x 1745 mm		
		Weight	~ 120 kg		
Order No.: A1842008		Order No.: A1842011 Connection set 285			
		I for belt filter system	I for belt filter system please order connection set		

OPTION

CENTRIFUGAL SEPARATOR



- removes coolant mist
 purifies the air and increases visibility
 exhaust power 425 m³/h
- Order No.: A1842010

ROTATION TOOL



on request

- I tool with vertical rotary
- feed, parallel to wheel
- I angle input via software control

LASER ALIGNMENT AID



Order No.: Z6501003


Order No.: A1842009

I laser line to visualize the cutting lineI laser class 1



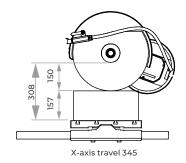
OPTION AUTOMATIC PULSED CLAMPING SYSTEM

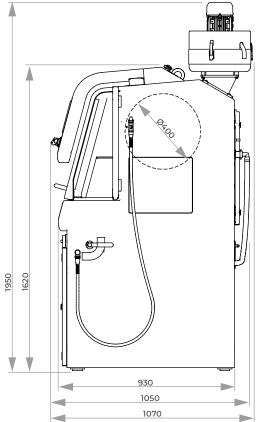
FOR Qcut 400 A



- I For automatic Z-Axis
- I For parallel cuts of variable thickness of 5–130 mm
- I Max. cutting lenght: 285 mm (for sample of 20 mm thickness)
- I Max. cross feed 150 mm (for one clamping)
- I Cross feed realized by automatic standard Z-axis of Qcut 400 A
- I Assembled on automatic standard Z-axis of Qcut 400 A (detachable)
- I Fixation and cross feed realized by 4 adjustable manual clamps with pressure screws
- I Additional. fixation by 4 adjustable, pneumatic clamps each with 100 N clamping force

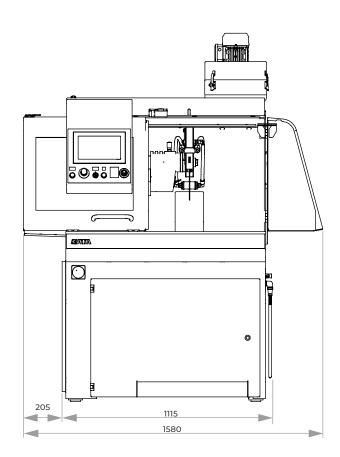
Order No.: A1842013





ACCESSORIES BASIC SET QCUT 400 A Order No.: Z1842002

SPECIFICATIONS		
Max. theoretical cutting capacity		Ø 150 mm
Cut-off wheel		Ø 406/16" mm
Arbour size		Ø 32 mm
Horizontal movement		345 mm
Vertical movement		200 mm
Cross feed		150 mm
Feed rate		0.001-40.0 mm/sec
Table WxD	1 2	550 x 375 mm (without Z-axis) 420 x 375 mm (with Z-axis)
T-slot		12 mm
Motor cut-off wheel		7 kW, S1-mode
Connected load		17 kVA
Variable speed		1000-2900 rpm
Power supply	1 2 3	400 V/50 Hz (3Ph/N/PE) 480 V/60 Hz (3Ph/PE) 220 V/60 Hz (3Ph/PE)
WxHxD		~ 1,115 x 1,620 x 1,050 mm
Weight		~ 480 kg (depends on equipment)



qatm.com





The universal wet cut-off machine Qcut 500 A meets the highest of demands on space available and possibilities for cutting with its innovative concept for design, construction and operation. The automatic horizontal table (X-axis) and cutting wheel movement (Y-axis) can reach up to 80 mm/ sec. through highly dynamic axis drives in rapidrun.



OPERATION

Touch-Screen display for the QATM-Software control is easy to read thanks to smart phone technology and even easier to operate. Compact program sequences are easy to compile and therefore enable automated, password-secured program sequences. Update and back-up possible via USB.

CUT OPTIMIZATION

In addition to the type of cut, variable pulse-cut feed can also be selected. Rhythmic pulsed feed ensures regular cooling and removal of cutting debris from the sample.

REMOTE MAINTENANCE

Using your existing broadband Internet connection, QATM provides an online fault diagnosis and operator support.

Parallel setting of the wheel guard during vertical cutting sequences increases the cutting capacity considerably. The large front and hinged door with safety lock enable access to the machine table with longitudinal and cross T-slots. Recirculating cooling and automatic central lubrication systems are integrated into the robust aluminum construction body of the machine.

CONTROL

A wide range of cutting procedures is at your disposal for the very best cutting results. Through the combination of this unlimited range of positions, series cuts or differing cut sequences can be made into reality - all made possible by such a large variety of positions. The cutting process is rightly supported by controlled cut-off wheel revolutions. Control of the cutting speed and a soft start control serve additionally for an economical cutting feed. Manual control commands in the X-/Z-/Y-axes are also possible using an industrial joystick.

TYPES OF CUT

Travel and cutting wheel offer a wide-ranging repertoire of types of cut through different combinations.

In addition to the linear diagonal cut, the layer and segment-cuts are recommended for gentle cuts. The layer-cut is well-suited for cutting taller and longer objects as well as solid material.

The segment-cut is especially suitable for large objects and hard materials.

LASER ALIGNMENT AID

With line laser you can display the scheduled cut on the sample. This helps to define the exact cutting position.

MULTI-POSITION-PROCESS MPP

With the "Multi-Position-Process" (MPP) you can place multiple specimens on the table and cut them in one sequence. The teach-in function enables a simple and user-friendly setting of various cutting positions.





BASIC MODULE

Qcut 500 A

- automatic table (X-axis) and cutting wheel movement (Y-axis) can reach up to 80 mm/sec. through highly dynamic axis drive in rapid-run
 equipment: automatic cross feed (Z-axis)
- automatic touch detection
- I spacious cutting chamber with large T-slot table
- I machine table made of stainless steel with longitudinal and cross T-slots
- I parallel setting of wheel guard during vertical cutting sequences increases cutting capacity
- I Multi-position process MPP allows positioning of different components on the table simultaneously and adding into an automatic cutting process
- I economical cutting feed by control of the cutting speed and soft start control
- I variable speed
- I manual control of X-/Y-/Z-axis via an industrial joystick
- I Touch-Screen display and QATM-Software control
- I smart phone optics for easy compilation of compact program sequences with position steps and cutting modes (travel-, cut-off-, diagonal-, step- and segment cut)
- I an unlimited number of password-secured program sequences can be stored and updated; file exchange and backup via USB
- I QATM online-diagnostics and user support available
- I easy access to cutting chamber by large sliding and side door (with safety lock during wheel movement)
- I sliding door with large window made of scratchproof safety glassI opening on both sides for long parts
- I options: laser alignment aid, centrifugal separator
- I incl. cutting wheel arbour with wear ring and optimum cutting chamber illumination
- I automatic central lubrication (6 bar compressed air required)
- I robust powder-coated aluminum construction body of machine
- I Easy-nut for easy change of cutting wheel
- l e-Lab-ready

Order No.: M1832000

EQUIPMENT POWER SUPPLY Equipment 1 400 V/50 Hz (3Ph/N/PE) Order No.: A1832000

Equipment 2 480 V/60 Hz (3Ph/PE) Order No.: A1832002



Clamping example

TABLE DRIVE

Equipment 1			
Table with X-axis			
I made of stainless s	teel		
Travel X-axis	420 mm		
Precision	0.1 mm		
Order No.: A1832008			

WHEEL GUARD

Equipment 1 Cut-off wheel Ø 432 mm/17" Order No.: A1832001

Equipment 2

Table with X/Z-axis		
I made of stainless steel		
Travel X-axis	420 mm	
Travel Z-axis	200 mm	
Precision	0.1 mm	
Order No.: A1832011		

Equipment 2

 Cut-off wheel
 Ø 508 mm/20"

 Order No.: A1832010



EQUIPMENT			
COOLING AND FILT	ER SYSTEM		
Equipment 1		Equipment 2	
Recirculation cooling	unit	Belt filter system 285	
	I integrated, mobile I multi chamber filtration (see consumables)		l incl. filter roll
Tank	~ 200 ltr.	Tank	285 ltr.
		Filter capacity	100 ltr./min (referring emulsion)
Pump	~ 100 ltr./min	Pump	100 ltr./min
		Filter area	0.85 m ²
		Filter fleece width	710 mm
WxHxD	810 x 608 x 1008 mm	WxHxD	929 x 790 x 1745 mm
		Weight	~ 120 kg
400 V/50 Hz (3Ph/PE)		400 V/50 Hz (3Ph/PE)	
Order No.: A1832005		Order No.: A6501000	
480 V/60 Hz (3Ph/PE)		480 V/60 Hz (3Ph/PE)	
Order No.: A1832006		Order No.: A6501002	
		Connection set 275	
		I for belt filter system	please orderconnection s

OPTION

CENTRIFUGAL SEPARATOR



- to remove coolant mist
 increases quality of illumination
 suction output 425 or
- 500 m³/h depends on power supply

LASER ALIGNMENT AID



Order No.: Z6501000

I laser line to visualize the cutting lineI laser class 1

set

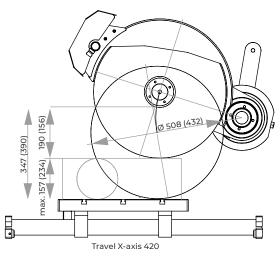
Order No.: A1832004

400 V/50 Hz (3Ph/PE) Order No.: A1832007 480 V/60 Hz (3Ph/PE) Order No.: A1832009

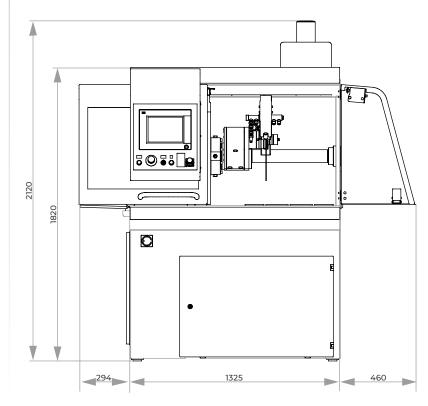
ACCESSORIES BASIC SET QCUT 500 A Order No.: Z1832000

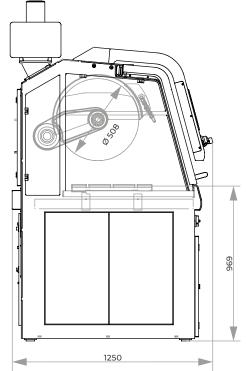






SPECIFICATIONS		
Cut-off wheel	1 2	Ø 432 mm/17" * Ø 508 mm/20" **
Max. sample size		Ø 156 mm* / Ø 190 mm**
Arbour size		Ø 32 + 40 mm
Vertical movement		280*/240** mm
Horizontal movement		420 mm
Feed rate		0.001 - 50 mm/sec
Z-axis automat.		200 mm (equipment)
Precision		0.1 mm
Table WxD		700 x 500 mm (without Z-xis) 550 x 500 mm (with Z-xis)
T-slot		12 mm
Motor cut-off wheel		15 kW, S1-mode
Connected load		30 kVA
Variable speed		1000-2800 rpm* 1000-2400 rpm**
Power supply	1 2	400 V 50 Hz (3/N/PE) 480 V 60 Hz (3/PE)
WxHxD		~ 1325 x 1820 x 1250 mm
Weight		~ 1000 kg (depends on equipment)
use with cut-off wheel *Ø 432 mm or **Ø 508 mm		





CUTTING - INDUSTRY CUT-OFF MACHINE - QCUT 600 A

1.53

CATA INDUSTRY CUT-OFF MACHINE QCUT 600 A



The industrial wet cut-off machine Qcut 600 A meets the highest of demands on space available and possibilities for cutting with its innovative concept for design, construction and operation. A water-cooled 15 kW main motor is integrated into the swing arm and the automatic horizontal table (X-axis) and cutting wheel movement (Y-axis) can reach up to 80 mm/sec. through highly dynamic axis drives in rapid-run. With a totally new approach with the automatic cross-feed movement (Z-axis) through the swing arm, the cutting chamber is ideally put to use.

OPERATION

Touch-Screen display for the QATM-Software control is easy to read thanks to smart phone technology and even easier to operate. Compact program sequences are easy to compile and therefore enable automated program sequences. An unlimited number of password-secured program sequences can be updated and backed-up via USB.



Parallel setting of the wheel guard during vertical cutting sequences increases the cutting capacity considerably.

The large front and hinged door with safety lock enable access to the machine table with longitudinal and cross T-slots. The side door allows easy and convenient change of the cut-off wheel if Z-axis is set on the hard right position. Recirculating cooling and automatic central lubrication systems are integrated into the robust welded steel construction body of the machine.



CONTROL

A wide range of cutting procedures is at your disposal for the very best cutting results. Through the combination of this unlimited range of positions, series cuts or differing cut sequences can be made into reality. The cutting process is rightly supported by controlled cut-off wheel revolutions which can be held constant through an optional wheel measurement facility. Control of the cutting speed and a soft start control serve additionally for an economical cutting feed. Manual control commands in the X-/Z-/Y-axes are also possible using an industrial joystick. The operator console can be slid either to left or the right.



TYPES OF CUT

Travel and cutting wheel offer a wide-ranging repertoire of types of cut through different combinations. In addition to the linear diagonal cut, the layer and segment-cuts are recommended for gentle cuts. The layer-cut is well-suited for cutting taller and longer objects as well as solid material. The segment-cut is especially suitable for large objects and hard materials.

MULTI-POSITION-PROCESS MPP

With the "Multi-Position-Process" (MPP) you can place multiple specimens on the table and cut them in one sequence. The teach-in function enables a simple and user-friendly setting of various cutting positions.

CUT OPTIMIZATION

In addition to the type of cut, variable pulse-cut feed can also be selected. Rhythmic pulsed feed ensures regular cooling and removal of cutting debris from the sample.

REMOTE MAINTENANCE

Using your existing broadband Internet connection, QATM provides an online fault diagnosis and operator support.

LASER ALIGNMENT AID

With line laser you can display the scheduled cut on the sample. This helps to define the exact cutting position.



50 mm

BASIC MODULE

Qcut 600 A

- I automatic table (X-axis) and cutting wheel movement (Y-axis) can reach up to 80 mm/sec. through highly dynamic axis drive in rapid-run
- automatic cross feed (Z-axis)
- automatic touch detection
- parallel setting of wheel guard during vertical cutting sequences increases cutting capacity
- large cutting chamber with large T-slot table
 - machine table made of stainless steel with longitudinal and cross T-slots
- Multi-position process MPP allows positioning of different components on the table simultaneously and adding into an automatic cutting process
- I easy access to cutting chamber by large sliding and side door (with safety lock during wheel movement)
- I changing of cut-off wheel through side door
- sliding door with large window made of scratchproof safety glass Т Т Touch-Screen display with smart-phone technology and QATM-Software control
- I an unlimited number of password-secured program sequences can be stored and updated; file exchange and backup via USB
- QATM online-diagnostics and user support available
- I smart phone optics for easy compilation of compact program sequences with position steps and cutting modes (travel-, cut-off-, diagonal-, layer- and segment cut)
- I through the combination of an arbitrary range of cutting positions, series cuts of differing cut-sequences can be made into reality I variable pulse-cut feed
- I economical cutting feed by control of the cutting speed and soft start control
- I variable speed
- manual control of X-/Y-/Z-axis via an industrial joystick
- Т incl. cutting wheel arbour with wear ring and optimum chamber illumination
- automatic central lubrication (6 bar compressed air required)
- water-cooled 15 kW-main motor integrated into the swivel arm
- I robust welded steel construction body of machine, powder-coated
- I Easy-nut for easy change of cut-off wheel
- l e-Lab-ready

Order No.: M1831000

1.54

qatm.com



EQUIPMENT			
POWER SUPPLY			
Equipment 1		Equipment 2	
400 V/50 Hz (3Ph/N/PI	E)	480 V/60 Hz (3Ph/PE)	
Order No.: A1831000		Order No.: A1831002	
WHEEL GUARD			
Equipment 1		Equipment 2	
Cut-off wheel	Ø 508 mm /20"	Cut-off wheel	Ø 610 mm /24"
Order No.: A1831001	Ø 508 mm/20		Ø 610 mm/24
Order No.: AI831001		Order No.: A1831010	
COOLING AND FILT	ED SVSTEMS		
Equipment 1		Equipment 2	
Recirculation cooling	upit	Belt filter system 285	
Recirculation cooling		Beit filter system 205	
	I integrated, mobile I multi chamber filtration		I incl. filter roll
A State	I exchangeable filter fleece,		
2001	filter performance up to 90%		
	(see consumables)		
	(,		
Tank	~ 170 ltr.	Tank	285 ltr.
		Filter capacity	100 ltr./min (referring emulsion)
Pump	~ 100 ltr./min	Pump	100 ltr./min
		Filter area	0.85 m ²
		Filter fleece width	710 mm
WxHxD	810 x 528 x 1113 mm	WxHxD	929 x 790 x 1745 mm
		Weight	~ 120 kg
400 V/50 Hz (3Ph/PE)		400 V/50 Hz (3Ph/PE)	
Order No.: A1831005		Order No.: A6501000	
480 V/60 Hz (3Ph/PE)		480 V/60 Hz (3Ph/PE)	
Order No.: A1831006		Order No.: A6501002	
		Connection set 285	
		I for belt filter system	s please order connection set

Order No.: Z6501007

OPTION

CENTRIFUGAL SEPARATOR



- to remove coolant mist
 increases quality of illumination
 exhauster power 425 or
 - 500 m³/h, depends on power supply

400 V/50 Hz (3Ph/PE) Order No.: A1831007 480 V/60 Hz (3Ph/PE) Order No.: A1831009

ROTATING TOOL



I tool with vertical rotary feed, parallel to wheelI angle input via software control

on request



CUTTING - INDUSTRY CUT-OFF MACHINE - QCUT 600 A

1.56

OPTION

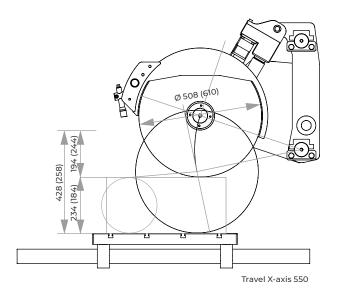
LASER ALIGNMENT AID

I laser line to visualize the cutting line I laser class 1

Order No.: A1831004

ACCESSORIES

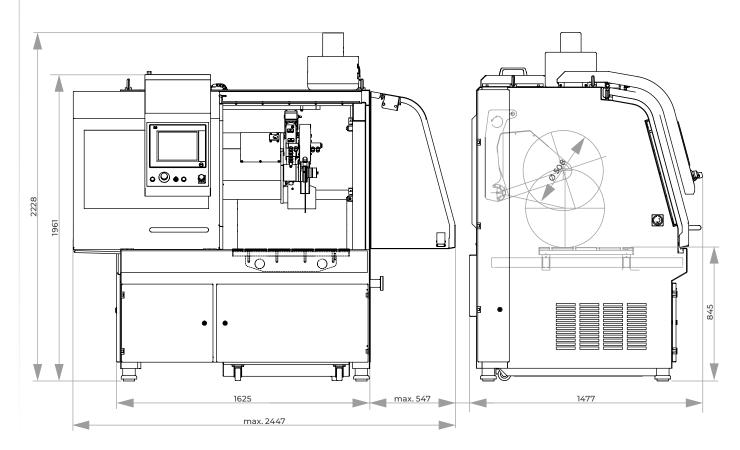
BASIC SET QCUT 600 A Order No.: Z1831000



SPECIFICATIONS		
Cut-off wheel	1 2	Ø 508 mm/20" * Ø 610 mm/24" **
Max. cutting capacity		Ø 194 mm* / Ø 244 mm**
Arbour size		Ø 32 + 40 mm
Y-axis automatic		360 mm
X-axis automatic		550 mm
Speed rate		0.001 - 50 mm/sec
Z-axis automatic		550 mm
Precision		0.1 mm
Table WxD		750 x 600 mm
T-slot		12 mm
Motor cut-off wheel		15 kW, S1-mode
Connected load		30 kVA
Variable speed		1000-2400 rpm* 1000-2000 rpm**
Power supply	1 2	400 V/50 Hz (3Ph/N/PE) 480 V/60 Hz (3Ph/PE)
WxHxD		~ 1640 x 2200 x 1480 mm
Weight		~ 1600 kg (depends on equipment)
use with cut-off wheel		

* Ø 508 mm or

** Ø 610 mm



qatm.com





The Qcut 600 BOT is a fully automatic cutting robot with max. 5 axes for the use of cut-off wheels with a size of up to 610 mm / 24".

With its 5 axes and generous machine table (Ø 600 mm), the Qcut 600 BOT opens up new possibilities in application. The automatic travel and cross-cutting unit reaches speeds of up to 80 mm/sec in high-speed travel thanks to its highly dynamic drives.

INTUITIVE AND EASY OPERATION



The teach-in function enables user-friendly programming of the of the cutting positions by approaching the

individual positions. The multi-position process MPP allows the simultaneous positioning and automatic start-up of different components on the clamping table. This eliminates the need for time-consuming reclamping of the components.

REMOTE MAINTENANCE

Direct fault diagnosis and online support from QATM can be provided via a VPN connection using an existing broadband internet connection.

The rotary table (B-axis) has a swiveling range of 360° and can be modularly extended with an additional rotary axis (C-axis). The rotary axes enable cutting without additional reclamping. The cut-off wheel guard is guided in parallel during cross-cutting to increase the cutting capacity of the cut-off wheel. Circulation cooling and automatic central lubrication are integrated in the machine body of the robust steel construction.



AUTOMATIC CUT-OFF WHEEL MEASUREMENT

The dynamic cut-off wheel measurement leads to reproducible cutting results with consistent quality. By automatically monitoring the current cut-off wheel diameter, the cutting parameters are adjusted after each cut so that the cutting speed and cutting depth remain constant.

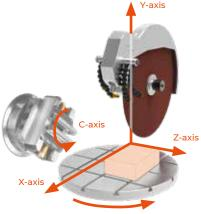


CUTTING OPTIMISATION

In order to optimise the cutting quality, the machine automatically detects local material singularities, such as hardened areas, and regulates the feed rate depending on the cutting force. When starting a new cut, the component is automatically detected and approached at reduced speed (soft start-up control). CUTTING



COORDINATE AXES



B-axis

BASIC MODULE

Qcut 600 BOT (4-AXES AND 5-AXES)

- I automatic horizontal movement (X-axis) and vertical movement (Y-Axis) up to 80 mm/sec through highly dynamic axis drives in rapid run.
 I automatic cross feed (Z-axis)
- I automatic horizontal turntable (B-axis)
- I manual control of the axes possible via joystick
- I user-friendly and visual menu navigation for easy compilation of compact program sequences with position steps and cutting modes (travel-, cut-off-, diagonal-, step- and segment cut)
 I cut-offs in a wide range of positions automatically and without
 - cut-offs in a wide range of positions automatically and without reclamping
- intuitive programming of the cutting positions by positioning the cutoff wheel directly on the component
- I automatic touch detection
- I Multi-Position Process MPP allows positioning of different components on the table simultanesously and adding into an automatic cutting process
- I any number of cutting positions can be approached in the programme e.g. for serial cuts or different approach positions
- I cutting force-related feeder regulation and soft-approach control
- I determination of cut-off wheel diameter after each cutting process and automatic control of cutting speed and cutting depth
- I variable speed
- I variable pulse-cut feed
- I touch-screen display with QATM-software control
- I an unlimited number of password-secured program sequences can be stored and updated
- I file exchange and backup via USB
- I remote service/support is available via controller (requires ISDN connection with router on site)
- I machine table Ø 600 mm made of stainless steel with longitudinal and cross T-slots
- I increased cutting capacity of the disc due to parallel guiding of the cutting disc protection
- I incl. wear ring to protect the cutting disc holder and optimal chamber illumination
- I housing in robust, powdercoated steel construction
- sliding and side door with safety lock during wheel movement
- I sliding door with large window made of scratchproof safety glass
- I cutting discs can be changed through the side door
- I water-cooled, energy efficient 15 kW-main motor integrated into the swivel arm
- automatic central lubrication (6 bar compressed air required) easy-nut for quick and easy clamping and releasing of the cutt-off wheel

Qcut 600 BOT (5-AXES) – EXTRA FEATURES

- l automatic horizontal rotation axis (C-axis)
- I rotary axis removable (placed on machine table \emptyset 600 mm)
- I rotary axis can be individually equipped (e.g. with a 3-jaw chuck or customer-specific clamping systems)

Qcut 600 BOT (4-AXES)

Machine with X/Y	Machi	
Swivel range B-axis	360°	Swivel B-axis
		Swivel C-axis

400 V/50 Hz (3Ph/N/PE) Order No.: M1831001

480 V/60 Hz (3Ph/PE) Order No.: M1831002

Qcut 600 BOT (5-AXES)

Machine with X/Y/Z/B/C-axis Swivel range 200° B-axis

el range 360°

400 V/50 Hz (3Ph/N/PE)

Order No.: M1831003

480 V/60 Hz (3Ph/PE)

Order No.: M1831004



EQUIPMENT			
WHEEL GUARD			
Equipment 1		Equipment 2	
Cut-off wheel	Ø 508 mm /20"	Cut-off wheel	Ø 610 mm /24"
Order No. A1831001		Order No.: A1831010	
	ER SYSTEMS		
Equipment 1		Equipment 2	
Recirculation cooling	unit	Belt filter system 285	
	 I integrated, mobile I multi chamber filtration I exchangeable filter fleece, filter performance up to 90% 		l incl. filter roll
	(see consumables)		
Tank	~ 170 ltr.	Tank	285 ltr.
		Filter capacity	100 ltr./min (referring emulsion)
Pump	~ 100 ltr./min	Pump	100 ltr./min
		Filter area	0.85 m ²
		Filter fleece width	710 mm
WxHxD	810 x 528 x 1113 mm	WxHxD	929 x 790 x 1745 mm
		Weight	~ 120 kg
400 V/50 Hz (3Ph/PE)		400 V/50 Hz (3Ph/PE)	
Order No.: A1831005		Order No.: A6501000	
480 V/60 Hz (3Ph/PE)		480 V/60 Hz (3Ph/PE)	
Order No.: A1831006		Order No.: A6501002	
		Connection set 285	
		I for belt filter system	s please order connection set
		Order No.: Z6501007	

OPTION

CENTRIFUGAL SEPARATOR



- I to remove coolant mist I increases quality of illumination
- I exhauster power 425 or 500 m³/h, depends on power supply

400 V/50 Hz (3Ph/PE) Order No.: A1831007 480 V/60 Hz (3Ph/PE) Order No.: A1831009

ACCESSORIES BASIC SET QCUT 600 BOT Order No.: Z1831000

LASER ALIGNMENT AID



I laser line to visualize the cutting line
 I laser class 1

Order No.: A1832004





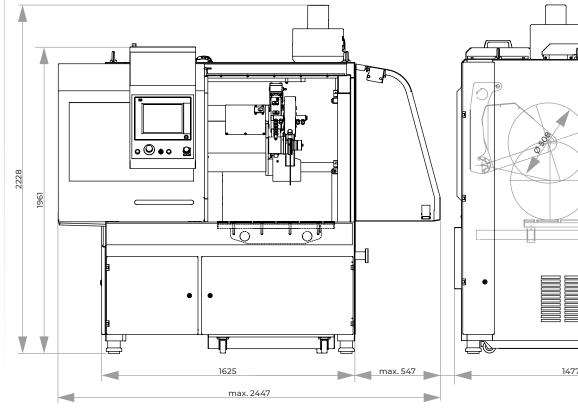
Cla

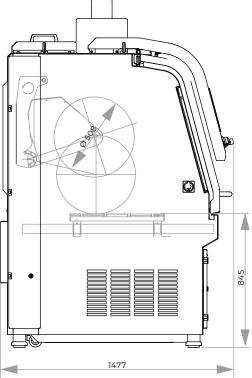
	2	(pa C-a (op B-a
Clamping example		Pre
		Tab
		T-sl
		Mo
		Cor Var
PO P	Ø 508 (610)	Pov
		Wx We
416		use * Ø ** Ø
		We with of t pos
	Travel X-axis 550	on

SPECIFICATIONS		
Cut-off wheel		Ø 508 mm/20" Ø 610 mm/24"
Max. way of cutting wheel into sample		Ø 195 mm* Ø 244 mm**
Arbour size		Ø 32 / 40 mm
X-axis automatic (horizontal movement)		550 mm
Y-axis automatic (vertical cut)		360 mm
Z-axis automatic (parallel cut)		550 mm
C-axis automatic (option)		360°
B-axis automatic		360°/200°
Precision		± 0.1 mm / ± 0.1°
Table		Ø 600 mm
T-slot		12 mm
Motor cut-off wheel		15 kW, S1-mode
Connected load		30 kVA
Variable speed		1000-2400 rpm* 1000-2000 rpm**
Power supply	1 2	400 V 50 Hz (3/N/PE) 480 V 60 Hz (3/PE)
WxHxD		~ 1640 x 2200 x 1480 mm
Weight		~ 1600 kg (depends on equipment)
use with cut-off wheel * Ø 508 mm or ** Ø 610 mm		

Ø 610 mm e offer a free consultation and execution of feasibility studies

ith your applications in CAD. Please send us STP model data the workpieces to be cut, with details of the desired cutting sitions. We simulate and check the feasibility for you on the asis of up to 5 workpieces and give further recommendations on possible clamping tools.





qatm.com

INDUSTRY CUT-OFF MACHINE QCUT 800 A



OPERATION

Touch-Screen display for the QATM-Software control is easy to read thanks to smart phone technology and even easier to operate. Compact program sequences are easy to compile and therefore enable automated program sequences. An unlimited number of passwordsecured program sequences can be updated and backed-up via USB.



The industrial wet cut-off machine Qcut 800 A meets the highest of demands on space available and possibilities for cutting with its innovative concept for design, construction and operation. A water-cooled 30 kW main motor is integrated into the swing arm and the automatic horizontal table (X-axis) and cutting wheel movement (Y-axis) can reach up to 100 mm/sec. through highly dynamic axis drives in rapid-run.

With a totally new approach with the automatic cross-feed movement (Z-axis) through the swing arm, the cutting chamber is ideally put to use.

Parallel setting of the wheel guard during vertical cutting sequences increases the cutting capacity considerably. The large front and hinged door with safety lock enable access to the machine table with longitudinal and cross T-slots. The side door allows easy and convenient change of the cut-off wheel if Z-axis is set on the hard right position. Recirculating cooling and automatic central lubrication systems are integrated into the robust welded steel construction body of the machine.



CONTROL

A wide range of cutting procedures is at your disposal for the very best cutting results. Through the combination of this unlimited range of positions, series cuts or differing cut sequences can be made into reality. The cutting process is rightly supported by controlled cut-off wheel revolutions which can be held constant through an optional wheel measurement facility. Control of the cutting speed and a soft start control serve additionally for an economical cutting feed. Manual control commands in the X-/Z-/Y-axes are also possible using an industrial joystick. The operator console can be slid either to left or the right.



TYPES OF CUT

Travel and cutting wheel offer a wide-ranging repertoire of types of cut through different combinations. In addition to the linear diagonal cut, the layer and segment-cuts are recommended for gentle cuts. The layer-cut is well-suited for cutting taller and longer objects as well as solid material. The segment-cut is especially suitable for large objects and hard materials.

MULTI-POSITION-PROCESS MPP

With the "Multi-Position-Process" (MPP) you can place multiple specimens on the table and cut them in one sequence. The teach-in function enables a simple and user-friendly setting of various cutting positions.

CUT OPTIMIZATION

In addition to the type of cut, variable pulse-cut feed can also be selected. Rhythmic pulsed feed ensures regular cooling and removal of cutting debris from the sample.

REMOTE MAINTENANCE

Using your existing broadband Internet connection, QATM provides an online fault diagnosis and operator support.

LASER ALIGNMENT AID

With line laser you can display the scheduled cut on the sample. This helps to define the exact cutting position.



BASIC MODULE

Qcut 800 A

- automatic table (X-axis) and cutting wheel movement (Y-axis) can reach up to 100 mm/sec. through highly dynamic axis drive in rapid-run
 automatic cross feed (Z-axis)
- I parallel setting of wheel guard during vertical cutting sequences increases cutting capacity
- I large cutting chamber with large T-slot table
- machine table made of stainless steel with longitudinal and cross T-slots
- I Multi-position process MPP allows positioning of different components on the table simultaneously and adding into an automatic cutting process
- easy access to cutting chamber by large sliding and side door (with safety lock during wheel movement)
- I changing of cut-off wheel through side door
- I sliding door with large window made of scratchproof safety glassI Touch-Screen display with smart-phone technology and QATM-
 - Software control
- I an unlimited number of password-secured program sequences can be stored and updated; file exchange and backup via USB
- I QATM online-diagnostics and user support available
- I smart phone optics for easy compilation of compact program sequences with position steps and cutting modes (travel-, cut-off-, diagonal-, layer- and segment cut)
- I through the combination of an arbitrary range of cutting positions, series cuts of differing cut-sequences can be made into reality
 I variable pulse-cut feed
- economical cutting feed by control of the cutting speed and soft start control
- variable speed
- I manual control of X-/Y-/Z-axis via an industrial joystick
- I incl. cutting wheel arbour with wear ring and optimum chamber illumination
- I automatic central lubrication (6 bar compressed air required)
- I water-cooled 30 kW-main motor integrated into the swivel arm
- I robust welded steel construction body of machine, powder-coated
- Easy-nut for easy change of cut-off wheel
- l e-Lab-ready

Order No.: M3510000



EQUIPMENT			
POWER SUPPLY			
Equipment 1		Equipment 2	
400 V/50 Hz (3Ph/N/PE	Ξ)	480 V/60 Hz (3Ph/PE)	
Order No.: A3510000		Order No.: A3510002	
WHEEL GUARD			
Equipment 1		Equipment 2	
Cut-off wheel	Ø 610 mm/24"	Cut-off wheel	Ø 813 mm/32"
Order No.: A3510001		auf Anfrage	
COOLING AND FILT	ER SYSTEMS		
Equipment 1		Equipment 2	
Recirculation cooling	unit	Belt filter system 285	
	 I integrated, mobile I multi chamber filtration I exchangeable filter fleece, filter performance up to 90% (see consumables) 		l incl. filter roll
Tank	~ 220 ltr.	Tank	285 ltr.
		Filter capacity	100 ltr./min (referring emulsion)
Pump	~ 100 ltr./min	Pump	100 ltr./min
		Filter area	0.85 m ²
		Filter fleece width	710 mm
WxHxD	1006 x 528 x 1253 mm	WxHxD	929 x 790 x 1745 mm
		Weight	~ 120 kg
400 V/50 Hz (3Ph/PE)		400 V/50 Hz (3Ph/PE)	
Order No.: A3510005		Order No.: A6501006	
480 V/60 Hz (3Ph/PE)		480 V/60 Hz (3Ph/PE)	
Order No.: A3510006		Order No.: A6501007	
		Connection set 285	
		l for belt filter system	please order connection set
		Order No.: Z6501006	

I to remove coolant mist

I exhauster power 425 or

500 m³/h, depends on

I Increases quality of illumination

power supply

OPTION

CENTRIFUGAL SEPARATOR



400 V/50 Hz (3Ph/PE) Order No.: A3510007 480 V/60 Hz (3Ph/PE) Order No.: A3510009

ROTATING TOOL



I tool with vertical rotary feed, parallel to wheel
I angle input via software control

on request



CUTTING - INDUSTRY CUT-OFF MACHINE - QCUT 800 A

1.64

OPTION LASER A

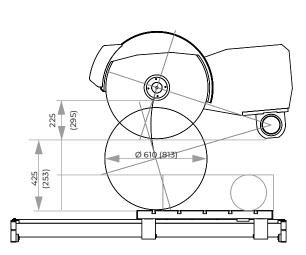
LASER ALIGNMENT AID

I laser line to visualize the cutting line I laser class 1

Order No.: A3510004

ACCESSORIES

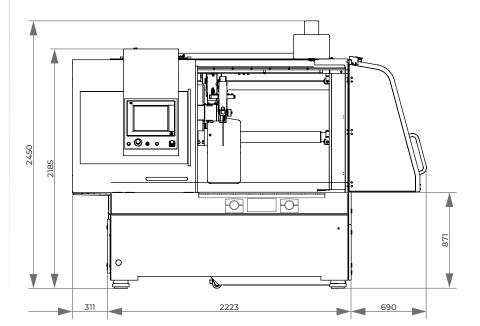
BASIC SET QCUT 800 A Order No.: Z3510000

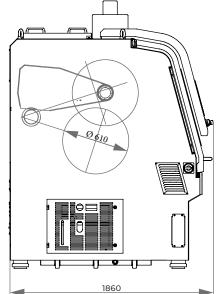


Verfahrweg X-Achse 700

SPECIFICATIONS		
Cut-off wheel	1 2	Ø 610 mm/24" * Ø 813 mm/32" **
Max. cutting capacity		Ø 225 mm* / Ø 295 mm**
Arbour size		Ø 32 + 40 mm
Vertical movement		450 mm
Horizontal movement		700 mm
Speed rate		0.001 - 50 mm/sec
Z-axis automatic		700 mm
Precision		0.1 mm
Table WxD		1150 x 800 mm
T-slot		12 mm
Motor cut-off wheel		30 kW, S1-mode
Connected load		50 kVA
Variable speed		1000-2000 rpm* 1000-1500 rpm**
Power supply	1 2	400 V/50 Hz (3Ph/N/PE) 480 480 V/60 Hz (3Ph/PE)
WxHxD		~ 2223 x 2185 x 1860 mm
Weight		~ 3500 kg (depends on equipment)
use with cut-off wheel		

use with cut-off whee * Ø 610 mm or ** Ø 813 mm







CUTTING ACCESSORIES EASY-CLAMPING BASE





Easy-clamping base M



Easy-clamping base L



Easy-clamping base XL

QUICK, FLEXIBLE AND COPLANAR

The unique Easy-clamping base serves as a quick clamping station for a variety of vices and extensions blocks.

Fixing, adjusting and removing to machine tables with t-slots is done in a few seconds by turning just a single screw.



Μ

EASY-CLAMPING SYSTEM

Clamping tools with this logo can be used in combination with our Easy-clamping system. Where appropriate, the suitable Easy-clamping base M, L or XL is specified.

EASY-CLAMPING BASE	М	L	XL
Qcut 250 M			
Brillant 220			
Qcut 250 A			
Brillant 230			
Qcut 350 A			
Brillant 255			
Qcut 400 A			
Qcut 500 A			
Qcut 600 A/BOT			
Qcut 800 A		*	

* * only conditionally recommended

MACHINE TABLE

All recent QATM machine tables are standardly equipped with t-slots (retrofitting possible).

OPERATION

The flexible modular system of combining rotating and clamping with standard clamping elements saves from difficult and painstaking mounting of clamping tools into t-slots. Therefore the Easy-clamping system is a great benefit for your everyday work.

BENEFITS

- I quick adaption
- I modular clamping system for various combinations
- I use with standard clamping systems





Change of preassembled Easy-clamping bases

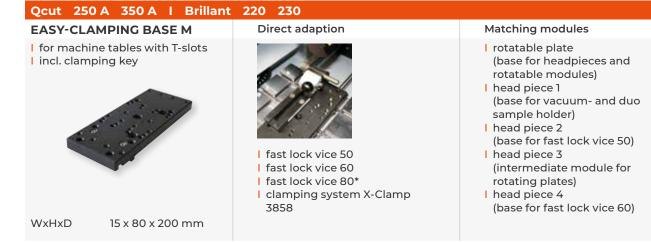




Flexible by rotating and clamping elements

qatm.com





Order No.: Z2236008

* not suitable for Brillant 220

* only conditionally recommended

Qcut250 M350 A400 A500 A600 A/BOT800 A*IBrillant230255EASY-CLAMPINC BASE LI for machine tables with T-slotsI incl. clamping keyImage: Colspan="4">Image: Colspan="4">Matching modulesI incl. clamping keyImage: Colspan="4">Image: Colspan="4">Image: Colspan="4">Matching modulesI for machine tables with T-slotsImage: Colspan="4">Image: Colspan="4">Matching modulesI incl. clamping keyImage: Colspan="4">Image: Colspan="4">Image: Colspan="4">Matching modulesI for machine tables with T-slotsImage: Colspan="4">Image: Colspan="4">Image: Colspan="4">Matching modulesI for machine tables with T-slotsImage: Colspan="4">Image: Colspan="4">Image: Colspan="4">Matching modulesI for machine tables with T-slotsImage: Colspan="4">Image: Colspan="4">Image: Colspan="4">Image: Colspan="4">Image: Colspan="4">Matching modulesI incl. clamping keyImage: Colspan="4">Image: Colspan="4">Image: Colspan="4">Image: Colspan="4">Image: Colspan="4">Image: Colspan="4">Image: Colspan="4">Image: Colspan="4">Matching modulesI head pieceImage: Colspan="4">Image: Colspan="4"I fost lock vice 60Image			
 I for machine tables with T-slots incl. clamping key I fast lock vice 60 I fast lock vice 60 I fast lock vice 80 I adapter for universal vices: V-block plate, system height adapter, guide bar with sliding carriage and V-groove block WxHxD 20 x 80 x 245mm 	Qcut 250 M 350 A 400 A 50	00 A 600 A/BOT 800 A* I Brillan	it 230 255
 I incl. clamping key I incl. clamping key I incl. clamping key I fast lock vice 60 I fast lock vice 60 I fast lock vice 80 I fast lock vice 80 I dapter for universal vices: V-block plate, system height adapter, guide bar with sliding carriage and V-groove block WxHxD 20 x 80 x 245mm 	EASY-CLAMPING BASE L	Direct adaption	Matching modules
	I incl. clamping key	 I fast lock vice 80 I adapter for universal vices: V-block plate, system height adapter, guide bar with sliding 	 (base for headpieces and rotatable modules) I head piece 1 (base for vacuum- and duo sample holder) I head piece 2 (base for fast lock vice 50) I head piece 3 (intermediate module for rotating plates) I head piece 4
Order No.: Z2236011			
	Order No.: Z2236011		

Qcut 500 A 600 A/BOT 800 A				
EASY-CLAMPING BASE XL	Direct adaption			
 for machine tables with T-slots incl. clamping key 	I guide bar with sliding carriage 400 set (base for universal vice Mono 132 and chain clamping vice) I universal power clamp 100/380			
WxHxD 20 x 100 x 400 mm				
Order No.: Z2236026				

CUTTING


CUTTING ACCESSORIES

EASY-CLAMPING MODULES



ROTATABLE PLATE

The rotatable plate is an intermediate module for angle adjustment with 15°-increments and a precision of 1/2°. The fitting head piece is easily to adapt to the clamping element by a quick holding fixture.



Extension of the pivotal dimension by several rotatable plates

SWIVELING, ROTATING, CLAMPING

Various Easy-clamping modules are a great benefit for your everyday work. The proved fast lock vices combined with the Easy-clamping modules serve as a quick clamping station for a variety of vices and extensions blocks. Changing of configured clamping vices with Easy-clamping bases is as fast than ever.

CLAMPING MODULES XL

Clamping of large components in large machines requires a very firm clamping tool. Therefore, the modules for the Easy-clamping system XL are a particularly strong. They can be built up only with power clamp 100/380 and the guide bar for universal vice Mono 132 and chain clamping vice.



Guide bar with universal vice



Guide bar with chain clamping vice



Universal power clamp 100/380

1.67

e



(M) (L)

MODULES FOR EASY-CLAMPING BASE M AND L

ROTATABLE PLATE



- I quick holding fixture for quick and easy changing the head piece I incl. clamping key

MATCHING MODULES

Angle precision	1/2°
Increments	15°


Order No.: Z2236005

2	9

Vacuum-sample holder

н	EAD PIECE 1

Duo-sample holder



Fast lock vice 50



Swivel unit with fast lock vice 50

	1	



Order No.: Z2236006

```
HEAD PIECE 2
```



```
I base for fast lock vice 50 and customized solutions
```

Order No.: Z2236007

(M) (L) **HEAD PIECE 3** I intermediate module with angle 90° for adapting an additional rotatable plate I with additional rotatable plate adaption for swiveling unit with fast lock vice 50 and 60

Order No.: Z2236016

(M) (L)

I Head oiece I (base for vacuum- und Duo-sample holder)

- I Head piece 2 (base for fast lock vice 50)
- I Head piece 3 (intermediate module for rotatable plates)
- I Head piece 4 (base for fast lock vice60)

I base for vacuum-/Duo-sample holder

I Swiveling prism 60 and 100

(M)(L)

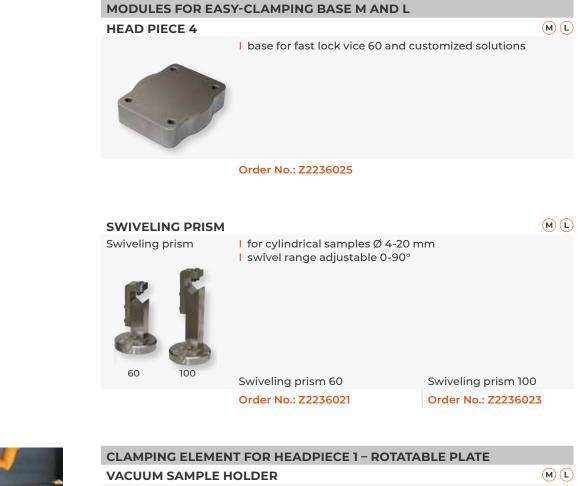
(M)(L)









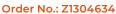


I for object slides and unclampable samples



For microscope slide 28 x 48 mm Order No.: Z2236002

Vacuum pump 230 V/50 Hz (1Ph/N/PE) Order No.: Z1304600 110 V/60 Hz (1Ph/N/PE)





CUTTING - CUTTING ACCESSORIES - EASY-CLAMPING MODULES



(L)

CLAMPING ELEMENT FOR HEADPIECE 3 – 2 ROTATABLE PLATES (M) (L) SWIVEL UNIT VICE Base for fast lock vice 50 Base for fast lock vice60 Order No.: Z2236017 Order No.: Z2236018 MODULES FOR EASY-CLAMPING BASE L (L) SYSTEM-HEIGHT ADAPTER 50 I multiple mountable I base for fast lock vice 80 I extension with V-block plate 40 for universal vices I incl. set of center bolts Construction height 50 mm Order No.: Z1304631 Mounting example (L) V-BLOCK PLATE 40 I base for universal vices I for Easy-clamping base L (please order set of center bolts) I also usable without Easy-clamping base, incl. fasteners Construction height 40 mm 12 mm T-slot Order No.: Z1304624 Universal vice Piccolo ACCESSORIES



Universal vice Mono center bolts

Order No.: Z2236013

qatm.com

I for mounting to Easy-clamping base or height-adapter

1.70

EASY-CLAMPING MODULES

SET OF CENTER BOLTS



ACCESSORIES

GUIDE BAR WITH SLIDING CARRIAGE AND V-GROOVE BLOCK



- I base for Universal vices Mono
- I for clamping crankshafts, camshafts
- I bar 280 mm, with sliding carriage, V-groove block
- I incl. fasteners for T-slot 12 mm



VERTICAL VICE

Order No.: Z1350001



(M)

(M)

- I for clamping of delicate, thin specimens
- I integrated Easy-clamping base M or L
- I incl. adjustable stop

Vertical Vice single



Order No.: Z2236009

Order No.: Z2236019

clamped after cutting

Vertical Vice double I detached segment is still

with Easy-clamping base M with Easy-clamping base M Order No.: Z2236010 with Easy-clamping base L with Easy-clamping base L Order No.: Z2236020



SCREW CLAMPING SYSTEM



I for longitudinal cut of screws I tool mounting with Easy-Clamping Base M (medium) I Easy-Clamping Base M is already completely integrated I for Ø outer thread 4 - 12 mm I HxWxD 95 x 85 x 200 mm I incl. clamping key

Order No.: Z1304643



1.71

(L)

qatm.com



(XL)



ACCESSORIES

UNIVERSAL-POWER CLAMPING SYSTEM 100/380



I integrated mechanical-hydraulic power I with standard clamping jaws plane/grooved, h 34 mm I incl. fasteners for T-slot nuts 12 mm and hand crank

Clamping width	0-205 mm
Max. clamp force	25 kN
Weight	18.5 kg
WxHxD	100 x 104 x 466 mm
0	

Order No.: Z2234015

UNIVERSAL-POWER CLAMPING SYSTEM 100/540





I integrated mechanical-hydraulic power I incl. fasteners for T-slot nuts 12 mm

	Clamping width	0-365 mm
ß	Max. clamp force	25 kN
	Weight	26.3 kg
	WxHxD	100 x 104 x 625 mm

Order No.: Z2234016



V-GROOVE JAW



I horizontal V-groove I combinable with flat jaw h 80 mm I incl. fixing screws

WxH 100 x 80 mm for clamping round Ø 10-100 mm material Order No.: Z2234018





ANGLE DRIVE

I crank with top operation

FLAT JAW/H 80 MM



I grooved tightening surface I for clamping parallel specimens I combinable with V-groove jaw I incl. fixing screws

WxH Order No.: Z2234017

Order No.: Z2234019

100 x 80 mm

Older No.. 222340

1.72

qatm.com

CUTTING ACCESSORIES FAST LOCK VICES

Brillant 220

FAST LOCK VICE 50



I with manual force amplification I incl. accessories

35 x 25 mm

e M L	direct adaption head piece 2, swivel unit head piece 2, swivel unit	Jaws WxH T-slot
Clamp	oing range 50 mm	Clamping r
l leve	r left	l lever left
Order	No.: Z2270002	Order No.: 2

8 mm ange 100 mm Order No.: Z2270003 l lever right Order No.: Z2270001

V-groove jaw round materials Ø 1-35 mm Order No.: 02270011

Order No.: Z2270000

l lever right

Qcut 250 A 350 A 400 A I Brillant 220 230 255

FAST LOCK VICE 60



head piece 4, swivel unit

with force memory system
horizontal fixation of round
materials

60 x 32 mm Jaws WxH HxD 54 x 195 mm Clamping range 120 mm l lever left Order No.: Z2235002 I lever right Order No.: Z2235001

V-groove jaw round materials Ø 2-35 mm Order No.: 02235013





Qcut 250 N	4 250 A	350 A	400 A	500 A	600 A/BC	T 800 A		Brillant	230	255
FAST LOCK	VICE 80									
. Internet		•			e memory s al fixation of		terial	S		
M direct a L direct a height a			-	Jaws WxF	80 x	35 mm				
amping ran	ge 100 mm	n	(Clamping range 150 mm			Clam	ping ra	ange 250 mm	
									-	ut 250 M, 250 A, illant 230
хD	71 x 203	mm	H	HxD	71 x 2	.53 mm		HxD		71 x 353 mm
lever left			1	lever left				l leve	r left	
Order No.: Z2	231001		(Order No.	: Z2231002			Order	No.: Z	2231020
lever right			l lever right							
Order No.: Z2231003		(Order No.	: Z2231004			Order	No.: Z	2231021	
			``	V-aroove	iaw					



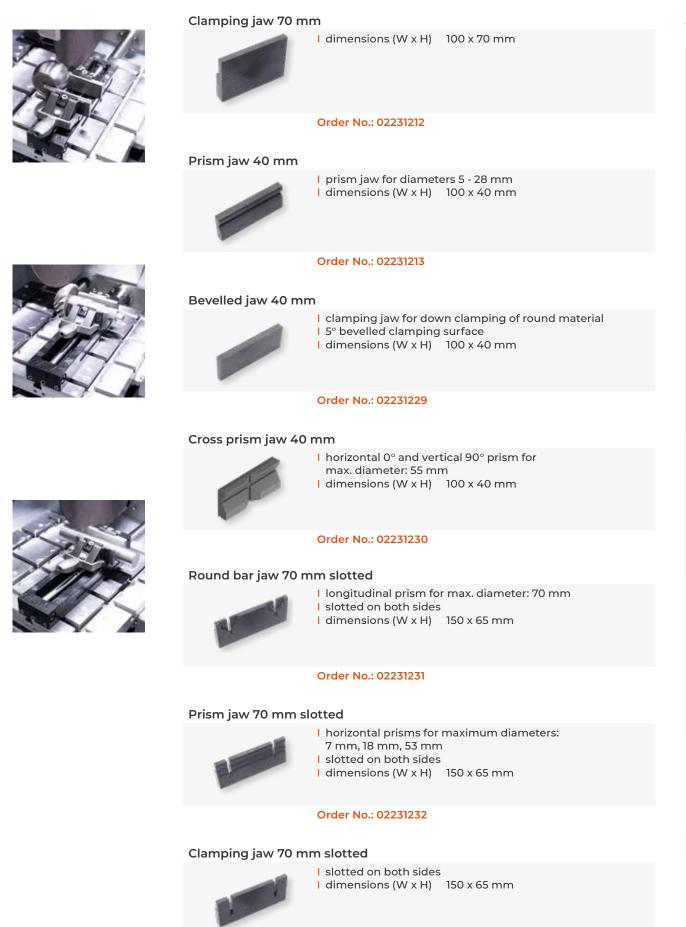
V-groove jaw round materials Ø 2-40 mm Order No.: 02231016

Qcut 250 M 250 A 350 A 400 A 500 A 600 A/BOT 800 A I Brillant 230 255

QTOOL 80







1.75

FAST LOCK VICES

CUTTING ACCESSORIES

CUTTING

Order No.: 02231233

qatm.com



Qcut 400 A 500 A 600 A/BOT 800 A



ROTATING PLATE 2X 60° I manual rotation of clamping tool I manual horizontal move on machine table

Clamping range Swivel range Order No.: Z1304560 100 mm +/- 60°





CUTTING ACCESSORIES

CROSS VICES, EXPANSION CLAMPING DEVICE



CROSS VICE

- I especially suitable for samples which contract during cutting process by material tension: the samples are pulled apart by the transversely exciting jaws
- I for parallel clamping of round and rectangular samples, particular for longitudinal cutting through hardened materials
- I excentric clamping arrangement allows rapid changing of samples

Qcut	250 M	250 A	350 A
Brillar	nt 230	255	
CROS	S VICE 5	0/100	
			counter ho



counter holder adjustable

WxH	50 x 50 mm
Round materials	Ø max. 60 mm
Clamping range	max. 100 mm
Incl. accessories	T-slot 12 mm
Order No.: Z1340010	

Qcut	500 A	600 A,	/вот	800 A		
CROSS VICE 80/150						
	a la		I coun	ter holder adjustable		
WxH			80 x 50	0 mm		
Round	material	s	Ø max	. 90 mm		
Clamp	ing range	e	max. 1	50 mm		
Incl. ac	cessorie	S	T-slot 1	l2 mm		
O und a un						

Order No.: Z1340001

Brillant 255*	
CROSS VICE 80/100	
	I counter holder adjustable
WxH	80 x 50 mm
Round materials	Ø max. 90 mm
Clamping range	max. 100 mm
Incl. accessories	T-slot 12 mm
Order No.: Z1340000	
* on request	
Qcut 400 A 500 A	600 A/BOT 800 A

Qcut 400 A 500 A 600 A/BOT 800 A

Brillant 255 EXPANSION CLAMPING DEVICE Ito release material tension of cylindrical, hollow workpieces Inner sample-Ø 55-120 mm Adjustment* ~ 10 mm

* extendable by exchange of cylindrical pins

Order No.: Z1304636





CUTTING ACCESSORIES ANGLE VICES

Qcut 250 A 350 A 40 Brillant 230 255	00 A 500 A 600 A/BOT 800 A	Qcut 250 A 350 A Brillant 230 255	400 A 500 A 600 A/BOT 800 A 5
ANGLE VICE 60		ROTATING VICE 6	0
	 vertically centered, stainless 2x plain jaws 		 I horizontally centered, stainless I 2x plain jaws
Sample-Ø	max. 60 mm with V-groove jaw	Sample-Ø	max. 60 mm with V-groove jaw
Clamping range	55 mm	Clamping range	55 mm
Rotatable	270°	Swivel range	90°
Incl. accessories	T-slot 12 mm	Incl. accessories	T-slot 12 mm
Order No.: Z1304001		Order No.: Z1304002	1
V-GROOVE JAW		V-GROOVE JAW	

Round materials

Ø 10-60 mm Order No.: 01304008

Order No.: Z1304002
V-GROOVE JAW
Round materials
Order No.: 01304008

Ø 10-60 mm

Brillant 255	
ANGLE VICE 80	
	 vertically centered, stainless 2x plain jaws
Sample-Ø	max. 60 mm with V-groove jaw
Clamping range	70 mm
Rotatable	270°
Incl. accessories	T-slot 12 mm
Order No.: Z1302000	

Qcut 400 A 500 A 600 A/BOT 800 A

V-GROOVE JAW

Round materials

Order No.: 01302016

Ø 10-60 mm



CUTTING ACCESSORIES

CLAMPING SYSTEMS

Qcut 400 A 500 A 600 A/BOT 800 A I Brillant 255

BASIC MODULE

UNIVERSAL POWER CLAMPING SYSTEM LC 90



l easy and safe clamping of various workpiecesl various clamping jaws available

- I up to 28 kN tension with modest effort through mechanical power transmission
- I adjustable clamping force (11 settings)
- I incl. fasteners for t-slot nuts 12 mm and hand crank

Order No.: Z2234001

ACCESSORIES

CLAMPING JAWS

Carrier jaws LC 90



- 1 pair, base for V-groove jaw and flat jaw 100
 easy fastening with just one screw
- I made of high-strength aluminium with ceramic coating

V-groove jaw 100



I 1 piece, combinable with flat jaw 100

- I rotatable jaw (casehardened steel)
- I jaw size (WxH) 100 x 70 mm
- I two horizontal V-grooves I for clamping round material between Ø 10 and 100 mm
- l incl. fixing screw

Order No.: Z2234003

Spannbacke glatt 100



- I 1 piece, combinable with
- flat jaw 100 I flat tightening surface
- I for clamping parallel specimens

Order No.: Z2234005

Order No.: Z2234004



ACCESSORIES QUICK-CHANGING DEVICE

| 1 pair



- I quick and easy connection of modules by using pull-down-studs
- for fixation of
- step jaw 100 - clamping system
- X-Clamp 100 - customized clamping
- solutions

Order No.: Z2234009

STEP JAW 100



- | 1 pair
- I clamping of parallel workpieces
- application of clamping force via basic module LC 90
- l 180° rotatable
- I use only with quick changing device

Order No.: Z2234008

CLAMPING SYSTEM X-CLAMP 100





| 1 pair

- I individual and safe clamping of various specimen shapes and sizes with spring suspended stainless steel plungers
- I perfect form fit with minimal effort
- I time-saving
- I use only with quick-changing device
- I incl. torque wrench and fixing screws

Order No.: Z2234002

BASE 90°



I for installing the basic module LC 90 in side position 90° I incl. fixing material for T-slot nut DIN 650 12 mm

SUPPORT MODULE



- | 1 piece
 - I for supporting long workpieces
 - I reducing of vibrations
 - I spring suspended plungers fit tightly to the specimen
- I fixation of plungers
- I supplementary fixation of workpiece from above possible with universal vice quick and easy connection
- of modules by using pulldown studs

Order No.: Z1350023

Order No.: Z2234006

CUSTOMIZED CLAMPING JAWS





on request

I QATM-service: send us your drawing (DXF or DWG-file) or fotos of your workpiece.

We will design your individually optimized clamping vice.



Qcut 250 M 250 A 350 A I Brillant 220 230

BASIC MODULE

CLAMPING SYSTEM X-CLAMP 3858



M direct adaption



- I individual and safe clamping of various smaller specimen shapes and sizes with spring suspended stainless steel plungers
- I perfect form fit with minimal effort

I time-saving

I incl. torque wrench

Plunger area WxH	23 x 20 mm
Plunger stroke	12 mm
Max. clamping width	118 mm
Order No. 7227 (010	

Order No.: Z2234010

ACCESSORIES

BASE FOR CLAMPING SYSTEM X-CLAMP 3858





I incl. fixing material I for fixation with T-slot nut 8 mm

Order No.: Z2234012

I incl. fixing material I for fixation with T-slot nut 12 mm

Order No.: Z2234011



UNIVERSAL VICES

Qcut 250 M 250 A 350 A I Brillant 220 230

UNIVERSAL VICE PICCOLO 54



V-block plate 40

Order No.: Z1350008

Order No.: Z1350012

I incl. handle

Working radius	54 mm
Clamping height	-15-58 mm
Clamping force	6.5 kN
Fixing screws	M 8 x 25
T-slot nut stainless	M 8 x 12

UNIVERSAL VICE PICCOLO 100



I incl. handle

Working radius	100 mm
Clamping height	-40-90 mm
Clamping force	4.2 kN
Fixing screws	M 8 x 25
T-slot nut stainless	M 8 x 12

suitcase set Universal vice Piccolo 54



- I 2x universal vice Piccolo 54
- I 2x height adapter Piccolo
- I 1x handle Piccolo
- I 1x clamping arm extension
- I 3x standard clamping shoe
- I 1x piece clamping shoe traverse bridge
- I 1x clamping shoe longitudinal bridge
- I 1x clamping shoe traverse V-shoe
- I 1x clamping shoe longitudinal V-shoe
- I 4x T-slot nuts stainless M 8 x 12
- 4x fixing screws M 8 x 25

Order No.: Z1350010

suitcase set

Qcut 250 M 250 A 350 A 400 A 500 A 600 A/BOT 800 A I Brillant 230 255

UNIVERSAL VICE MONO 61



Order No.: Z1350002



I incl. handle

Working radius	61 mm
Clamping height	-8-102 mm
Clamping force	12 kN
Fixing screws	M 10 x 32
T-slot nut stainless	M 10 x 12



| 2x universal vice Mono 61

- I 2x height adapter Mono
- I 1x handle Mono
- I 1x clamping arm extension
- 3x standard clamping shoe
- I 1x clamping shoe traverse bridge
- I 1x clamping shoe longitudinal bridge
- I 1x clamping shoe traverse V-shoe
- I 1x clamping shoe longitudinal V-shoe
- 4x T-slot nuts stainless M 8 x 12
- 4x fixing screws M 8 x 25

Order No.: Z1350004



Working radius	132 mm
Clamping height	-43-155 mm
Clamping force	8 kN
Fixing screws	M 10 x 32
T-slot nut stainless	M 10 x 12

1.82

qatm.com



Qcut 250 M 250 A 350 A 400 A 500 A 600 A/BOT 800 A I Brillant 230 255

UNIVERSAL VICE DUO



I for clamping and lifting I with 2 changeable clamping arms I incl. handle

Working radius	46-91 mm
Clamping height	0-129 mm
Lifting height	4-142 mm
Clamping force	11 kN
Fixing screw	M 10 x 32
T-slot nut stainless	M 10 x 12

I for clamping of big parts I 1x universal vice Mono I 1x chain (length 1m) I 1x hooking block for chain

Clamping force

Fixing screw DIN 912

2x T-slot nut stainless

Fixing screw

Order No.: Z1350005

CHAIN CLAMPING VICE



e XL guide bar 400

Order No.: Z1350006

ACCESSORIES **CLAMPING SHOES**

CLAMPING SHOES		FIXATION Fixing screw	
I for all universal vices		I for universal vice Picc	olo
	Longitudinal V-shoe		Me
	Order No.: 92005796	Long and Long and Long	Orc
		and the second se	ΜB
			Orc
			М1
	Traverse V-shoe		Orc
	Order No.: 92005797		
		I for universal vice Mon	o, Dı
A CONTRACTOR			М1
	Longitudinal bridge		Orc
11 openin	Order No.: 92005799		
		T-slot nut stainless*	
			Me
	Traverse bridge		Orc
	Order No.: 92005800		Μ٤
			Orc
			Μð
	Standard clamping shoe		Orc
	Order No.: 92005798		М1
			Orc

FIXATION

-	N
NAME OF TAXABLE PARTY.	C
	Ν
	C

M 6 x 25 Order No.: Z1304591 M 8 x 25 Order No.: 95003169 M 10 x 25 Order No.: 95003170

ono, Duo, chain clamping system M 10 x 32 Order No.: 95003168

16 kN

M 10 x 32

M 10 x 25

M 10 x 12



M 6 x 8 Order No.: 91001157 M 8 x 10 Order No.: 91001161 M 8 x 12 Order No.: 91001159 M 10 x 12 Order No.: 91001158

* other sizes on request



ACCESSORIES HEIGHT ADAPTER PICCOLO



Construction height	60 mm
Fixing screw	M 8 x 25
T-slot nut, stainless	M 8 x 12

Order No.: Z1350007

CLAMPING ARM EXTENSION



I for Piccolo 54 and Mono 61		
Extension	90 mm	
Clamping shoe	Standard	

Order No.: 95003172

HÖHENUNTERSATZ MONO



Construction
height74 mmFixing screwM 10 x 32T-slot nut,
stainlessM 10 x 12

Order No.: Z1350003

PAIR OF V-BLOCKS

Angle	90°
for samples	Ø 5-50 mm
DxW	50 x 150 mm

Order No.: 92005805

CUSTOMIZED CLAMPING TOOLS

Different types of tasks and conditions constitute diverse demands on clamping tools and cutting equipment. The construction of our machines gives us the opportunity to design and manufacture custommade solutions for special dimensions. QATM has already successfully developed special clamping tools for complicated cutting movements or geometries.

Guide bar 400 Set





2. MOUNTING



CONTENT MOUNTING

HOT MOUNTING PRESSES		PAGE
Opal 410	Hot mounting press	2.5
Qpress 50	Modular hot mounting press	2.8
Opal 480	Hot mounting press	2.13
UV MOUNTING DEVICE		
Qmount	UV mounting device	2.16



Opal 410



Qpress 50-2



Qpress 50-4



Opal 480



Qmount



MOUNTING - EXPLANATIONS ARTICLE – FUNCTION – EQUIPMENT

EQUIPMENT

The complete device consists of a basic module and its equipment. When compiling a complete unit, the selection of the respective equipment is required.

A device thus consists of several article numbers. The numbering in the ,Specifications' correspond to the equipment.

OPTION

Options if desired, have to be selected in ordering equipment. They can not be easily retrofitted.

ACCESSORIES

Accessories can be selected independently of the ordering equipment.



ECO FUNCTION

The device is supported by an Eco function, such as to reduce water consumption.



An e-Lab-ready device can be connected to a PC with a network. Preparation procedures are thus reproducible and interchangeable.

MADE IN GERMANY

All components used by us, as well as the construction design correspond to the normal device requirements for industry in Germany and EC Safety Regulations.

The units are finished in service friendly modular construction. Technical changes reserved. Molds are also available in inch sizes.

HOT MOUNTING PRESS OPAL 410





SIMPLE OPERATION

The bayonet connection enables easy loosening and swinging to the side. Externally accessible closure components are PTFEcoated. After pressing the start key, the fully automatic program is executed with the preselected parameters. The parameters can be changed and adjusted during the mounting process.

The Opal 410 is a fully hydraulic, water cooled hot mounting press for mounting samples before polishing. The process sequence is executed automatically. Mould assemblies can be exchanged quickly and without tools. The robust aluminium construction is powder coated. With its solid construction and QATM hydraulic system, the operating noise of the machine is minimized.



HEATING

Our high-power heating system gives a very short warm-up time.

MOULD ASSEMBLIES

Our comprehensive selection of mould assemblies from Ø 25.2 - 40 mm enables optimum mounting of your sample. Two mounts can be produced simultaneously with the use of a spacer.

ELECTRONIC CONTROL

With its clear LCD operation panel you can easily control the hot mounting press.



COOLING WITH WATER-SAVING FUNCTION

The mounting process is either cooled with continuous or pulsed water flow. Thereby, a considerably lower water consumption can be achieved by pulsed cooling.

PRESSURE CONTROL

Besides the standard operation, you can choose between six pressures depending on sample diameter.





BASIC MODULE

OPAL 410

I automatic hot mounting press

- I fully hydraulic operation with automatic water cooling (with water saving function)
- I bayonet closure system
- I computer controlled
- I easy change of mould assemblies
- I aluminium case, powder coated

Order No.: M0770000

EQUIPMENT

POWER SUPPLY Equipment 1 230 V/50 Hz (1Ph/N/PE) Order No.: A0770000

Equipment 2 110 V/60 Hz (1Ph/N/PE) Order No.: A0770001

ACCESSORIES **COOLING UNIT**

Recirculation unit



Cooling	0.81 kW	Cooling
Motor	0.6 kW	Motor
Flow pressure	2.8 bar	Flow pre
Tank	6 ltr.	Tank
WxHxD	440 x 345 x 565mm	
230 V/50 Hz (1Ph/N/PE	:)	230 V/50
Order No.: 20730007		Order N
110 V/60 Hz (1Ph/N/PE)		110 V/60
Order No.: Z0730008		Order N

l extern

System cooling unit

	I integrated in drawer
ing	0.81 kW
or	0.6 kW
pressure	2.8 bar
	6 ltr.
//50 Hz (1Ph/N/PE)	
er No.: A5810171	
/60 Hz (1Ph/N/PE)	
er No.: A5810172	

INSERTS

Mould assemblies



Ø 25.2 mm (appr. 1") Ø 30 mm Ø 32 mm Ø 31.75 mm (1¼") Ø 38 mm (appr. 1½") Ø 40 mm

I.	cylinder, upper an	d lower
	ram	

without	with
chamfer	chamfer
Order No.:	Order No.:
Z0770101	Z0770107
Z0770102	Z0770108
Z0770103	Z0770109
Z0770104	Z0770110
Z0770105	Z0770111
Z0770106	Z0770112

Spacer



without	with
Order No.:	Order No.:
00702113	00702135
00702114	00702136
00702115	00702137
00702141	00702142
00702116	00702124
00702117	00702139
	chamfer Order No.: 00702113 00702114 00702115 00702141 00702116

I for double mounts



ACCESSORIES

CONNECTION SET OPAL 410

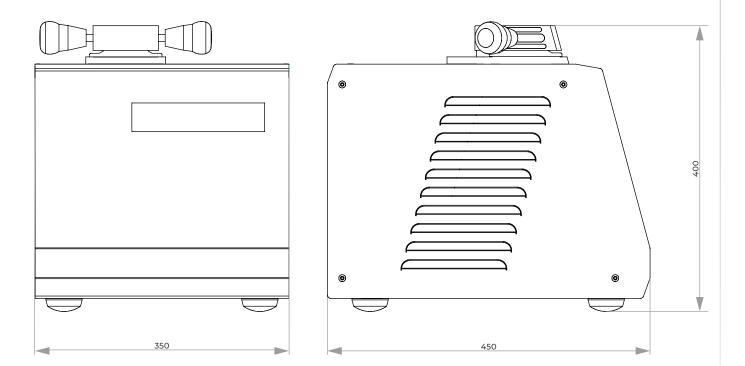
2x pressure tube

Adapter

for 3⁄4" Order No.: 20730003

R 1/2"; 2 m long

SPECIFICATIONS Ø 25.2-40 mm Mould Connected load 3.1 kVA 230 V/50 Hz (1Ph/N/PE) Power supply 1 110 V/60 Hz (1Ph/N/PE) 2 Heating 4 x 500 Watt Temperature range 20-200 °C Heating time variable / 0-30 min Cooling time variable / 0-30 min up to 450 bar Max. pressure depending on mould WxHxD ~ 350 x 400 x 450 mm Weight 40 kg





MODULAR HOT MOUNTING PRESS QPRESS 50



The Qpress 50 is a modular hot mounting press for fast and simultaneously independent mounting of different materialographic specimens. Due to its modularity the Qpress 50 can be configured ideally to the specific customer's needs; e.g. the specimens can differ in size and material.

FAST MOUNTING CYCLE

The Qpress 50 is designed for fast mounting including a pre-heat function and safes significantly time compared to other hot mounting presses.

MODULAR DESIGN

The basic unit, consisting of control and pressing unit, can be extended as required by 1 additional pressing unit Qp 50 (Qpress 50-2) or by 1-3 additional pressing units Qp 50 (Qpress 50-4). These units are separated from the basic unit and can also be added later. This allows to generate samples of up to 4 different diameters simultaneously in one modular device.

The 7" touch screen with intuitive software contains user account management, pre-installed recipes and user-defined maintenance tasks and more. The device combines fast mounting and high energy efficiency in a robust powder-coated steel case.



IMPROVED SLIDING CLOSURE

For easy operation a single-hand closure system has been evolved. By closing the sliding closure with suction nozzle, excess granulate is transported into a detachable shelf (dirt trap). The closure can be lifted up to clean the upper ram easily. Secure closure is given by self-locking under pressure.



USER SAFTEY

An integrated exhaust device (Dust Guard) protects the operator from inhaling expired fine dust during filling the moulds with mounting resin.



EASY TO OPERATE

The multi-functional button indicates the selected mounting unit, the operation state of the pressing unit and facilitates the operation of the whole unit. The 7" touch display with control software consists of pre-installed mounting methods, consumables and offers the storage of more than 200 user-defined mounting methods. The user account management can be used to set different user accounts with diverse access and operator limits. In addition to that, user-defined maintenance tasks and cooling modes can be edited.





Basic unit



Qpress 50-2 -Basic unit with 1 additional pressing units Qp 50



Qpress 50-4 -Basic unit with 2 additional pressing units Qp 50

BASIC MODULE

Qpress 50

- I modular hot mounting press I basic unit with hydraulic mounting press and
- control interface for modular extension
- I fast mounting with low power consumption
 I proven one-hand closure system with integrated dirt trap (granular shelf to collect excess granulate) and suction nozzle
- I Dust Guard: removal of fine dust during filling of mold
- 7" touch display with innovative control softwarehigh flexibility due to customized
 - preheating function
 - cooling modes
- maintenance tasks
- I user accounts with definable access rights
- I robust steel construction, powder coated

Qpress 50-2

- I basic unit, consisting of control- and integrated pressing unit
- l extendable with 1 additional pressing unit Qp 50 (max. 2 moulds totally)

200-240 V, 50/60 Hz (1Ph/N/PE)

Order No.: M0800004

100-120 V, 50/60 Hz (1Ph/N/PE)

Order No.: M0800005

Qpress 50-4

- I basic unit, consisting of control- and integrated pressing unit
- l extendable with up to 3 additional pressing units Qp 50

(max. up to 4 moulds totally)

200-240 V, 50/60 Hz (1Ph/N/PE)

Order No.: M0800002

100-120 V, 50/60 Hz (1Ph/N/PE)

Order No.: M0800003



ACCESSORIES

PRESSING UNIT Qp 50

I additional pressing unit for basic unitI mould assemblies available in 6 different sizesI with sliding closure

Equipment 1 200-240 V, 50/60 Hz (1Ph/N/PE) Order No.: A0800011 Equipment 2 100-120 V, 50/60 Hz (1Ph/N/PE) Order No.: A0800012 2.9

qatm.com



ACCESSORIES

MOULD ASSEMBLY

I cylinder, upper and lower ram

1		Equipment 1		Equipment 2	
-		200-240 V, 50/6	0 Hz (1Ph/N/PE)	100-20 V, 50/60	Hz (1Ph/N/PE)
	Mould size	without chamfer	with chamfer	without chamfer	with chamfer
		Order No.:	Order No.:	Order No.:	Order No.:
	Ø 25.2 mm (~1")	A0800210	A0800220	A0800110	A0800120
	Ø 30 mm	A0800211	A0800221	A0800113	A0800123
	Ø 1¼" (~32 mm)	A0800213	A0800223	A0800111	A0800121
	Ø 1½" (~38 mm)	A0800214	A0800224	A0800114	A0800124
	Ø 40 mm	A0800215	A0800225	A0800115	A0800125
	Ø 50 mm	A0800216	A0800226	A0800116	A0800126

VACUUM CLEANER Qpress 50



extern

CONNECTION SET Qpress 50

 2x pressure tube
 R ½"; 2 m long

 Adapter
 for ¾"

 Order No.: Z0800001

BASIC SET Qpress 50 Order No.: 20800002

Motor	0.6 kW
Effective airflow volume	20-200 m³/h
WxHxD	300x 510 x 300 mm
230 V/50 Hz (1Ph/N/PE)	
Order No.: A0800227	
110 V/60 Hz (1Ph/N/PE)	
Order No.: A0800228	

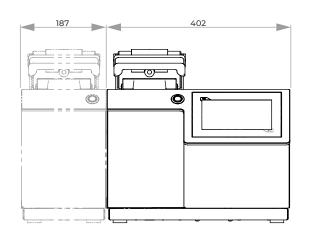
ACCESSORIES			
RECIRCULATION C	OOLING UNIT		
Recirculation cooling	unit	System cooling u	nit
	l extern		l integrated in drawer (21 HT)
Cooling	1.7 kW	Cooling	1.7 kW
Motor	1.4 kW	Motor	1.4 kW
Flow pressure	5.0 bar	Flow pressure	5.0 bar
Tank	4 ltr.	Tankinhalt	4 ltr.
WxHxD	235 x 520 x 625 mm		
230 V/50 Hz (1Ph/N/PE	Ξ)	230 V/50 Hz (1Ph/f	N/PE)
Order No.: A0800233		Order No.: A0800	235
110 V/60 Hz (1Ph/N/PE)	110 V/60 Hz (1Ph/N	/PE)
Order No.: A0800234		Order No.: A0800	236

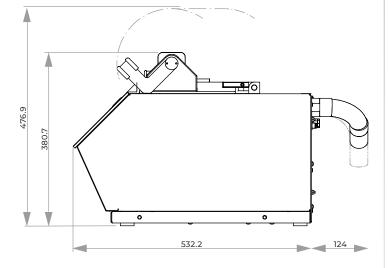


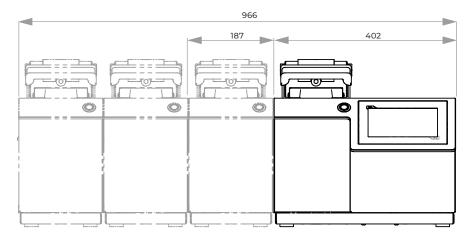


SPECIFICATIONS			
Heating power		1200 W	
Temperature range		20-200 °C	
Heating time		adjustable	
Cooling time		adjustable	
Max. pressure in mold		250-350 bar depending on size	
BASIC UNIT			
WxHxD		402 x 382 x 536 mm	
Weight		~ 50 kg	
ADDITIONAL PRESSING UNIT			
WxHxD		187 x 382 x 449 mm	
Weight		~ 40 kg	
Mould		Ø 25.2-50 mm (6 different sizes)	
Connected load (basic unit)		1.6 kVA	
Connected load (addit. pressing unit)		1.5 kVA	
Power supply	1	200-240 V, 50/60 Hz	

bly 1 200-240 V, 50/60 Hz (1Ph/N/PE) 2 100-120 V, 50/60 Hz (1Ph/N/PE)







qatm.com



MODULAR HOT MOUNTING PRESS **QPRESS 50 - CONFIGURATION**

Please refer to step 1 - 5

1. CHOOSE BASIC UNIT

Qpress 50-2 200-240 V, 50/60 Hz

Order No.: M0800004

100-120 V, 50/60 Hz

Order No.: M0800005



Qpress 50-4 200-240 V, 50/60 Hz Order No.: M0800002 100-120 V, 50/60 Hz Order No.: M0800003



2. CHOOSE MOULD ASSEMBLY FOR BASIC UNIT

	200-240 V, 50/60 Hz		100-120 V, 50/60 Hz	
Mould size	without chamfer	with chamfer	without chamfer	with chamfer
	Order No.:	Order No.:	Order No.:	Order No.:
Ø 25.2 mm	A0800210	A0800220	A0800110	A0800120
Ø 30 mm	A0800211	A0800221	A0800111	A0800121
Ø 1¼" (~32 mm)	A0800213	A0800223	A0800113	A0800123
Ø 1½" (~38 mm)	A0800214	A0800224	A0800114	A0800124
Ø 40 mm	A0800215	A0800225	A0800115	A0800125
Ø 50 mm	A0800216	A0800226	A0800116	A0800126



3. ADD CONNECTION SET

Order No.: Z0800001

4. CHOOSE ADDITIONAL PRESSING UNIT QP 50

Note correct voltage

200-240 V, 50/60 Hz Order No.: A0800011 100-120 V, 50/60 Hz Order No.: A0800012

5. CHOOSE MOULD ASSEMBLY FOR ADDITIONAL PRESSING UNIT QP 50

	200-240 V, 50/60 Hz		100-120 V, 50/60	100-120 V, 50/60 Hz	
Mould size	without chamfer	with chamfer	without chamfer	with chamfer	
	Order No.:	Order No.:	Order No.:	Order No.:	
Ø 25.2 mm	A0800210	A0800220	A0800110	A0800120	
Ø 30 mm	A0800211	A0800221	A0800111	A0800121	
Ø 1¼" (~32 mm)	A0800213	A0800223	A0800113	A0800123	
Ø 1½" (~38 mm)	A0800214	A0800224	A0800114	A0800124	
Ø 40 mm	A0800215	A0800225	A0800115	A0800125	
Ø 50 mm	A0800216	A0800226	A0800116	A0800126	





2.12

qatm.com

CATA HOT MOUNTING PRESS OPAL 480



The Opal 480 is a fully hydraulic, water cooled hot mounting press for mounting samples before polishing.

The process sequence is executed automatically. The fully automatic sliding closure allows quick and easy opening/closing of the mould assembly.



PRESSURE MODE

Besides the standard operation, you can choose between different pressure methods:

- I pressure increases parallel with the pre-heating phase (ideal for hollow specimens, e.g. rings).
- I pressure increases after the preset temperature is reached to produce mounts as gap free as possible (ideal for complex geometries).

SIMPLE OPERATION

After pressing the start key, the fully automatic program sequence is executed with the preselected parameters. The parameters can be changed and adjusted during the mounting process.

ELECTRONIC CONTROL

With its clear LCD operation panel you can easily control the hot mounting press. You can load and save eighteen different mounting processes.



Mould assemblies can be exchanged quickly and without tools. Also rectangular moulds can be produced. The robust aluminium construction is powder coated.

With its solid construction and QATM hydraulic system, the operating noise of the machine is minimized.

MOULD ASSEMBLIES

Our comprehensive selection of mould assemblies from \emptyset 50 - 70 mm resp. 30x60/40x60 mm (rectangular form) enables optimum monting of your sample. Two mounts can be produced simultaneously with the use of a spacer.

COOLING

Not only the cooling time, but also the resulting cooling curve can be adjusted infinitely according to the mounting requirements. Thereby, a considerably lower water consumption is achieved for longer cooling times.

HEATING

Our high-power heating system gives a very short warm-up time. For delicate samples the machine can adjust the heating curve infinitely.



SLIDING CLOSURE

The new sliding closure is a unique innovation and allows quick and easy opening/closing of the mould assembly. By actuating the lever, the closure slides to the correct position. After initiating the cycle the mould closes and reopens automatically on completion.





BASIC MODULE

OPAL 480

- I automatic hot mounting press I fully hydraulic operation with automatic water
- cooling (with water saving function)
 I completely new and simple automatic closure
- system computer controlled with automatic cycle processing
- I four different pressure modes
- I rectangular moulds
- I easy change of mould assemblies
- I aluminum case, powder coated

Order No.: M0790000

EQUIPMENT POWER SUPPLY Equipment 1 230 V/50 Hz (1Ph/N/PE) Order No.: A0790000

ACCESSORIES

COOLING UNIT





Cooling	0.81 kW
Motor	0.6 kW
Flow pressure	2.8 bar
Tank	6 ltr.
WxHxD	440 x 345 x 565mm
230 V/50 Hz (1Ph/N/PE)	
Order No.: Z0730007	

l extern

System cooling unit



Cooling Motor Flow pressure Tank

0.81 kW 0.6 kW 2.8 bar 6 ltr.

I integrated in drawer

230 V/50 Hz (1Ph/N/PE)

Order No.: A5810171



ACCESSORIES

INSETS

Mould assemblies



 Ø 50 mm
 Ord

 Ø 60 mm
 Ord

 Ø 70 mm
 Ord

 □ 30x60 mm
 Ord

 □ 40x60 mm
 Ord

order No.: Z0790000
order No.: Z0790001
order No.: Z0790002
order No.: 20790003
rder No.: 70790004

I cylinder, upper and lower

ram

Spacer

I for double mounts



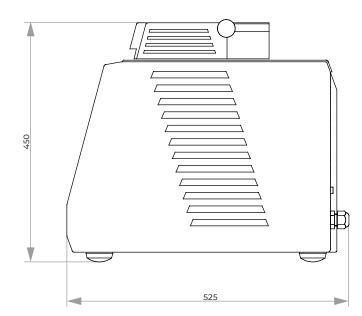
Ø 50 mm Ø 60 mm Ø 70 mm

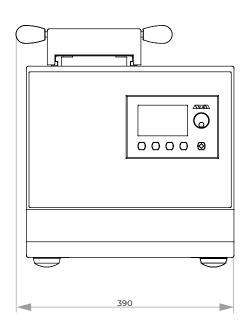
Order No.: 00702118 Order No.: 00702025 Order No.: 00702026

CONNECTION SET OPAL 480

2x pressure tube	R ½"; 2 m long	
Adapter	for 3⁄4"	
Order No.: Z0730003		
I connection set for two Opal presses		
Order No.: Z0730004		

SPECIFICATIONS	
Mould	Ø 50-70mm
Mould (rectangular)	30 x 60 / 40 x 60 mm
Connected load	3.6 kVA
Power supply	230 V/50 Hz (1Ph/N/PE)
Heating	4 x 630 Watt
Temperature range	20-200°C
Heating time	variable / 0-30 min
Cooling time	variable / 0-30 min
Max. pressure	up to 310 bar depending on mould
WxHxD	~ 390 x 450 x 500 mm
Weight	68 kg







UV MOUNTING DEVICE QMOUNT



MULTI-TASK VERSATILITY

Due to the very short process times, the Qmount opens up the possibility of producing transparent, materialographic standard mountings of various materials very quickly and cost-effectively.



The Qmount is a modern device for the light-curingbased mounting of materialographic samples.

The samples are placed in the device which is equipped with customized, powerful LED technology. The UV transparent mounting moulds are filled with the UV curing resin. The transparent sample can be removed within a very short time frame. A suction unit from the QATM portfolio can be connected to the device to increase work safety.



VERY FAST MOUNTING

The compact device is equipped with specially developed and durable LED boards, which irradiate the samples highly efficient with UV radiation of a very narrowly tolerated wavelength range (emission maximum at I = 365 nm) and allow standard samples to cure within 60 seconds.



HIGH SAMPLE CAPACITY

The device contains a scratchresistant glass plate (200 x 260 mm) which enables the simultaneous curing of up to 12 samples with a diameter of 40 mm. The simple design guarantees an easy cleaning of the working space.



EASIEST OPERATION

The process parameters are clearly shown on a color display and can be continuously adjusted using a rotary knob. The mounting process is started, paused or ended using the QATM start-stop button. An acoustic signal informs the user at the end of the process.

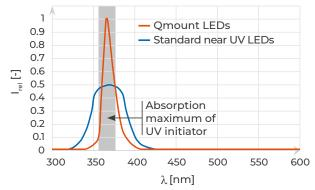


HIGHLY EFFICIENT UV LED TECHNOLOGY

To minimize loss of electric power the Qmount is equipped with specialized UV LEDs. These show a very slim emission spectrum, which maximum superimposes with the absorption maximum of the KEM 50 UV initiator. This enables shorter curing times with a low electric consumption.

UV initiators get the necessary activation energy for the initiation reaction by absorbing UV radiation. Every molecule has a specific absorption spectrum, which shows certain wavelength areas in which the absorption coefficient of the molecule is particularly large. Outside of the so called absorption maxima a large portion of

INFLUENCE OF THE LED TYPE ON LIGHT CURING PROCESSES



the emitted radiation is lost. Standard UV LEDs usually emit a significant amount of radiation besides the wavelength intervals in which the initiator has a good absorption. This radiation is converted to heat.



BASIC MODULE

Qmount

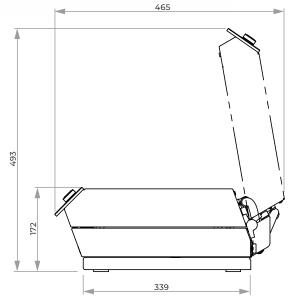
- I UV mounting device for fast specimen mounting
- I Solid aluminum housing, powder-coated
- Hood with soft-close hinges
- I Highly efficient LED boards with reflector sheets
- I Color display with adjustable curing time
- Start-stop function with status display
- I High sample capacity
- Scratch-resistant, easy-to-clean sample support
- surface Automatic switch-off if opened prematurely
- I Connection for external suction (to be ordered separately)
- I Incl. Qmount Starter set with consumables

Order No.: M0761000

SPECIFICATIONS			
Max. sample support surface	200 x 260 mm	Polymerization temperature (depending on application)	70 - 90 °C
Max. sample height	40 mm	Connection voltage	100 - 240 V 50/60 Hz (1Ph/N/PE)
Wavelenght	365 nm	Dimensions (W x H x D)	377 x 172 x 436 mm
Einstellbare Aushärtezeit	0 - 100 min	Weight (depending on equipment)	14.5 kg







ACCESSORIES

Qmount suction unit

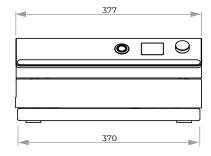
- I External suction to filter the vapors and odors to increase work safety
- I Variable adjustable suction power
- I Incl. 1.5 m vakuum tube for connection with Qmount
- I Incl. Qmount Activated carbon filter

Order No.: 20761000

SPECIFICATIONS

Connection voltage	10
Effective air volume flow	20

100 - 240V 50/60Hz 20 - 100 m³/h





3. GRINDING, POLISHING, ETCHING





CONTENT GRINDING, POLISHING, ETCHING

PRE-GRINDERS		PAGE
Qgrind 100	Belt grinder	3.5
Qgrind XL	Automatic planar grinding machine	3.7
	_	
MANUAL GRINDING & POLISHING MACHINES	5	
Qpol 30	Mobile grinder & polisher	3.11
Qpol 200 M	Manual grinding & polishing machine	3.13
Qpol 250 M1 / Qpol 250 M2	Manual grinding & polishing machine	3.16
Qpol 300 M1 / Qpol 300 M2	Manual grinding & polishing machine	3.20
AUTOMATIC GRINDING & POLISHING MACHI	NES	
Qpol GO	Grinding & polishing head	3.24
Qpol 250 A1-ECO / Qpol 250 A2-ECO	Automatic grinding & polishing machine	3.26
Qpol 300 A1-ECO+ / Qpol 300 A2-ECO+	Automatic grinding & polishing machine	3.30
Saphir 550 / Saphir 560	Automatic grinding & polishing machine	3.34
Qpol XL	Automatic grinding & polishing machine	3.38
Qpol Vibro	Vibratory polishing device	3.42
FULLY AUTOMATIC SYSTEMS		
Qpol 250 BOT	Grinding & polishing robot	3.45
Qpol 300 BOT	Grinding & polishing automat	3.48
ACCESSORIES FOR GRINDERS & POLISHERS		
Qdoser ONE	Dosing bottle	3.53
Qdoser GO	Dosing unit	3.54
Qdoser ECO / Qdoser ECO+	Dosing units	3.56
Settling tanks	System Lab	3.58
Levelling	Accessories for automatic grinding & polishing machines	3.59
Working wheels, clamping rings, carrier wheels, splash rings	Accessories for Qpol- and Saphir devices	3.60
Sample holders	Accessories for Qpol- and Saphir devices	3.61
Special sample holders	Special solutions	3.65
ELECTROLYTIC POLISHERS & ETCHERS		
Qetch 1000	Electrolytic polisher & etcher	3.66
Qetch 100 M	Electrolytic polisher & etcher	3.70



Qgrind 100



Qgrind XL



Qpol 30



Qpol 200 M



Qpol 250 M1/ Qpol 250 M2



Qpol 300 M2



Qpol GO




Qpol 250 A1-ECO/ Qpol 250 A2-ECO



Qpol 300 A1-ECO+/ Qpol 300 A2-ECO+







Qetch 1000

Qpol 300 M1/



Saphir 550/ Saphir 560



Qpol 300 BOT



Qpol XL

Qdoser ONE/Qdoser GO/ Qdoser ECO/ECO+



Qpol Vibro

Sample holders



Qetch 100 M



GRINDING POLISHING ETCHING - EXPLANATIONS ARTICLE - FUNCTION - EQUIPMENT

EQUIPMENT

The complete device consists of a basic module and its equipment. When compiling a complete unit, the selection of the respective equipment is required.

A device thus consists of several article numbers. The numbering in the ,Specifications' correspond to the equipment.

OPTION

Options if desired, have to be selected in ordering equipment. They can not be easily retrofitted.

ACCESSORIES

Accessories can be selected independently of the ordering equipment.



An e-Lab-ready device can be connected to a PC with a network. Preparation procedures are thus reproducible and interchangeable.

MADE IN GERMANY

All components used by us, as well as the construction design correspond to the normal device requirements for industry in Germany and EC Safety Regulations. The units are finished in service friendly modular construction. Technical changes reserved.

SAPHIR 550/560

NEW Qpol 250 M/A, Opol 300 M/A: Single Disc Design







The Qgrind 100 is a stable wet double-belt grinder for deburring and pre-grinding of samples or other materials.

EASY BELT EXCHANGE

Both shroud covers are made of stainless steel and are simply opened backwards. This allows free access to the individual belts. Rotate the front tension wheel to loosen the belt which can then be removed from the side. Similarly, by rotating the adjustment wheel, the new belt can be centred onto the middle of the working surface.



It is possible to use belts with 2 different grain sizes simultaneously.





DRIVE

A powerful motor drives both belts at the same time. The rubber coated drive wheels, which are fitted with a special tread, prevent the belt from slipping.

WATER-COOLING

A water film is created over the whole width of the front end of the belt. Waste material generated is carried to the back with the water and both are drained-off into the machine. Drain-offs are separated, one to the left, one to the right.





Qgrind 100

- I two grinding belts
- I water cooling
- I manual belt centering
- I water regulating valve left/right
- I aluminium design, powder coated
- I stainless steel cover

Order No.: M6000010

EQUIPMENT **POWER SUPPLY** Equipment 1 400 V/50 Hz (3Ph/N/PE) Order No.: A6000001

Equipment 2 480 V/60 Hz (3Ph/PE) Order No.: A600002 Equipment 3 220 V/60 Hz (3Ph/PE) Order No.: A6000003

ACCESSORIES



SETTLING TANK



2-chambercompartment, 45 ltr. for System lab cabinet (insertion mechanism)

referring height of System cabinet H 800 mm Order No.: A5810261

referring height of System cabinet H 900 mm Order No.: A5810237



I inlet sieve and filter bag

I mobile

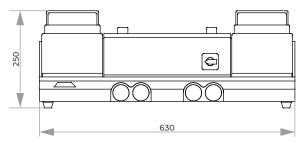
Order No.: A5800496

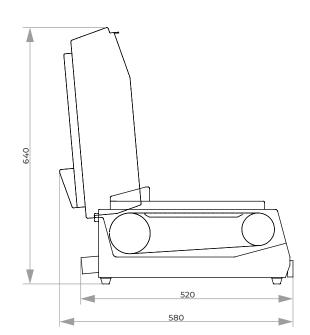
CONNECTION SET QGRIND 100

1 drain tube	Ø 40 mm; 1.5 m
l pressure tube	R ½";2 m
Order No.: 75600008	

SPECIFICATIONS	
Connected load	1.4 kVA
Belt speed	7 m/sec.
Grinding belts	100 x 920 mm 100 x 915 mm
Water connection	drain 1 x R½" valve right and left, each Ø 40mm
WxHxD	~ 630 x 250 x 520 mm
Weight	55 kg

Weight





AUTOMATIC PLANAR GRINDING MACHINE QGRIND XL



The particularly robust and powerful design of the Qgrind XL planar grinding machine enables maximum and precise material removal.

The ForceControl function ensures reproducible grinding results with the integrated electronic measuring systems. By selecting and combining different grinding modes, both maximum material

CONVENIENT OPERATION

The modern design of QATM's proven control software allows for intuitive and userfriendly operation. All process parameters are clearly displayed



and can be easily set by touch.

- 7" touch screen
- I Status display and acoustic signal
- I Material removal measurement with graphical display
- I Automatic referencing and wear indication of grinding stone and dressing diamond
- I User Account Management with variable user rights
- I USB / Ethernet interface for remote maintenance and data transfer

removal rates (roughing) and excellent sample surfaces (finishing) are achieved. With the SmartGrind software function, the grinding process can be continuously monitored and made particularly efficient by means of fully automatic determination of dressing intervals. The integration of a cleaning station and the intuitive software interface set new standards in convenience and user-friendliness.



GRINDING STONES AND DIAMOND GRINDING DISCS

High-quality aluminum oxide or silicon carbide grinding stones are available for the various applications. Resin-bonded diamond grinding discs can be used for planar grinding of ceramic materials and hard metals.



AUTOMATIC DIAMOND DRESSER

In SmartGrind mode, the grinding process is continuously evaluated and the stone dressing requirement is automatically determined and efficiently controlled. It can also be dressed periodically, after a timed interval, as well as by confirmation.



CLEANING STATION (OPTIONAL)

In the cleaning station samples are automatically cleaned with water, ethanol and air or by spin cycling at up to 800 rpm (adjustable). Thus, each preparation step is finalized with a cleaning step to avoid cross contamination. GRINDING





Qgrind XL (base)

- planar grinding machine with central pressure
- stable welded steel construction, powder-coated
- grinding bowl made of stainless steel
- variable speed control of the grinding stone and grinding head
- ForceControl system with electronic measuring system
- selection and combination of different grinding modes (roughing and finishing)
- I SmartGrind function for fully automatic, efficient dressing
 - (different modes for dressing selectable)
- removal measurement with graphic display
- I integrated cleaning station (optional) with water, ethanol, air and spin-off
- I 7" touch screen with intuitive QATM user software
- l 200 user programs can be saved
- I USB and Ethernet connection
- automatic safety hood
- wear indicator for grinding stone and dressing diamond
- I automatic referencing of grinding stone and dressing diamond
- I energy-saving LED illumination of the work area
 - preparation for external suction
 - integrated circulation cooling unit (optional)
- I rinsing hose for manual cleaning
- I for use with Al_2O_3 , SiC grinding stones or diamond grinding discs (depending on equipment)

400 V / 50 Hz (3Ph/PE)

Order No.: M5700110

480 V / 60 Hz (3Ph/PE)

Order No.: M5700120

220 V / 60Hz (3Ph/PE)

Order No.: M5700130

EQUIPMENT

DOLISHING

GRINDING

EQUIPMENT FOR RECIRCULATION COOLING SYSTEM



- I incl. 45 L recirculation cooling system
- PVC tank
- I removable separating slide
- I inlet sieve with filter bag and overflow
- incl. connection set
 mobile, without folding wheels

Order No.: A5700131

EXTERNAL COOLING

- l equipment for connection to an external cooling system
- I cooling water ON / OFF control in software with a pneumatically actuated ball value
- I 1 inch thread connection

Order No.: A5700135

BELT FILTER 130 L



incl. filter roll
 belt filter requires

 a separate power
 connection

tank130 Ltr.filter area0.35 m²filter capacity30 l/min (emulsion)pump power approx.15 Ltr./mincolourRAL 7040dimensions (W x H x D)607 x 632 x 1308 mmweightapprox. 90 kg

400 V / 50 Hz (3Ph/PE) Order No.: A5700132 480 V / 60 Hz (3Ph/PE) Order No.: A5700133 220 V / 60Hz (3Ph/PE) Order No.: A5700134

qatm.com



EQUIPMENT

CLEANING STATION



- I automatic cleaning of sample holders up to Ø 204 mm
- I cleaning media: water, ethanol and air
- I integration of the cleaning step in preparation processes
- I drying by spin cycle with max. 800 rpm (adjustable)
- I user-defined programming of cleaning process in software
- I level warning for ethanol containers
- I preparation for external suction (recommended when using ethanol)
- I tap water (drinking water) and compressed air required

with cleaning station: (incl. sideways swiveling grinding head)

Order No.: A5700122

without cleaning station: (grinding head cannot be moved sideways) Order No.: A5700121

EQUIPMENT

MEDIA CONNECTIONS

- I water in
- I water drain
- I compressed-air (only in
- case of cleaning station) power supply
- Ethernet

on back side of the machine:

Order No.: A5700111

on right-hand side of the machine:

Order No.: A5700112

OPTION SIGNAL LIGHT



LED-signal light with status display
color coding according to DIN EN 60204-1

Order No.: A5700051

EQUIPMENT

EQUIPMENT GRINDING STONE

- carrying plate for a Al₂O₃ or SiC grinding stone
 motorized dresser with electronic force measuring system
- I automatic referencing of grinding stone and dressing diamond
- I wear display of grinding stone and dressing diamond in software

grinding stone diameter	Ø 356 mm
max. grinding stone height	45 mm
mounting hole for the grinding stones	Ø 38 mm
mounting for QATM multipoint diamo	nd dresser
incl. multipoint diamond dresser	

equipment grinding stone Order No.: A5700141

EQUIPMENT DIAMOND GRINDING DISC

carrying plate for diamond grinding disc
 semi automatic dresser with mounting for cleaning stone

grinding disc diameter	Ø 350 mm
grinding disc height	45 mm
mounting hole for the grinding disc	Ø 38.1 mm
mounting for QATM cleaning stones	Ø 10 mm
max. length of cleaning stones	150 mm
incl. 10 cleaning stones	

Equipment diamond grinding disc Order No.: A5700142

ACCESSORIES

BASIC SET QGRIND XL Order No.: Z5700101 CONNECTION SET QGRIND XL Order No.: Z5700002



SPECIFICATIONS

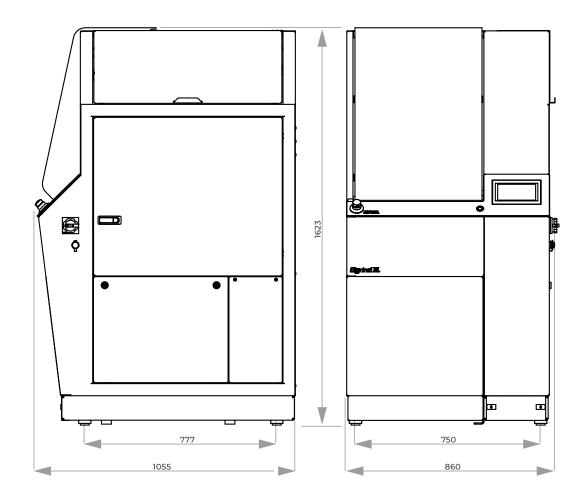
QGRIND XL	
connected load	9 kVA
power supply	400 V / 50 Hz (3Ph/PE) 480 V / 60 Hz (3Ph/PE) 220 V / 60Hz (3Ph/PE)
removal measurement	±0.1 mm display accuracy at 1 mm removal
removal range	0.1 mm - 10 mm
dimensions (W x H x D)	approx. 860 x 1623 x 1055 mm
weight	approx. 433 kg

GRINDING STONE

drive power	4 kW (S1)
diameter	Ø max. 356 mm
variable speed	1000 - 2000 rpm

SAMPLE HOLDER / GRINDING HEAD

drive power	0.75 kW (S1)
diameter	Ø 160 - 204 mm
variable speed	30 - 160 rpm
speed of cleaning boost	30 - 800 rpm
rotation direction	clockwise/ counterclockwise
sample pressure (central)	50 - 750 N



CATA MOBILE GRINDER & POLISHER **QPOL 30**



SIMPLE OPERATION

Speed is shown on the display. The motor is switched ON/OFF by the jog control switch on the hand piece.



SPEED

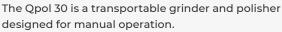
The pressure applied is registered by a micro-computer and the speed is kept constant. The speed is infinitely adjustable from 1,000 - 40,000 rpm.



ACCESSORIES

The torque can be greatly increased by using an additional reduction gear unit. Grinding and polishing cloths can

be attached at right angles or at 45° angles with the use of rubber carriers with Velcro fastenings.







BASIC MODULE

ELECTRONIC CONTROL UNIT

I connector for 2 micromotors

Power supply WxHxD Weight 230 V / 50-60 Hz ~ 130 x 97 x 254 mm 2.3 kg

Order No.: 95004841



MOBILE GRINDER & POLISHER ETCHING **GRINDING POLISHING**

3.12

ACCESSORIES **MICRO MOTOR**

ENK-250 T



1,000-25,000 rpm

Order No.: 95005506

Speed

ENK-410 S

Order No.: 95004842

1,000-40,000 rpm

REDUCTION GEAR 01



I increasing of torque 4x I speed reduced to 1/4





02

I increasing of torque 15x | speed reduced to ¹/₁₅

Order No.: 92004480

Order No.: 92004479

ANGLE PARTS



Order No.: 92004481

STRAIGHT HANDLE



I for coarse pre-grinding I rubber coating for ideal grip Ø6mm Fixing system Weight 0.15 kg

Order No.: 92004483

PEDAL SWITCH Order No.: 92004484

Order No.: 92004482

RUBBER C	ARRIER				
3/30 GTH		3/60 GTH		3/30 GTK	
-	g papers and cloths with Velcro	-	ng papers and cloths with Velcro	-	g papers and doths with PSA
Shaft	Ø3mm	Shaft	Ø6mm	Shaft	Ø3mm
Order No.: 9	2004284	Order No.: 9	92004297	Order No.: 9	2005551

qatm.com





The Qpol 200 M is a manual single wheel grinder and polisher for working wheels \emptyset 200 mm.

The strong, speed controlled drive allows application for all working steps.

The shock-resistant plastic basin, powder coated Aluminium housing and high standard of technology inside the unit lend the requisites for quiet and smooth running and optimum preparation results.



ROTARY SWITCH & BOOST FUNCTION

The start/stop button with illuminated status display and the rotary switch with scale and integrated boost button allow for intuitive operation of the manual machines. The set speed remains constant throughout the entire grinding and polishing process. At the end of the preparation procedure, the boost function may be activated to discharge any liquid left on the grinding and polishing medium in 5 seconds at 750 rpm.



SINGLE-DISC DESIGN

After the splash guard ring is removed, the working wheel is freely accessible. Thanks to the innovative mounting system, it locks itself automatically. After lifting it off, all parts underneath are readily accessible for easy and time-saving cleaning of the machine.





Qpol 200 M

- I Qpol 200 M: Single wheel grinding- and polishing machine
- I Variable speed
- I Spin cycle feature (Cleaning Boost)
- I Easy, fast and tool-free change of working wheel
- I Easy cleaning/rinsing of bowl by lifting the working wheel (single-disc design)
- I Aluminium case, powder coated
- I Impact-proof plastic bowl
- I Manual water solenoid
- Basin rinsing tube
- I Incl. splashing ring and cover
- I Start-Stop function with status indication

Qpol 200 M

200-240 V / 50/60 Hz (1Ph/N/PE)

Order No.: M5632000

100-120 V / 50/60 Hz (1Ph/N/PE)

Order No.: M5632005

ACCESSORIES



SETTLING TANK



2-chambercompartment, 45 ltr.
for System lab cabinet (insertion mechanism)

referring height of System cabinet H 800 mm Order No.: A5810261

referring height of System cabinet H 900 mm Order No.: A5810237



I inlet sieve and filter bag

I mobile

Order No.: A5800496

WORKING WHEELS Qpol 200 M

| Single-disc design



Ø 200 mm Order No.: Z5631001

CLAMPING RING Qpol 200 M

I for working wheels Qpol 200 M I plastic

Ø 200 mm Order No.: Z5631003

PROTECTION RING Qpol 200 M protection ring

Ø 200 mm

Order No.: Z5632001

3.14

 \geq



ACCESSORIES

CONNECTION SET Qpol 200 M

1 drain tube

1 pressure tube

Order No.: Z5600008

Ø 40 mm; 1.5 m R ½"; 2 m

BASIC SET Qpol 200 M

I Splash guard ring Cover

I Anti-seize paste

Order No.: Z5632000

OPTION

DOSING BOTTLE Qdoser ONE



I see page 3.53

SPECIFICATIONS

Working wheels Connected load Power supply

Speed

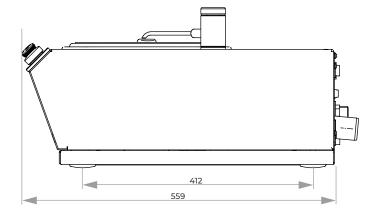
WxHxD Weight

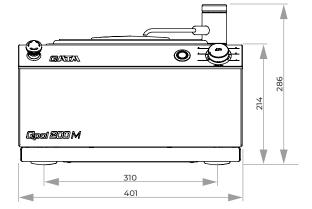
Qpol	200	М	

Ø 200mm

0.7 kVA

- 1 200-240 V / 50/60 Hz (1Ph/N/PE) 2
 - 100-120 V / 50/60 Hz (1Ph/N/PE)
 - 20-600 rpm
 - ~ 401 x 286 x 603 mm
 - ~ 20-25 kg







MANUAL GRINDING & POLISHING MACHINES QPOL 250 M1 / QPOL 250 M2



The Qpol 250 M1 is a manual single wheel grinder & polisher and the Qpol 250 M2 is a manual twin wheel grinder & polisher for working wheels with Ø 200/250 mm. The particularly strong, speedcontrolled drive makes this model suitable for all preparation steps and materials. The impact-resistant plastic bowl, the powdercoated aluminium housing and the high-quality components inside the device are the basis for smooth running and best preparation results.



ROTARY SWITCH & BOOST FUNCTION

The start/stop button with illuminated status display as well as the rotary switch with scale and integrated boost button allow for intuitive operation of the manual machines. The set speed remains constant throughout the entire grinding and polishing process. At the end of the preparation procedure, the boost function may be activated to discharge any liquid left on the grinding and polishing medium in 3 seconds at 750 rpm.



SINGLE-DISC DESIGN

After removal of the splash protection ring, the working wheel is freely accessible. The wheel is automatically arrested when placed on the new mounting system.

On lifting the wheel, all parts below are accessible for easy cleaning.





ERGONOMICALLY FORMED SPLASH RING

The ergonomically formed splash ring significantly reduces splashing. Due to the recessed grips it is possible to change grinding and polishing media with the ring still in place. It can also be used as a hand rest during a longer preparation process.



ROBUST PULL-OUT WATER HOSE

The pull-out flexible hose extension allows the tap to be used for cleaning the entire working area and the basin.



COMBINABLE WITH DOSING UNIT QDOSER GO

The dosing unit Qdoser GO has been adapted to the new design and is now even more user-friendly and robust. Four 500 ml glass bottles with screw caps hold 3 x suspension and 1 x lubricant or oder 4 x diamond suspension Dia-Complete and can be filled via a separate lid. They are easily removed for cleaning.



COMBINABLE WITH GRINDING/POLISHING HEAD Qpol GO

The perfect solution for automated sample preparation. The Qpol 250 M machines can be equipped with the optional Qpol Go grinding/polishing head.





Qpol 250 M1/M2

- I Qpol 250 M1: single wheel grinder & polisher
- I Qpol 250 M2: twin wheel grinder & polisher
- Variable speed Т
- I Clockwise and anti-clockwise rotation
- Spin cycle feature (cleaning Boost) T
- Easy, fast and tool-free change of working wheel Т
- I Easy cleaning/rinsing of bowl by lifting the working wheel
- I Aluminium case, powder coated
- I Impact-proof plastic bowl
- I Manual water solenoid
- I Basin rinsing tube
- I Incl. splash ring and cover
- Start-Stop function with status indication
- I Combinable with polishing head Qpol GO
- I Combinable with manual dosing unit Qdoser GO

Qpol 250 M1

(1Ph/N/PE)

200-240 V / 50/60 Hz (1Ph/N/PE)

Order No.: M5631000 100-120 V / 50/60 Hz

(1Ph/N/PE) Order No.: M5631010

200-240 V / 50/60 Hz

100-120 V / 50/60 Hz (1Ph/N/PE)

Qpol 250 M2

Order No.: M5631005 Order No.: M5631015

ACCESSORIES



SETTLING TANK



compartment, 45 ltr. for System lab cabinet (insertion mechanism)

referring height of System cabinet H 800 mm Order No.: A5810261

referring height of System cabinet H 900 mm Order No.: A5810237



I inlet sieve and filter bag

I mobile

Order No.: A5800496

WORKING WHEELS Qpol 250

I Single-disc design



Ø 200 mm Order No.: Z5631001 Ø 250 mm Order No.: Z5631002

CLAMPING RINGS Qpol 250

- I for working wheels Qpol 250 M/A | plastic
- Ø 200 mm

Order No.: Z5631003

Ø 250 mm

Order No.: Z5631004



ACCESSORIES

CONNECTION SET Qpol 250 M1/M2

1 drain tube

Ø 40 mi

l pressure tube

Ø 40 mm; 1.5 m long R ½"; 2 m long

Order No.: Z5600008

BASIC SET Qpol 250 M1 Order No.: Z5631010

BASIC SET Qpol 250 M2 Order No.: Z5631011

OPTION

GRINDING/POLISHING HEAD Qpol GO

I see page 3.24



DOSING BOTTLE Qdoser ONE

see page 3.53



DOSING UNIT Qdoser GO

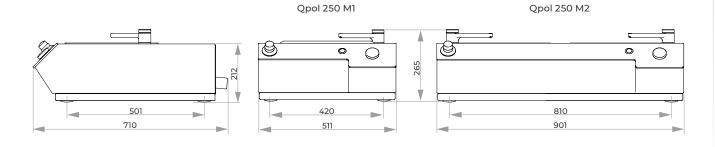
see page 3.54

Preparation Qpol GO for Qpol 250 M1 Order No.: A5631001 Preparation Qpol GO for Qpol 250 M2 Order No.: A5631002



SPECIFICATION	JC
SPECIFICATION	5

		Qpol 250 M1	Qpol 250 M2
Working wheels		Ø 200/250 mm	Ø 200/250 mm
Connected load		1.6 kVA	1.6 kVA
Power supply	1 2	200-240 V / 50/60 Hz (1Ph/N/PE) 100-120 V / 50/60 Hz (1Ph/N/PE)	200-240 V / 50/60 Hz (1Ph/N/PE) 100-120 V / 50/60 Hz (1Ph/N/PE)
Speed		30-600 rpm	30-600 rpm
WxHxD		~ 511 x 265 x 710 mm	~ 901 x 265 x 710 mm
Weight	1 2	25 kg 30 kg	45 kg 49 kg



qatm.com



MANUAL GRINDING & POLISHING MACHINES QPOL 300 M1 / QPOL 300 M2



The Qpol 300 M1 is a manual single wheel grinder & polisher and the Qpol 300 M2 is a manual twin wheel grinder & polisher for working wheels with Ø 250/300 mm. The impact-resistant plastic bowl, the powder-coated aluminium housing and the highquality components inside the device are the basis for smooth running and best preparation results. The robust device can be retrofitted with the Qpol GO automatic grinding and polishing head and combined with the Qdoser GO manual dosing unit. Thus, it offers a high degree of flexibility as well as ease of use for sample preparation.



ROTARY SWITCH & BOOST FUNCTION

The start/stop button with illuminated status display as well as the rotary switch with scale and integrated boost button allow for intuitive operation of the manual machines. The set speed remains constant throughout the entire grinding and polishing process. At the end of the preparation procedure, the boost function may be activated to discharge any liquid left on the grinding and polishing medium in 3 seconds at 750 rpm.




SINGLE-DISC DESIGN

After removal of the splash protection ring, the working wheel is freely accessible. The wheel is automatically arrested when placed on the new mounting system.

On lifting the wheel, all parts below are accessible for easy cleaning.





FOR REPRODUCIBLE PREPARATIONS

The time setting and torque display to visualize the current contact pressure are the basis for easy and reproducible manual preparation steps. The water valve is automatically activated at the beginning/end of the preparation process, if required.



Process ready to start 300

300

rpm

02:30

400

500

600

R

200

100

0

FP.

ERGONOMICALLY SHAPED SPLASH GUARD RING

The machine design with its new splash guard ring, clearly laid out working area, water tap and sloping control panel convincingly meets all the requirements for comfortable operation. The new mounting system for the working wheel (single disc principle) saves time when changing the grinding and polishing media and cleaning the machine.

INTUITIVE PARAMETER SETTING

The machine is operated and programmed via the 4.3" touch screen. All process parameters can be saved as a preparation method.



COMBINABLE WITH DOSING UNIT QDOSER GO

The dosing unit Qdoser GO has been adapted to the new design and is now even more user-friendly and robust. Four 500 ml glass bottles with screw caps hold 3 x suspension and 1 x lubricant or oder 4 x diamond suspension Dia-Complete and can be filled via a separate lid. They are easily removed for cleaning.



COMBINABLE WITH GRINDING/POLISHING HEAD Qpol GO

The perfect solution for automated sample preparation. The Qpol 300 M machines can be equipped with the optional Qpol Go grinding/polishing head.





Qpol 300 M1/M2

- I Qpol 300 M1: single wheel grinder & polisher
- I Qpol 300 M2: twin wheel grinder & polisher
- I Variable speed
- I Clockwise and counter-clockwise rotation
- I Working wheels separately controlled (Qpol 300 M2)
- I Spin cycle feature (Cleaning Boost)
- I 4.3" Touch-Screen with intuitive QATM user software
- I Timer function for manual grinding/polishing
- I Torque display for visualizing the grinding pressure
- Programs storable (parameters and notes)
- I Automatic water valve
- I Easy, fast and tool-free change of working wheel
 I Easy cleaning/rinsing of bowl by lifting the working wheel (single-disc design)
- Aluminium case, powder coated
- I Impact-proof plastic bowl
- Basin rinsing tube
- I Incl. splashing ring and cover
- I Start-Stop function with status indication
- I Combinable with polishing head Qpol GO
- I Combinable with manual dosing unit Qdoser GO

Qpol 300 M1

200-240 V / 50/60 Hz (1Ph/N/PE) Order No.: M5631060

100-120 V / 50/60 Hz (1Ph/N/PE) Order No.: M5631065

Qpol 300 M2

200-240 V / 50/60 Hz (1Ph/N/PE)

Order No.: M5631070

100-120 V / 50/60 Hz (1Ph/N/PE) Order No.: M5631075

ACCESSORIES





2-chambercompartment, 45 ltr.
for System lab cabinet (insertion mechanism)

referring height of System cabinet H 800 mm Order No.: A5810261

referring height of System cabinet H 900 mm Order No.: A5810237



I inlet sieve and filter bag

I mobile

Order No.: A5800496

WORKING WHEELS Qpol 300



I Single-disc design

CLAMPING RINGS Qpol 300 I for working wheels Qpol 300 M/A I plastic Ø 250 mm

Order No.: Z5631004

Ø 300 mm

Order No.: Z5631009

3.22

Ø 250 mm Order No.: Z5631002 Ø 300 mm Order No.: Z5631007 S Qpol 300



ACCESSORIES

CONNECTION SET

1 drain tube

1 pressure tube

R 1/2"; 2 m long Order No.: Z5600008

CONNECTION-SET FOR AIR PRESSURE

1 pressure tube

3 m with coupling and connection thread R3/8"

Ø 40 mm; 1.5 m long

Order No.: Z1320000

BASIC SET Qpol 300 M1

1 splash guard ring, 1 cover, 4 sealings plugs for handles

Order No.: Z5631012

BASIC SET Qpol 300 M2

2 splash guard rings, 2 covers, 4 sealings plugs for handles

Order No.: Z5631013

OPTION

GRINDING/POLISHING HEAD Qpol GO

see page 3.24



Connected load

Power supply

Speed

WxHxD

Weight

DOSING BOTTLE Qdoser ONE

see page 3.53



DOSING UNIT Qdoser GO

see page 3.54

Preparation Qpol GO for Qpol 300 M1 Order No.: A5631003 Preparation Qpol GO for Qpol 300 M2



Order No.: A5631004		
SPECIFICATIONS		
SPECIFICATIONS		
	Qpol 300 M1	
Working wheels	Ø 250/300 mm	

1

2

1.8 kVA

30-600 rpm

37-45 kg

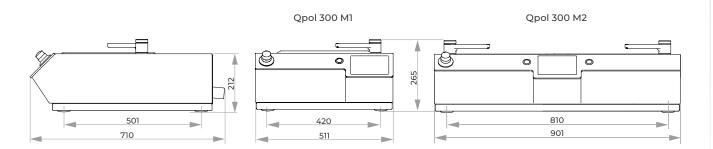
~ 511 x 265 x 710 mm

Ø 250/300 mm	
2.3 kVA	
200-240 V / 50/60 Hz (IPh/N/PE) 100-120 V / 50/60 Hz (IPh/N/PE)	

30-600 rpm

Onal 700 M2

- ~ 901 x 265 x 710 mm
- 57-65 kg



200-240 V / 50/60 Hz (1Ph/N/PE)

100-120 V / 50/60 Hz (1Ph/N/PE)



GRINDING AND POLISHING HEAD QPOL GO



The Qpol GO grinding and polishing head enables the perfect introduction to automatic sample preparation and can be combined with the single and twin wheel grinding and polishing machines Qpol 250 M1/2 and Qpol 300 M1/2.

The established technology, simple design and

intuitive operating concept ensure simple and rapid preparation steps. The grinding/polishing pressure (single pressure) and the preparation time can be continuously adjusted using the corresponding rotary control directly on the grinding and polishing head.



ROBUST TECHNOLOGY AND DESIGN

The established technology, simple design and intuitive operating concept ensure simple and rapid preparation steps.



EASY TO USE

The working area of the polishing head is easily accessible and visible thanks to LED illumination and the sleek design.







Qpol GO

- I Automatic polishing head
- I Variable grinding pressure (single pressure)
- I Timer function for setting the grinding / polishing time
- I Sample holder mounting (toolless)
- I Energy-saving LED illumination of the work area I Can be combined with holder for dosing bottle or
- Can be combined with holder for dosing bottle or Qdoser GO
- I for use with Qpol 250/300 M machines

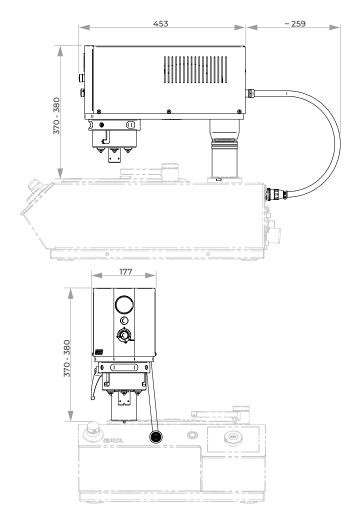
Order No.: A5631000

OPTION

SAMPLE HOLDER S FOR SINGLE PRESSURE

- l Ø 120 mm
- I for polishing head GO
- I Made of stainless steel
- Incl. adaption

Samples: 4 x Ø 25 mm	Order No.: Z5450001
Samples: 4 x Ø 30 mm	Order No.: Z5450003
Samples: 4 x Ø 40 mm	Order No.: Z5450008
Samples: 4 x Ø 1" Samples: 4 x Ø 1 1/4"	Order No.: Z5450002 Order No.: Z5450004



ACCESSORIES BASIC SET Qpol GO Order No.: 25631024

SPECIFICATIONS

Speed polishing head	150 rpm
Sample downforce	Single pressure: 5 - 45 N
Amount of samples	1 - 4 max. Ø 40 mm
Sample holder	Ø 120 mm
Drive power (polishing head)	60 W
Adjustable grinding/ polishing time	0.5 - 10 Min. (0.5 min. steps)
Compressed-air connection	6 - 8 bar, coupling connector NG8
WxHxD	~ 177 x 370-380 x 712 mm
Weight	18.5 kg



AUTOMATIC GRINDING & POLISHING MACHINES QPOL 250 A1-ECO / QPOL 250 A2-ECO



The Qpol 250 A1/A2-ECO are single or twin wheel grinding & polishing machines for the materialographic laboratory, suitable for working wheels Ø 200/250 mm.

The new holder for the working wheel (singledisc design) enables materialographic sample preparation without carrier disc without compromising performance. The control software allows to edit and save up to 200 preparation methods, protected by a user account management. The process of the current preparation is visualized by a status bar. It is possible to select an additional acoustic signal at the end of each preparation step in the service menu.





OPERATING COMFORT


The ECO grinding & polishing head with adjustable swivelling limits is equipped with recessed grips on both sides and integrated buttons for easy swivelling and adjustment. A large gap between the working surface and the polishing head ensures convenient changing of the sample holder.

SINGLE-DISC DESIGN

After removal of the splash protection ring, the working wheel is freely accessible. The wheel is automatically arrested when placed on the new mounting system.


On lifting the wheel, all parts below are accessible for easy cleaning.





ECO POLISHING HEAD

The ECO polishing head is equipped with LED illumination of the working area and a holder for the nozzles of the Qdoser ECO dosing system. Water is supplied automatically via the head.



VARIABLE SPEED

The grinding & polishing head ECO exerts 5 - 80 N in single pressure and 20 - 350 N in central pressure mode. Up to 6 samples \emptyset 40 mm can be moved at variable speed with sample holders \emptyset 130 mm.



SAMPLE HOLDERS

QATM offers a wide selection of standard sample holders in various diameters and for different applications and machines. Samples with unusual dimensions can be clamped with the help of special design sample holders.



ELECTRONIC CONTROL SYSTEM

The machine is operated and programmed via the 4.3" touch screen. Preparation methods for sample preparation may be edited and saved. It is also possible to prepare samples manually.



OPTIONAL DOSING UNIT QDOSER ECO AND QDOSER ONE

The automatic grinders and polishers can be combined with the fully automatic dosing system Qdoser ECO or the manual dosing solution Qdoser One, thus offering a high degree of flexibility for sample preparation and ease of use.





Qpol 250 A1-ECO/A2-ECO

- I Qpol 250 A1-Eco: single wheel grinder & polisher
- I Qpol 250 A2-Eco: twin wheel grinder & polisher
- I Including polishing head Eco
- Single and central pressure
- Variable speed of working wheel and polishing head
- I Working wheel and polishing head: clockwise/ counter-clockwise rotation
- 4.3" Touch-Screen with intuitive QATM user software
- I 200 customized programs storable
- Adjustable swiveling stop position of polishing head
- Economic LED ilumination
- I Manual water inlet
 - Automatic water supply on the polishing head
- Basin rinsing tube Т
- Aluminium case, powder coated Т
- I Impact-proof plastic bowl
- I Incl. splash ring and cover
- USB plug for data exchange and software updates Т
- L Ethernet plug for online-diagnostics and user support
- Easy, fast and tool-free change of working wheel
- I Easy cleaning/rinsing of bowl by lifting the working wheel
- I Spin cycle feature (cleaning Boost)
- I Combinable with dosing unit Qdoser ECO
- I 4-times dosing unit Qdoser ECO integrable in polishing head ECO

Qpol 250 A1-ECO

200-240 V / 50/60 Hz (1Ph/N/PE)

Order No.: M5631041

100-120 V / 50/60 Hz (1Ph/N/PE) Order No.: M5631046 200-240 V / 50/60 Hz (1Ph/N/PE) Order No.: M5631051 100-120 V / 50/60 Hz

Qpol 250 A2-ECO

(1Ph/N/PE) Order No.: M5631056

inlet sieve and

filter bag

I mobile

ACCESSORIES



SETTLING TANK

2-chamber-45 ltr. cabinet (insertion

referring height of System cabinet H 800 mm

Order No.: A5810261

Order No.: A5810237

WORKING WHEELS Qpol 250



Order No.: Z5631001

Order No.: Z5631002

Ø 200 mm

Ø 250 mm

I Single-disc design

compartment, I for System lab mechanism)

referring height of System cabinet H 900 mm

CLAMPING RINGS Qpol 250

I for working wheels Qpol 250 M/A | plastic

Order No.: A5800496

Ø 200 mm

- Order No.: Z5631003
- Ø 250 mm

Order No.: Z5631004



ZUBEHÖR

CONNECTION SET

1 drain tube

1 pressure tube

Order No.: Z5600009

STANDARD SAMPLE HOLDER M FOR SINGLE PRESSURE

Samples6x Ø 40 mmDimensionsØ 130 mm

Order No.: Z5445025

more sample holders as of page 3.61

OPTION

DOSING BOTTLE Qdoser ONE

see page 3.53

Ø 40 mm; 1.5 m long

R ½"; 2 m long

BASIC SET Qpol 250 A1-ECO Order No.: Z5631010

BASIC SET Qpol 250 A2-ECO Order No.: Z5631011

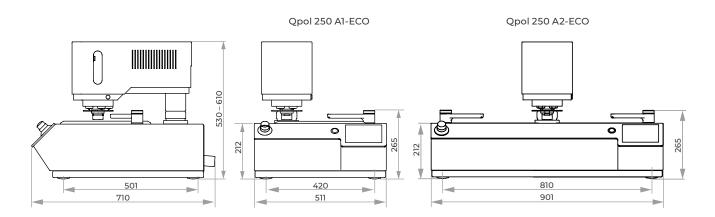
DOSING UNIT Qdoser ECO

see page 3.56



SPECIFICATIONS

		Qpol 250 A1-ECO	Qpol 250 A2-ECO
Working wheels		Ø 200/250 mm	Ø 200/250 mm
Connected load		2.3 kVA	2.3 kVA
Power supply	1 2	200-240 V / 50/60 Hz (1Ph/N/PE) 100-120 V / 50/60 Hz (1Ph/N/PE)	200-240 V / 50/60 Hz (1Ph/N/PE) 100-120 V / 50/60 Hz (1Ph/N/PE)
Speed		30-600 rpm	30-600 rpm
WxHxD		~ 511 x 530-610 x 710 mm	~ 901 x 530-610 x 710 mm
Weight		64-72 kg	78-85 kg
		POLISHING HEAD ECO	POLISHING HEAD ECO
Single pressure		1-6 samples, max. Ø 40 mm	1-6 samples, max. Ø 40 mm
Central pressure		depending on holder	depending on holder
Speed		30-160 rpm	30-160 rpm
Sample downforce		variable	variable
Single pressure		5-80 N	5-80 N
Central pressure		20-350 N	20-350 N



3.29

qatm.com



AUTOMATIC GRINDING & POLISHING MACHINES QPOL 300 A1-ECO+ / QPOL 300 A2-ECO+



The Qpol 300 AI/A2-ECO+ are single or twin wheel grinding & polishing machines for the materialographic laboratory, suitable for working wheels Ø 250/300 mm.

The new holder for the working wheel (singledisc design) enables materialographic sample preparation without carrier disc without compromising performance. The control software allows to edit and save up to 200 preparation methods, protected by a user account management. The process of the current preparation is visualized by a status bar. It is possible to select an additional acoustic signal at the end of each preparation step in the service menu.





OPERATING COMFORT


The ECO+ grinding & polishing head with adjustable swivelling limits is equipped with recessed grips on both sides and integrated buttons for easy swivelling and adjustment. A large gap between the working surface and the polishing head ensures convenient changing of the sample holder.

SINGLE-DISC DESIGN

After removal of the splash protection ring, the working wheel is freely accessible. The wheel is automatically arrested when placed on the new mounting system.


On lifting the wheel, all parts below are accessible for easy cleaning.





ECO+ POLISHING HEAD

The ECO+ polishing head is equipped with LED illumination of the working area and a holder for the nozzles of the Qdoser ECO and Qdoser ECO+ dosing systems. Water is supplied automatically via the head.



VARIABLE SPEED

The grinding & polishing head ECO+ exerts 5 - 80 N in single pressure and 20 - 350 N in central pressure mode. Up to 6 samples Ø 50 mm can be moved at variable speed with sample holders Ø 185 mm.



SAMPLE HOLDERS

QATM offers a wide selection of standard sample holders in various diameters and for different applications and machines. Samples with unusual dimensions can be clamped with the help of special design sample holders.



ELECTRONIC CONTROL SYSTEM

The machine is operated and programmed via the 4.3" touch screen. Preparation methods for sample preparation may be edited and saved. It is also possible to prepare samples manually.



OPTIONAL DOSING UNIT QDOSER ECO, QDOSER ECO+ AND QDOSER ONE

The automatic grinders and polishers can be combined with the fully automatic dosing system Qdoser ECO/ ECO+ or the manual dosing solution Qdoser One, thus offering a high degree of flexibility for sample preparation and ease of use.





Qpol 300 A1-ECO+/A2-ECO+

- | Qpol 300 A1-ECO+: single wheel grinder & polisher
- I Qpol 300 A2-ECO+: twin wheel grinder & polisher
- I Including polishing head ECO+
- I Single and central pressure
- I Variable speed of working wheel and polishing head
- Working wheel and polishing head: clockwise / counter-clockwise rotation
- I Working wheels separately controlled (Qpol 300 A2-ECO+)
- 4.3" Touch-Screen with intuitive ATM user software
- l 200 customized programs storable
- Adjustable swiveling stop position of polishing head
- Economic LED ilumination
- Manual water inlet
- Automatic water supply on the polishing head
- I Basin rinsing tube
- I Aluminium case, powder coated
- I Impact-proof plastic bowl
- I Incl. splashing ring and cover
- I USB plug for data exchange and software updates
- I Ethernet plug for online-diagnostics and user support
- Easy, fast and tool-free change of working wheel
 Easy cleaning/rinsing of bowl by lifting the platen (single-disc design)
- I Spin cycle feature (Cleaning Boost)
- I Combinable with dosing unit Qdoser ECO or Odoser ECO+
- 4-times dosing unit Qdoser ECO integrable in polishing head ECO+

Qpol	300	A1-ECO+	
------	-----	---------	--

200-240 V / 50/60 Hz (1Ph/N/PE) Order No.: M5631101

 100-120 V / 50/60 Hz
 100-120 V / 50/60 Hz

 (1Ph/N/PE)
 (1Ph

 Order No.: M5631106
 Order

Qpol 300 A2-ECO+ 200-240 V / 50/60 Hz (1Ph/N/PE) **Order No.: M5631111** 100-120 V / 50/60 Hz (1Ph/N/PE)

Order No.: M5631116

inlet sieve and

filter bag

I mobile

ACCESSORIES



SETTLING TANK



2-chambercompartment, 45 ltr.
for System lab cabinet (insertion mechanism)

referring height of System cabinet H 800 mm Order No.: A5810261 referring height of System cabinet H 900 mm Order No.: A5810237

WORKING WHEELS Qpol 300

I Single-disc design

Ø 250 mm Order No.: Z5631002 Ø 300 mm Order No.: Z5631007

CLAMPING RINGS Qpol 300

I for working wheels Qpol 300 M/A I plastic

Order No.: A5800496

Ø 250 mm

Order No.: Z5631004

Ø 300 mm

Order No.: Z5631009



ZUBHÖR

CONNECTION SET

	1	drain	tube
--	---	-------	------

1 armored tube

1 pressure tube

Ø 40 mm; 1.5 m long R ½"; 2 m long

3 m long with coupling and screw thread R3/8"

Order No.: Z5600009

STANDARD SAMPLE HOLDER L FOR SINGLE PRESSURE

Samples Dimensions

Order No.: Z5446026

more sample holders as of page 3.61

OPTION

DOSING BOTTLE Qdoser ONE



see page 3.53

6x Ø 50 mm

Ø 160 mm

BASIC SET Qpol 300 A1-ECO+

1 splash guard ring, 1 cover, 4 sealings plugs for handles

Order No.: Z5631012

BASIC SET Qpol 300 A2-ECO+

DOSING UNITS Qdoser ECO/ECO+

I see page 3.56

Qpol 300 A2-ECO+

2 splash guard rings, 2 covers, 4 sealings plugs for handles

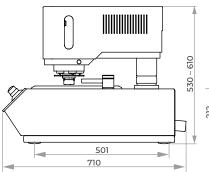
Order No.: Z5631013

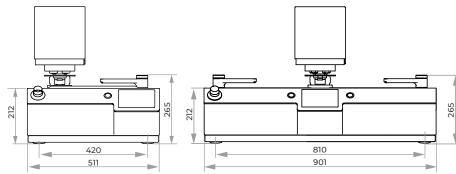


SPECIFICATIONS

Qpol 300 A1-ECO+ **Qpol 300 A2-ECO+** Ø 250/300 mm Ø 250/300 mm Working wheels Connected load 2.8 kVA 3.3 kVA Power supply 200-240 V / 50/60 Hz (1Ph/N/PE) 200-240 V / 50/60 Hz (1Ph/N/PE) 1 100-120 V / 50/60 Hz (1Ph/N/PE) 100-120 V / 50/60 Hz (1Ph/N/PE) 2 Speed 30-600 rpm 30-600 rpm ~ 901 x 530-610 x 710 mm ~ 511 x 530-610 x 710 mm **WxHxD** Weight 64-72 kg 78-85 kg POLISHING HEAD ECO+ **POLISHING HEAD ECO+** Single pressure 1-6 samples, max. Ø 50 mm 1-6 samples, max. Ø 50 mm Central pressure depending on holder depending on holder 30-160 rpm 30-160 rpm Speed variable Sample downforce variable Single pressure 5-80 N 5-80 N 20-350 N 20-350 N Central pressure

Qpol 300 A1-ECO+





qatm.com



AUTOMATIC GRINDING & POLISHING MACHINES SAPHIR 550 / SAPHIR 560



The Saphir 550 is a single wheel and the Saphir 560 is a twin wheel grinder and polisher with an innovative grinding and polishing head for working wheels Ø 200-300 mm.

The automatic protective hood integrated in the head sets a new standard for operational safety.

Single and central pressure, memory function, integrated dosing system, material removed measurement are only a few of the possibilities.

Motor-driven height setting with pneumatic clamping meets highest demands



GRINDING AND POLISHING HEAD


Through the individual pressure of the head, samples with different diameter and materials can be worked at the same time. It also has a memory function for the side and height setting. The grinding and polishing head is operated via a clearly laid out touch-display. Programs can be compiled here and then saved. Furthermore it is fitted with a quick-change function for the sample holders and clockwise and anticlockwise running directions.





MATERIAL REMOVED MEASUREMENT

The removal height can be pre-determined with 0.1 mm accuracy. The material removed measurement takes place automatically. After reaching the preset value, the machine switches off.



SAFETY

The preparation only starts when the transparent protective hood is extended. The working area is illuminated by energy-saving LEDs. Data safety is secured by enabling password protection for each individual program.

VARIABLE SPEED

The display on the grinder and polisher shows the speed digitally. The base speed can be infinitely adjusted between 50 and 600 rpm. The head speed is separately adjustable between 30 and 150 rpm. The speed can also be changed during the working sequence.

WATER

The automatically switched integrated basin rinsing is cooling the working wheel and cleaning the basin during the entire working process. The rinsing tap can be pulled out with the hose extension. Optimum distribution of water can be reached by swinging the tap left and right across the diameter of the working wheel..





Saphir 550/560

- I Saphir 550: single wheel grinder/polisher
- I Saphir 560: twin wheel grinder/polisher
- I single and central pressure
- l variable speed
- I electronic control with touch display
- programmable memory
- I polishing head: clockwise/anti-clockwise rotation
- I memory function for side and height adjustment
- I automatic protective hood
- I energy saving LED illumination of working area
- I integrated basin rinsing with cleaning and cooling function
- l automatic water solenoid
- I basin rinsing
- l incl. splash ring and cover
- I aluminium case, powder coated
- I impact-proof plastic bowl
- l e-Lab-ready

Saphir 550

Order No.: M5600130

Saphir 560 Order No.: M5600160

EQUIPMENT

POWER SUPPLY Saphir 550 Equipment 1 230 V/50 Hz (1Ph/N/PE) Order No.: A5600043 Saphir 550 Equipment 2 110 V/60 Hz (1Ph/N/PE) Order No.: A5600044

Saphir 560 Equipment 1 230 V/50 Hz (1Ph/N/PE) Order No.: A5600055 Saphir 560 Equipment 2 110 V/60 Hz (1Ph/N/PE) Order No.: A5600056

CONTROLLED REMOVAL

Equipment 1	Equipment 2
without controlled removal	with controlled removal
Order No.: A5600053	Order No.: A5600054





OPTION

- DOSING UNIT
- I integrated dosing nozzles
- I controllable via touch display, incl. memory function
- I 4x diamond suspension dosing
- I 1x lubricant dosing
- I 1x oxide polishing dosing

Order No.: A5400001

ACCESSORIES

BOTTLE HOLDER FOR DIAMOND SUSPENSION

I aluminium, powder coated

WxHxD 290 x 185 x 120 mm

Order No.: Z5410006



ACCESSORIES



SETTLING TANK



2-chambercompartment. 45 ltr. I for System lab cabinet (insertion mechanism)

referring height of System cabinet H 800 mm Order No.: A5810261 referring height of System cabinet

H 900 mm Order No.: A5810237

I inlet sieve and filter bag

I mobile

Order No.: A5800496

CONNECTION SET

1 drain tube 1 armored tube

1 pressure tube

Ø 40 mm; 1.5 m long
R ½"; 2 m long
R 3/8" coupling and

screw thread; 3 m

Order No.: Z5600009

BASIC SET SAPHIR 550 Order No.: Z5600012

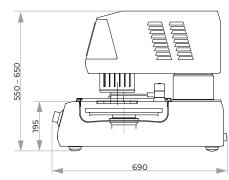
BASIC SET SAPHIR 560 Order No.: Z5600013

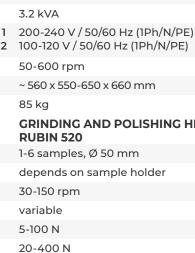
SPECIFICATIONS

Working wheels Connected load Power supply

Variable speed WxHxD Weight

Single pressure Central pressure Variable speed Pressure Central pressure Central pressure





Saphir 550

STANDARD SAMPLE HOLDER FOR SINGLE PRESSURE

Samples 6x Ø 50 mm Dimensions Ø 160 mm



Order No.: Z5400087

more sample holders as of page 3.61

5.5 kVA 200-240 V / 50/60 Hz (1Ph/N/PE) 100-120 V / 50/60 Hz (1Ph/N/PE) 50-600 rpm ~ 1020 x 550-650 x 660 mm 110 kg **RUBIN 520** 1-6 samples, Ø 50 mm depends on sample holder 30-150 rpm



Saphir 560 (O)1020

qatm.com

560

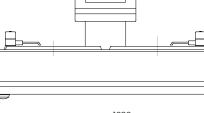
Saphir 560 Ø 200-300 mm

GRINDING AND POLISHING HEAD

variable

5-100 N

(O)



2

Saphir 550

Ø 200-300 mm

GRINDING AND POLISHING HEAD

20-400 N



AUTOMATIC GRINDING & POLISHING MACHINE QPOL XL



High sample throughput with maximum reliability: The Qpol XL for working wheels Ø 300/350 mm convinces as a robust and powerful powerhouse with unique removal capacity and ultimate preparation results.

With the highest stability of body and polishing

CONVENIENT OPERATION


The modern design of QATM's proven control software allows for intuitive and userfriendly operation. Standard preparation methods



and typical consumables are pre-installed.


- 7" touch screen
- I Status display and acoustic signal
- I Up to 200 programs and complete preparation methods storable
- I User Account Management with variable user rights
- I USB / Ethernet interface for remote maintenance and data transfer

head, the device opens the series of QATM floorstanding polishing machines. The integrated load cell and the new motorized force control allow defined material removal and highest process reliability. The storage of up to 200 preparation methods is possible in the intuitive software, as is professional user management.



CONVINCING PERFORMANCE DATA

The drive motor of the working wheel has a power of 2.2 kW and the polishing head of 1.1 kW. The speed of both systems can be operated in clockwise and counter clockwise direction as well as in oscillating movement.



REMOVAL MEASUREMENT

The QATM Qpol XL comes with a system for precise measurement of material removal – regardless of operating time, sample type, material and hardness, you can easily monitor the material height already removed.



CLEANING BOOST

The spin cycle function "Cleaning Boost" is integrated into the software and spins the residual liquid off the grinding/polishing medium at the end of the preparation process with max. rpm for 3 seconds.





BASIC MODULE

Qpol XL (basic unit)

- I single wheel grinding and polishing machine with central pressure
- I stable welded steel construction, powder coated variable speed of working wheel
- variable speed of grinding / polishing head grinding / polishing head: clockwise / counter-clockwise rotation
- adjustable pendulum movement distance for grinding / polishing head
- force control with electronic measuring system
- removal measurement
- integrated cleaning station (optional) with water, ethanol, air and spin cycle
- motorized swiveling dosing arm for even lubrication of the working wheel
- I modularly configurable dosing system with optional magnetic stirrer and level warning
- automatic water supply via dosing arm
- 7" touch screen with intuitive QATM user software
- 200 customized programs storable
- USB and Ethernet connection
- automatic safety hood
- cooling of working wheel and basin rinsing with interval
- spin cycle feature for working wheel (Cleaning Boost)
- impact-proof plastic bowl
- rinsing hose for manual cleaning
- integrable settling tank or recirculation cooling unit (optional)
- energy-saving LED illumination of the work area
- splash ring (selectable depending diameter)
- preparation for external suction system
- I manual mode for grinding and polishing

400 V / 50 Hz (3Ph/PE)

Order No.: M5700010

480 V / 60 Hz (3Ph/PE)

Order No.: M5700020

220 V / 60Hz (3Ph/PE)

Order No.: M5700030

EQUIPMENT **EQUIPMENT FOR** SETTLING TANK



Order No.: A5700032

- incl. 45 L settling tank PVC tank
- removable separating slide
- inlet sieve with filter bag and overflow
- mobile, without folding wheels

EQUIPMENT FOR RECIRCULATION **COOLING SYSTEM**

- I incl. 45 L recirculation cooling system
- I automatic shift valve for recirculation cooling system or drain
- | PVC tank
- I removable separating slide
- I inlet sieve with filter bag
- I mobile, without folding wheels

Order No.: A5700033

I without preparation for settling tank or recirculation cooling unit

Order No.: A5700031



EQUIPMENT DOSING SYSTEM



- I preparation for modularly configurable dosing system
- I requirement for the configuration of dosing modules (max. 6 bottles)
- I equipped with up to three dosing modules (can be ordered separately):
 - max. two dosing modules diamond polish
- max. one dosing module final polish
- I rinsing function for dosing hoses and nozzles with water
- I including magnetic stirrer for all suspension bottles (automatic control in software) (Dosing system standard plus)

Equipment dosing system standard:

Order No.: A5700042

Equipment dosing system standard plus:

Order No.: A5700043

Without equipment dosing system:

Order No.: A5700041

ACCESSORIES FOR DOSING SYSTEM

Dosing module diamond polish

- I two pumps for diamond suspensions or lubricants (water and alcohol based)
- Incl. two suspension bottles (refillable and removable)
- I level warning for both positions
- I backflushing function (software function)
- dosing interval adjustable (software function) т
- LED illumination in the dosing compartment
- I max. filling quantity: 1L per bottle

Dosing module diamond polish:

Order No.: Z5700011

Dosing module final polish

- I one pump for final polish suspension
- I one pump for diamond suspensions or lubricants (water and alcohol based)
- Incl. two suspension bottles (refillable and removable)
- I level warning for both positions
- I backflushing function (software function)
- dosing interval adjustable (software function)
- I LED illumination in the dosing compartment
- I max. filling quantity: 1L per bottle

Dosing module final polish:

Order No.: Z5700012

EQUIPMENT

CLEANING STATION



- I automatic cleaning of sample holders up to Ø 204 mm
- I cleaning media: water, ethanol and air
- I integration of the cleaning step in preparation processes
- I drying by spin cycle with max. 800 rpm (adjustable)
- I user-defined programming of cleaning process in software
- I level warning for ethanol containers
- I preparation for external suction (recommended when using ethanol)
- I tap water (drinking water) and compressed air required

With cleaning station:

Order No.: A5700022

Without cleaning station:

Order No.: A5700021

EQUIPMENT

MEDIA CONNECTIONS

- water in
- water drain
- I compressed-air (only in case of cleaning station)
- power supply
- I Ethernet

On back side of the machine:

Order No.: A5700011

On right-hand side of the machine:

Order No.: A5700012



SIGNAL LIGHT



- I LED-signal light with status displav
- I color coding according to DIN EN 60204-1

Order No.: A5700051



ACCESSORIES

WORKING WHEELS Qpol XL

Ø 300 mm

Order No.: Z5700022

Ø 350 mm

Order No.: Z5700021

CLAMPING RING Qpol XL

I for working wheels Qpol XL I plastic

Ø 300 mm

Order No.: Z5631009

STANDARD SAMPLE HOLDER

FOR CENTRAL PRESSURE Samples 7x Ø 50 mm

Samples Dimensions

Ø 203 mm

Order No.: Z5440014

more sample holders as of page 3.62



SPLASH RING Qpol XL

I made of resistant PVC

Ø 300 mm

Order No.: Z5700024

Ø 350 mm

Order No.: Z5700023

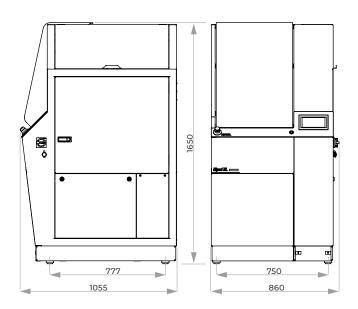
CONNECTION SET Qpol XL

1 HT pipe 2 HT bow 1 armored tube 1 pressure tube

Ø 50 mm, I m long
Ø 50 mm, 90°
R ½"; 2 m long with accessories
R 3/8" coupling and
screw thread; 3 m

Order No.: Z5700002

BASIC SET Qpol XL Order No.: Z5700001



SPECIFICATIONSConnected load6 kVAPower supply1400 V / 50 Hz (3Ph/PE)2480 V / 60 Hz (3Ph/PE)3220 V / 60Hz (3Ph/PE)

WORKING WHEELS

Drive power	2.2 kW (S1)
Diameter	Ø 300/350 mm
Variable speed	50-600 rpm
Direction of rotation	clockwise/anti-clockwise

SAMPLE HOLDER / GRINDING AND POLISHING HEAD

ORINDING AND POLISHING HEAD		
Drive power	0.75 kW (S1)	
Diameter	Ø 160 - 204 mm	
Variable speed	50 - 350 rpm	
Speed of "Cleaning Boost"	800 rpm	
Direction of rotation	clockwise/anti-clockwise	
Central pressure	50 - 750 N	

Qpol XL

Controlled removal	0.1 mm display accuracy
WxHxD	~ 860 x 1650 x 1055 mm
Weight	~ 420 kg

GRINDING

3.41

 \times



VIBRATORY POLISHING DEVICE QPOL VIBRO



USER INTERFACE

The innovative design of the Qpol Vibro software provides intuitive and user-friendly operation. 15 preparation methods for various materials are preinstalled, together with the appropriate consumables. The Qpol Vibro offers storage of up to 200 customized methods both on the device or on USB,

allowing a transfer of methods from one device to another.

These may be programmed without any restriction in duration or in vibration intensity.

The vibratory polishing device Qpol Vibro is designed for the virtually deformation-free preparation of specimen surfaces (specimens surfaces for polishing steps < 1 µm). It is ideal for further characterizations, e.g. EBSD (electron backscatter diffraction), AFM analysis and nanoindentation or micro hardness testing. The device is applicable for soft and ductile materials, like titanium-aluminum, pure copper and copper alloys, aluminum alloys, steel and nickel based alloys and may be operated in manual or automatic mode.



PLUGS

Connection to an exhaust air system improves health and safety conditions for the operator. Ethernet plug for remote control and service applications and USB plug to save and exchange data is integrated.

POLISHING BOWL

With a diameter of \emptyset = 308 mm the large bowl provides sufficient space for polishing of completely filled sample holders, large specimens, as well as for simultaneously polishing up to 21 specimens. Held by strong magnets the polishing bowl can be easily removed by pressing a button and exchanged by simply putting it back into the device.

The clamping ring protects the edge of the polishing cloth to ensure a long service life. The bowl is designed for the use of polishing cloths on magnetic systems. Consequently, the cloth is quickly and easily removed.

SURFACE-GUARD

The Surface-Guard (movement interval) offers advantages for corrosion-sensitive materials like cast iron and preserves the quality of the polished surface after a program has finished.





BASIC MODULE

Qpol Vibro

- I applicable for soft and ductile materials, like titanium-aluminum, pure copper and copper alloys, aluminum alloys, steel and nickel based alloys
- I large bowl with Ø=308mm for polishing large specimens, filled sample holders, and for simultaneous polishing of up to 21 specimens (Ø=30 mm, 1 1/4")
- I rapid changeable polishing bowl with magnetic system
- I Surface-Guard: protects the quality of the polished surface after running a preparation program
- I automatic frequency control from 60-120Hz, e.g. for mass variation I clearly ATM-User interface and touch screen
- pre-installed preparation methods and consumables for various materials
- I programmable and storable polishing recipes on the device or on USB I manual and automatic operation modus
- alert function (timer) indicating the finish of a program
- I low-noise operation, almost indefinite polishing time without supervision
- I vibrational motor with oscillation compensation
- I exhaust connection plug (exhaust connection for enhanced userfriendliness and safety)
- I soft closing clear-sighted hood protecting polishing cloth and specimens for contamination
- I vibration adsorbing construction
- I weight of 45 kg suitable as benchtop device

Order No.: M5651000

EQUIPMENT

POWER SUPPLY

Equipment 1 220-240 V 50/60 Hz (1Ph/N/PE) Order No.: A5651001

100-120 V

100-120 V 50/60 Hz (1Ph/N/PE) Order No.: A5651002

Equipment 2



ACCESSORIES

POLISHING BOWL (ADDITIONAL)

- I large bowl with Ø=308mm (inner diameter) for polishing large specimens, filled sample holders and for simultaneous polishing of up to 21 specimens (Ø=30 mm, 1 1/4")
- I ergonomic carrying handle for easy handling
- I fast and easy change of the bowl due to release button and magnetic system
- specially designed for polishing cloths of magnetic system
- l easy cleaning of bowl
- I polishing cloth meter: 300/305 mm (12")
- I lid protects cloth and suspension from contamination

Order No.: Z5651000





ACCESSORIES

SAMPLE HOLDER Qpol Vibro

- I for clamping of mounted samples
- I adding additional weights possible to increase surface pressure
- I specimen height max. 30 mm
- I slip ring of sample holder suppresses interactions with other sample holders in bowl

Sample Ø	25 mm (1")	
Weight	300 g	
add. weight	90 g	
Order No.: Z5651008		
Sample Ø	38/40 mm (1 1/2'')	
Weight	550 g	
add. weight	190 g	

Order No.: Z5651011

Sample Ø	30/32 mm (1 1/4")	
Weight	220 g	
add. weight	90 g	
Order No.: Z5651009		
Sample Ø	50 mm (2'')	
Weight	360 g	
add. weight	190 g	
Order No.: Z5651012		

0



LEVELLING PLATE Qpol Vibro

I for levelling of mounted specimens I suitable for samples with diameter 25-50 mm (1"-2")

Order No.: Z5651013

SPECIFICATIONS

SPECIFICATIONS		
Connected load		0.25 kVA
Drive power		135 VA
Power supply	1 2	220-240 V 50/60 Hz (1Ph/N/PE) 100-120 V 50/60 Hz (1Ph/N/PE)
Polishing bowl: inner diameter		Ø 308 mm
Polishing bowl: polishing cloth		Ø 300/305 mm (12")
Plugs		USB, Ethernet
Exhaust connection plug		Ø 40 mm
Ambient temperature		10-40 °C
IP Code		IP 22
WxHxD		~ 510 x 300 x 590 mm
Weight		~ 45 kg

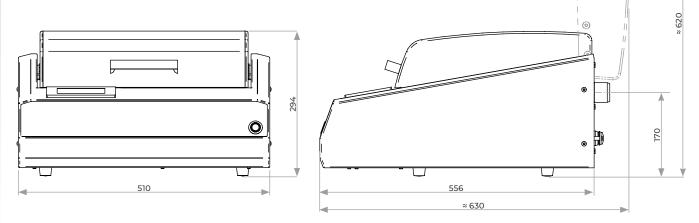


Figure: Basic unit without equipment, option and accessories. Further information on request.





DOSING UNIT

Dosing and bottles depot are easily accessible and clearly arranged in the cabinet. Optional level monitoring and magnetic stirrer.



The compact fully automatic grinding and polishing robot Qpol 250 BOT combines the complete grinding and polishing process, including ultrasonic cleaning in one machine.

16x disc changer, 6x dosing unit and an integrable sedimentation tank fits perfectly into the System lab.

Intuitive user interface via touch screen and a user friendly fixation system for central force sample holder enable preparation results in shortest time. All parameters can be adjusted during the automatic process.

SETTLING TANK

The insertible settling tank is invisibly integrated into the cabinet with all its connections (option).







DISC CHANGER

The storage elevator contains up to 16 different grinding discs, such as SiC paper or Galaxy discs. During cleaning the sample, the foil changer replaces the grinding media and fixes it with the Vacu-Jet system automatically.

CLEANING STATION

The cleaning station enables a fully automatic multi-step cleaning of the sample with water, air and alcohol. Cleaning times and steps are completely adjustable as needed. The ultrasonic cleaning station provides intermediate or final cleaning.





3.46



BASIC MODULE

- **GRINDING & POLISHING ROBOT Qpol 250 BOT**
- I grinding- and polishing robot with central pressure
- I intuitive operation via QATM touchscreen surface
- I variable speed control of working weel and polishing head
- I same & counter direction grinding
- I stock removal measurementI automatic abrasive changer (16-fold)
- automatic abrasive changer (16-1010
- I abrasive carier fastening by Vacujet
- I working wheel cooling / bowl rinsing with intervall switching I cleaning station with water, air and ethanol
- l ultrasonic cleaner
- 6-fold dosing unit
- I level warning dosing system (optional)
- I magnetic stirrer (optional)
- I storage drawer for abrasives (optional)
- I settling tank 45L (optional)
- I aluminium case, powder-coated
- I safety light barrier
- I LED working space lighting
- I preparation for air extraction
- I up to 200 programs with all parameters storable, protected per password
- I USB interface for creating program backup
- I e-lab ready

200-240 V, 50/60 Hz (1Ph/N/PE)

Order No.: M5805050

100-120 V, 50/60 Hz (1Ph/N/PE)

Order No.: M5805051

EQUIPMENT

DOSING

Equipment 1

I Dosing system basic

Equipment 2

I Dosing system standard I with level warning

I Dosing system standard plus

- I with level warning and
- magnetic stirrer

Order No.: A5805052

Equipment 3

Order No.: A5805050



I



ACCESSORIES

SETTLING TANK



Order No.: A5810237

I 2-chamber PVC tank 45 literI mobile, with insertion mechanism

for System Lab cabinets



ZUBEHÖR

CONNECTION SET Qpol 250 BOT

1 drain tube

1 armored tube 1 pressure tube Ø 50 mm; 1.5 m long R ½"; 2 m long R 3/8" coupling and screw

thread; 3 m

Order No.: Z5805001

BASIC SET Qpol 250 BOT

Order No.: Z5805002

SPECIFICATIONS

Connected load	3.7 kVA
Power supply	220 – 230 V 50/60 Hz (1PH/N/PE)

GRINDING STATION

Working wheel-Ø	250 mm
Working wheel speed	50 – 600 rpm

CLEANING STATION

Cleaning media	air, water, ethanol
----------------	---------------------

ULTRASONIC CLEANING STATION

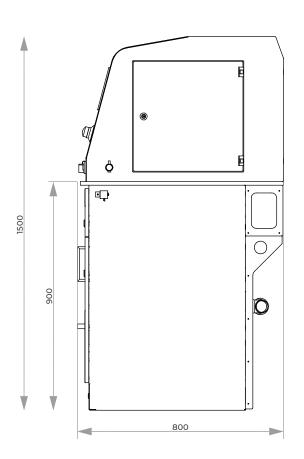
Capacity	2 ltr.
HF-power	50 W
Frequency	40 kHz

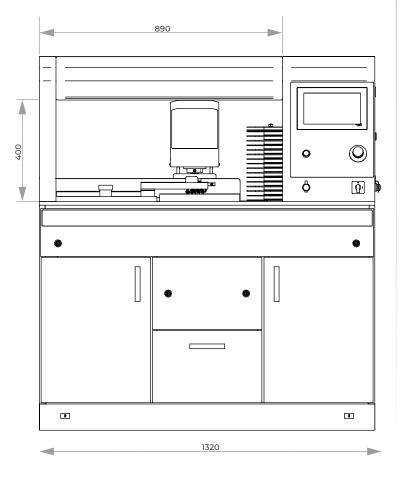
ABRASIVE CHANGER

Storage	16 different grinding media
abrasive-Ø	250 mm

GRINDING AND POLISHING HEAD

Speed	30 – 150 rpm, clockwise/anti-clockwise
Pressure	20 – 350 N
Controlled removal	automatic; 0.1 mm display accuracy
Sample holder	Ø 160 mm
WxHxD	~ 1320 x 1500 x 800 mm
Weight	~ 310 kg





GRINDING POLISHING ETCHING - GRINDING & POLISHING ROBOT - QPOL 250 BOT



GRINDING & POLISHING AUTOMAT QPOL 300 BOT



Designed and developed by QATM, the compact Qpol 300 BOT completely automates the grinding and polishing aspects of the specimen preparation process, including cleaning and drying. Simple touch-screen controls access all parameters and procedures. The Qpol 300 BOT ensures that each specimen is properly processed and guarantees reproducible results and, in addition more space for sample analysis.

MODULAR CONSTRUCTION

Elements for the Qpol 300 BOT come from the System Lab cabinets and equipment. Within the sturdy aluminium housing, it is possible to install 4 to 8 system work stations. Up to 11 different operations can be programmed and sequenced for a particular application. Options include pre-grinding, grinding and polishing as well as cleaning and drying in any combination.

The Qpol 300 BOT automatically proceeds from one step to the next, eliminating the manual, timeconsuming task of cleaning each sample holder between steps.

GRINDING AND POLISHING STATIONS

The Qpol 300 BOT is constructed with stations for complete materialographic operations from planar grinding through intermediate steps and final polishing. All stations are integrated into the system. The grinding and polishing discs are fixed onto the working wheels by using a vacuum (Vacu-Jet System) or magnetic disc system.

Each station can be configured for specific abrasive requirements. Water, diamond suspensions, diamond lubricant and oxide dispensing are fully integrated and controlled via programming. Grinding and polishing stations can also include fully automatic protective covers to maintain a clean work environment.



GRINDING AND POLISHING HEAD

The grinding and polishing head picks up a sample holder from the stack and travels to individual work stations to perform each cycle in the proper sequence. Upon completion, the head returns the holder to the stack. The use of two heads allows simultaneous grinding and polishing and optimizes the Qpol 300 BOT when preparing multiple specimen holders.

SAMPLE HOLDER STACK

The sample holder racking system holds up to 12 sample holders. After starting the machine, the holders are taken out automatically for processing. After processing, the completed sample holders are returned to their original position with the polished surface facing upwards.




FOIL CHANGER

In the storage elevator, there are four compartments for disposable grinding discs, such as SiC paper. The vacuum exchange arm grips the pre-selected SiC paper and places it onto the wheel. The Vacu-Jet system then operates immediately, securing the disc to the plate automatically. When finished, the used grinding paper is discarded.

WARM AIR DRYING

After final cleaning, a programmable warm air blower dries the samples with the polished side upwards. Then the dry samples are stored in the sample stack. The drying time is programmable.





ETCHING

POLISHING

GRINDING



ULTRASONIC CLEANING STATION

The ultrasonic cleaning station provides intermediate or final cleaning. Cleaning time and sequence is easily programmable. The cleaning tank includes heating with variable temperature control. A recirculation filter system, which lengthens the useful life of the cleaning fluid and optimizes the final result, is also available.

HIGH SPEED CLEANING STATION

The cleaning station enables a fully automatic cleaning of the sample. The multi-step cleaning is carried out with water, air and alcohol. Cleaning times and steps are completely adjustable as needed.





SURFACE GRINDING STATION

The high speed grinding station planes the surface of the sample very quickly using an abrasive stone. The fully enclosed stone has an integrated recirculation coolant system in the cabinet. SiC and Al_2O_3 grinding stones are kept flat by an automatic diamond dressing device with adjustable dressing depths and intervals.

The wearing surface of our standard grinding stone with glued carrier plate is 30 mm.

For diamond grinding disc applications, a cup-wheel with sample holder adaption is available for dressing the diamond surface in freely configurable intervals.









TOUCH SCREEN CONTROL

Simple operation with drag-and-drop graphical touch-screen controls at the central panel that can slide to any work station. For each step, the screen shows a graphical representation of the working position. It is possible to follow the processing sequence in real time. The process sequence can be stored and then recalled as a complete program. A large number of programs can be stored and then recalled as needed. As standard equipment, there is a LAN connection for remote maintenance and monitoring by your facility or by QATM. This enables the recognition and removal of faults/errors or downloading of updates and procedures.

DATA TRANSFER

The QATM central lab is always looking for solutions for your problems. We can develop an optimum procedure for a particular sample and send it to you via data transfer. Acquired data can also be exchanged via an internal network. This enables reproducibility and comparison of procedures and parameters anywhere, anytime.



5 stations

- 1 Movable control panel (sideway) with touch screen control; individually programmed preparation cycles can be saved
- (2) Polishing head: clockwise/anti-clockwise rotation
- 3 Holder stack for six sample holders
- (4) Two grinding and polishing stations with variable speed of working wheels
- 5 Fully-automatic sample cleaning with water, Ethanol, air
- 6 Warm air dryer with timer
- (7) Grinding station with four different grinding media/grains stored in foil changer
- 8 Dosing drawer for storing of polishing suspensions
- 9 Settling tank



SPECIFICATIONS

Connected load	depends on equipment: 4.3-15.6 kVA
Power supply	400 V/50 Hz

GRINDING AND POLISHING STATION

Working wheels	up to Ø 300 mm
Speed	50-600 rpm
Stations	1

GRINDING STATION

Grinding stone	Ø 350 mm
Speed	50-600 rpm
Lines	1

CLEANING STATION

Cleaning media	air, water, ethanol (option)
Process	time and steps can be set as needed
Stations	1

ULTRASONIC CLEANER

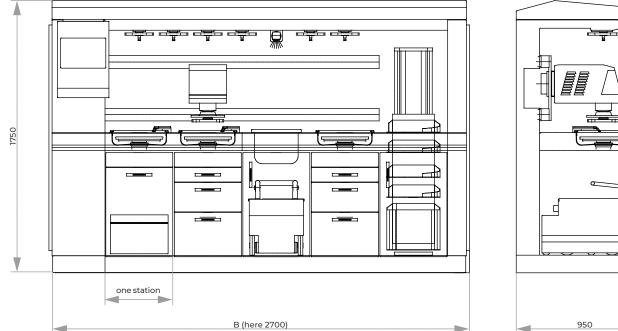
Volume	6.5 ltr.
HF-power	400 W
Stations	1

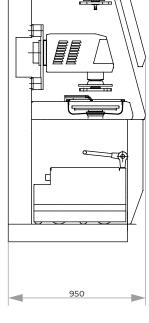
FOIL CHANGER


Storage	4 different grinding media
Grinding paper	Ø 300 mm
Stations	2

GRINDING AND POLISHING HEAD

Central pressure	50-4	50 N, v	ariable	e	
Speed		0 rpm wise/a		ockwis	e
Pressure	varia	ble			
Controlled removal	autor	matic			
Sample holder	Ø 160)/185/2	04 mr	n	
Weight	117 kg	9			
Stations	4	5	6	7	8
Dimension W	2260	2700	3140	3580	4020
HxD	1750	x 950 r	nm		















The Qdoser ONE dosing system is an easy-to-use solution for manual or semi-automatic polishing processes. QATM's standard suspension and lubricant bottles can be quickly screwed on the dosing attachment. The dosing volume is closely





and continuously controlled with an adjusting screw. The system can be mounted to the polishing heads Qpol GO and ECO. If used with manual grinding/polishing machines, a stand with suction cups can be placed on the machines.

BASIC MODULE

Qdoser ONE

- I Standard QATM suspension bottle (1000 ml)
- Dosing attachment for screwing onto the standard dosing bottles
- I Dosage adjustable with adjusting screw

Order No.: Z5631015

ACCESSORIES

Qdoser ONE Holder

- I Easy to apply to the polishing head Qpol GO or ECO
- I Quick and easy bottle exchange

Qdoser ONE Stand

- I Stand for holding Qdoser ONE
- I Stand can be freely positioned on the grinding machine
- I Suction pads for fixation on grinding and polishing machines
- I Quick and easy bottle exchange

Order No.: Z5631016



DOSING UNIT QDOSER GO



The Qdoser Go automatic dosing unit may be used in combination with all manual grinders & polishers Qpol 250/300 M.

The 4 screwable 500 ml glass bottles can hold 3x diamond suspensions and 1x lubricant or 4x diamond suspensions Dia-Complete and can be filled through a separate lid, even during operation. They are quickly removed for easy cleaning.

A backflushing function keeps the hoses clean.



SUSPENSION TANK

The glass bottles have a capacity of 500 ml. They may be filled through a separate inlet in the lid any time once they have been inserted. They automatically lock into place when being inserted and are easily removed.



DOSING ARM

The dosing arm with dosing nozzles may be freely positioned on the grinding & polishing machine. The dosing is controlled via the Qdoser GO operating panel.





BASIC MODULE

Qdoser GO

- Automatic dosing unit for 3x diamond suspension and 1x lubricant or 4x diamond suspension Dia-Complete
- I Dosing interval adjustable
- I Reverse rinsing function
- | Manual or automatic mode
- I For all grinders and polishers
- I Suspension containers refillable and removable

100-240 V / 50/60 Hz (1Ph/N/PE)

Order No.: M6300050

OPTION

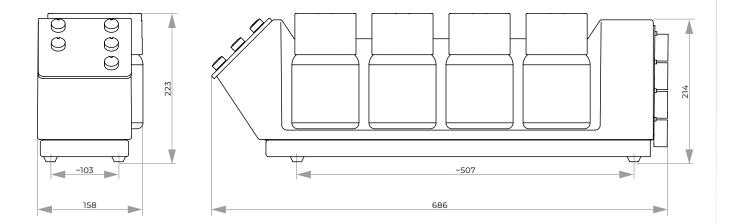
HOLDER FOR DOSING NOZZLES (MANUAL)

4 nozzles

 $\,$ Combinable with Saphir grinders and other brands $\,$ Arm W x H x D: 250 x 55 x 50 mm

Order No.: A6300051

SPECIFICATIONS	
Bottles	4
Capacity	500 ml
Connected load	0.2 kVA
Power supply	100-240 V / 50/60 Hz (1Ph/N/PE)
WxHxD	~ 158 x 223 x 686 mm
Weight	~ 9 kg





DOSING UNITS QDOSER ECO / QDOSER ECO+



DOSING

The dosing nozzles are easily attached to the grinding and polishing head. The dosing is controlled fully automatically by the software of the Qpol devices.



The Qdoser ECO and Qdoser ECO+ fully automatic dosing units speed up grinding and polishing processes in the materialographic laboratory and are designed for use with the automatic grinding machines of the Qpol 250/300 A series.

4 screwable 500 ml glass bottles can hold diamond

suspensions, lubricant or final polishing suspensions and can be filled through a separate lid, even during operation. They are quickly removed for easy cleaning.

A backflushing function keeps the hoses clean.



SUSPENSION TANK

The glass bottles have a capacity of 500 ml. They may be filled through a separate inlet in the lid any time once they have been inserted. They automatically lock into place when being inserted and are easily removed. If required, the station for final polishing suspension can be extended to 1 L capacity on the Qdoser ECO+



MAGNETIC STIRRER (OPTIONAL)

The magnetic stirrer integrated in the control unit of the Qpol 250/300 A series prevents the suspension from settling in the bottles.

The automatic stirring of the suspensions ensures a good preparation result due to the optimal distribution of the abrasive particles in the suspension before use.





OPTION

MAGNETIC STIRRER ECO/ECO+

4 stirrers

I Combinable with Qpol 250/300 A devices

Order No.: A6300052

BASIC MODULE

Qdoser ECO / Qdoser ECO+

- I Automatic dosing unit
- I Dosing interval adjustable
- I Reverse rinsing function
- I Controlled by the control software of the Qpol series
- I Suspension containers refillable and removable

Qdoser ECO

- I For 3x diamond suspension and 1x lubricant or 4x diamond suspension Dia-Complete
- I For all Qpol 250/300 A grinders/polishers

Order No.: M6300060

Qdoser ECO+

For 3x diamond suspension, lubricant or All-In-One diamond suspension and 1x final polishing suspension
Only for Qpol 300 A-ECO+ grinders/polishers

Order No.: M6300070

OPTION (FOR QDOSER ECO)

CONNECTION VERSIONS

I Connection version Qpol 250 A1/A2 ECO I Connection version Qpol 300 A1/A2 ECO+

Order No.: A6300050

Order No.: A6300053

OPTION (FOR QDOSER ECO+)

CONNECTION VERSIONS

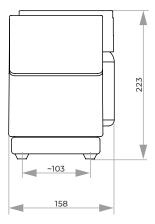
I Connection version Qpol 300 A1/A2 ECO+

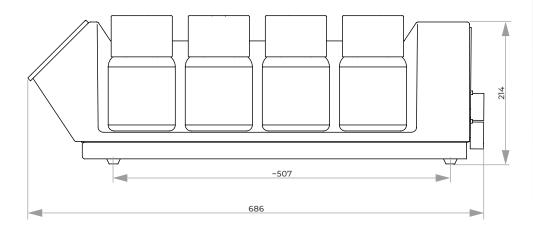
Order No.: A6300070

ACCESSORIES (FOR QDOSER ECO+) EXTENSION FOR FINAL POLISHING SUSPENSION

- I Extension for final polishing suspension
- to 1 L- suspension supply bottle
- Order No.: Z6300070

SPECIFICATIONS	
Bottles	4
Capacity	500 ml
WxHxD	~ 158 x 223 x 686 mm
Weight	~ 9 kg







SYSTEM LAB SETTLING TANK

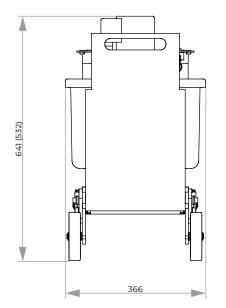


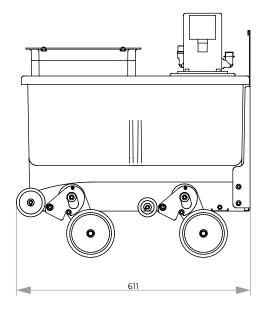


Settling tank with insertion mechanism for System lab cabinets of height 800 or 900 mm

SYSTEM INTEGRATION

The insertion mechanism retracts the wheels mechanically when sliding in and out the Lab system cabinet, so that the sedimentation tank or the recirculation cooling does not need to be lifted, especially when filled. The tank with its connections disappears completely in the system cabinet. The System settling tank without insertion mechanism is mobile as well.





CATA ACCESSORIES FOR AUTOMATIC GRINDING & POLISHING MACHINES LEVELLING





CENTRAL PRESSURE				
LEVELLING PLATE				
sample holder	sample protru	ding		
Ø 130 mm	2 mm	Order No.: 05400356		
Ø 130 mm	4 mm	Order No.: 05400372		
Ø 160 mm	2 mm	Order No.: 05400114		
Ø 160 mm	4 mm	Order No.: 05400246		
Ø 185 mm	2 mm	Order No.: 05400188		
Ø 185 mm	4 mm	Order No.: 05400260		
Ø 204 mm	2 mm	Order No.: 05400194		
Ø 204 mm	4 mm	Order No.: 05440021		

CENTRAL DESSUIDE

LEVELLING DEVICE WITH UNLOADING AID

The pneumatic fixation enables levelling of sample holders for central pressure quickly and effortlessly. The sample distance is adjustable and universally suitable for all standard sample diameters. The unloading aid provides gentle unloading of the prepared samples.



CENTRAL PRESSURE

LEVELLING DEVICE WITH UNLOADING AID I aid for plane-parallel sample fixation

Sample holder Sample distance Compressed air required Ø 160, 185, 204 mm variable, 1-6 mm 6 bar

Order No.: M1320002

ACCESSORIES

CONNECTION SET

1 pressure tube 3 m, with coupling and connection thread R 3/8"

Order No.: Z1320000



ACCESSORIES FOR QPOL- AND SAPHIR DEVICES WORKING WHEELS, CLAMPING RINGS, CARRIER WHEELS, SPLASH RINGS





9	(-

1	.()	



ACCESSORIES Qpol

WORKING WHEELS Qpol
I innovatine mounting system for working wheel
I for use without carrier plate

	Order No.:
Ø 200 mm	Z5631001
Ø 250 mm	Z5631002
Ø 300 mm	Z5631007

CLAMPING	RINGS Qpoi
l plastic	
	Order No.:

 Ø 200 mm
 Z5631003

 Ø 250 mm
 Z5631004

 Ø 300 mm
 Z5631009

ACCESSORIES SAPHIR

WORKING WHEELS SAPHIR I aluminium anodized

	Order No.:
Ø 200 mm	Z5610034
Ø 230 mm	Z5610030
Ø 250 mm	Z5610031
Ø 300 mm	Z5610032

CLAMPING RINGS SAPHIR

l plastic Order No.: Ø 200 mm 05610228 Ø 230 mm 05610227 Ø 250 mm 05610226 Ø 300 mm 05610225

CARRIER WHEELS SAPHIR

I for other brands on request

Order No.:
05610037
05610058
05610057
05610059

SPLASH RINGS Qpol

l plastic	
	Order No.:
for Qpol 200:	
Ø 200 mm	05632023
for Qpol 250:	
Ø 200 mm	Z5631020
Ø 250 mm	Z5631021
for Qpol 300:	
Ø 250 mm	Z5631022
Ø 300 mm	Z5631023
for Qpol XL:	
Ø 300 mm	Z5700024
Ø 350 mm	Z5700023

3.60

qatm.com

ACCESSORIES FOR QPOL- AND SAPHIR DEVICES SAMPLE HOLDERS

WHICH SAMPLE HOLDER FITS WHICH DEVICE?

DEVICE	SINGLE PRESSURE	CENTRAL PRESSURE
Saphir 550 / 560	see page 3.62	Sample holder <mark>L</mark>
Qpol GO	Sample holder S	-
Qpol ECO (as of 2022, 6x Ø 40 mm)	Sample holder M	Sample holder M
Qpol ECO+ (max. Ø 185 mm)	Sample holder L	Sample holder L
Qpol XL	-	Sample holder L
Qgrind XL	-	Sample holder <mark>L</mark>
Qpol 250 BOT (max. Ø 160 mm)	-	Sample holder <mark>L</mark>
Qpol 300 BOT	-	on request
DISCONTINUED DEVICE	SINGLE PRESSURE	CENTRAL PRESSURE
Saphir 520 / 530	on request	Sample holder M
Saphir 375	-	Sample holder <mark>L</mark>
Qpol ECO (until 2021, 5x Ø 40 mm)	on request	Sample holder <mark>M</mark>



GRINDING POLISHING ETCHING

3.61

qatm.com



SINGLE PRESSURE (FOR QPOL DEVICES)

I made of stainless steel I incl. adaption

SAMPLE HOLDER S

for polishing head GO



I Dimensions Ø 120 mm

Size	Order No.:
4x Ø 25 mm	Z5450001
4x Ø 30 mm	Z5450003
4x Ø 40 mm	Z5450008
4x Ø 1"	Z5450002
4x Ø 1 1/4"	Z5450004
4x Ø 1 1/2"	Z5450007



Insert suitable distance rings

SAMPLE HOLDER M for polishing head ECO



I Dimensions Ø 130 mm

Size	Order No.:
6x Ø 25 mm	Z5445020
6x Ø 30 mm	Z5445022
6x Ø 40 mm	Z5445025
6x Ø 1"	Z5445021
6x Ø 1 1/4"	Z5445023
6x Ø 1 1/2"	Z5445024
3x 55 x 30 mm	Z5445026

ACCESSORIES

I made of stainless steel DISTANCE RINGS M for polishing head ECO

lset	6 pcs. /. Ø	
for sample hold	der 6x Ø 40 mm	
Size	Order No.:	
Ø 25 mm	05445011	
Ø 30 mm	05445010	
for sample holder 6x Ø 1 1/2"		
Ø 1"	05445013	
Ø 1 1/4"	05445012	

SAMPLE HOLDER L

for polishing head ECO+



I Dimensions Ø 160 mm

Size	Order No.:
6x Ø 25 mm	Z5446020
6x Ø 30 mm	Z5446022
6x Ø 40 mm	Z5446025
6x Ø 50 mm	Z5446026
6x Ø 1"	Z5446021
6x Ø 1 1/4"	Z5446023
6x Ø 1 1/2"	Z5446024
6x Ø 2"	Z5446027
3x 55 x 30 mm	Z5446028
3x 60 x 40 mm	Z5446029

DISTANCE RINGS L

for polishing head ECO+

lset	6 pcs. /. Ø	
for sample holder 6x Ø 50 mm		
Size	Order No.:	
Ø 25 mm	05446012	
Ø 30 mm	05446011	
Ø 40 mm	05446010	
for sample holder 6x Ø 2"		
Ø 1"	05446015	
Ø11/4"	05446014	
Ø11/2"	05446013	

SINGLE PRESSURE (FOR SAPHIR 550/560)

I incl. adaption

SAMPLE HOLDER

I Dimensions Ø 160 mm

Size 6x Ø 50 mm

-	
Order No.:	
Z5400087	

DIS	STANCE	RINGS
-		-

1 set	6 pcs. /. Ø
Size	Order No.:
Ø 25 mm	05400086
Ø 30 mm	05400085
Ø 32 mm	05400084
Ø 40 mm	05400082

lset	6 pcs. /. Ø
Size	Order No.:
Ø 1"	05440138
Ø 1 1/4"	05440139
Ø 1 1/2"	05400083

ACCESSORIES FOR QPOL- AND SAPHIR DEVICES ETCHING

DOLISHING

GRINDING





Central pressure requires levelled samples

CENTRAL PRESSURE SAMPLE HOLDER M (TEAR SHAPE) for polishing head ECO



I made of stainless steel

Samples	5x Ø 20-40 mm	
Dimensions	Ø 130 mm	
Order No.: Z5445036		

Qpol 250 BOT, Qpol XL, Saphir 550/560

SAMPLE HOLDER L

for polishing head ECO+,

(TEAR SHAPE)

I incl. adaption

6x Ø 20-40 mm Samples Dimensions Ø 160 mm Order No.: Z5446038

CENTRAL PRESSURE					
SAMPLE HOLDE	R M (3-POINT-	FIXATION)	SAMPLE HOLDER L (3-POINT-FIXATION)		
for polishing head	ECO		for polishing head Qpol 250 BOT, Qp		1560
			Qp01250 BO1, Qp	or AE, Saprin 550,	/300
	66			CODA.	
K	A DAY A				
	e Qe	4			
	Cardin .	F			
	$\langle 0 \rangle$				
			1	007	
l especially suitabl	le for hot mounte	ed samples	incl. adaption		
I made of stainless	made of stainless steel				
Size	Order No.:	Dimensions	Size	Order No.:	Dimensions
8x Ø 25 mm	Z5445030	Ø 130 mm	12 x Ø 25 mm	Z5446030	Ø 160 mm
8x Ø 30 mm	Z5445031	Ø 130 mm	8 x Ø 30 mm	Z5446031	Ø 160 mm
5x Ø 40 mm	Z5445034	Ø 130 mm	6 x Ø 40 mm	Z5446034	Ø 160 mm
			5 x Ø 50 mm	Z5446035	Ø 160 mm
			3 x Ø 60 mm	Z5446042	Ø 185 mm
			5 x Ø 70 mm	Z5446044	Ø 204 mm
8 x Ø 1"	Z5445030	Ø 130 mm	12 x Ø 1"	Z5446030	Ø 160 mm
8 x Ø 1 1/4"	Z5445032	Ø 130 mm	8 x Ø 1 1/4"	Z5446032	Ø 160 mm
6 x Ø 1 1/2"	Z5445033	Ø 130 mm	6 x Ø 1 1/2"	Z5446033	Ø 160 mm
			5 x Ø 2"	Z5446035	Ø 160 mm
3x 55 x 30 mm	Z5445035	Ø 130 mm	3x 55 x 30 mm	Z5446036	Ø 160 mm
			3x 60 x 40 mm	Z5446037	Ø 160 mm
			3x 70 x 40 mm	Z5446043	Ø 185 mm
			3x 100 x 50 mm	Z5446045	Ø 204 mm



VARIO-SAMPLE HOLDER



I fixing, grinding and polishing of samples with big dimensions or complicated geometries

I made of anodized aluminium

I incl. adaption

suitable sample holder on request



Examples for application





SPECIAL SAMPLE HOLDERS













The problem of clamping samples with special dimensions can be solved with special sample holders.













SPECIAL SAMPLE HOLDERS

SPECIAL SOLUTIONS

GRINDING POLISHING ETCHING



ELECTROLYTIC POLISHER & ETCHER QETCH 1000



The Qetch 1000 is a fully automatic electrolytic polisher and etcher with intuitive touch-screen operation. Polishing and etching unit and control unit are separated, also the Qetch 1000 can be used in the lab fume cabinet. A scan function displays the current voltage curve of a material and provides polishing results quickly without structural changes. Handling of the polishing and etching unit was facilitated significantly by the interchangeable l ltr. electrolytic tanks. Different electrolytes can be changed and easily stored with lid. The unit is cleaned with water by a washing program.

5 51 5

EASY OPERATION

Qetch 1000 provides maximum safety and flexibility for the user during the polishing & etching process by intuitive touchscreencontrol. Separation of polishing & etching unit from control unit enables operation within a lab fume cupboard.

Option for connecting an additional and an external etching unit increases time saving applications. The chemical-resistant plastic vessels, also for storage of the electrolytes, are quick and easy to change.

TOUCHSCREEN-CONTROL

The QATM touchscreen surface allows intuitive operation even with gloves.

Up to 200 programs with all parameters can be stored and protected with password (incl. labelling field).



POLISHING AND ETCHING UNIT

The chemical resistant coated stainless steel housing has a large polishing table and can also be used separated from the control unit, e.g. in a lab-fume cabinet.







BASIC MODULE

Qetch 1000 CONTROL UNIT

- I intuitive operation via QATM Touchscreen surface, even with gloves
- I up to 200 programs with all parameters storable, protected per password (incl. free labelling field)
- I current & voltage diagram in real time
- I scan function for displaying a current-voltage characteristic graph
- USB interface for creating program backup
 media preparation for connecting a polishing & etching unit and an external etching unit (optional: connection for 2nd polishing & etching unit)
- I variable output voltage and process durationI automatic cooling control for mains water or
- recooling (current supply via Qetch 1000) I Aluminium housing, powder-coated
- l e-lab ready

Order No.: M6202000

EQUIPMENT

POWER SUPPLY Equipment 1 230 V/50 Hz (1Ph/N/PE) Order No.: A6202000

Equipment 2

110 V/60 Hz (1Ph/N/PE) Order No.: A6202001

POLISHING & ETCHING UNITS

Equipment 1



- Polishing & etching unit I large polishing table incl. set of masks (5 pcs.)
- I touch-free pump drive (magnetic clutch) I stainless steel start button
- with integrated LED status display
- I exchangeable I ltr.electrolyte tank made from chemical-resistant plastic (incl. lid)
- I max. standard sample height 50 mm (higher samples with ext. anode via magnetic or croc. clips)
- I polishing & etching unit can be operated separately from control unit e.g. in lab fume cabinet
- I housing made from rust-free stainless steel (chemical-resistant coating) with drip tray
- I incl. connection set (electricity/water)



Equipment 2

External etching unit l etching beaker ade from stainless steel l volume 1200 ml

Automatic drive	0-60 V	
ØxH	~ 120 x 120 mm	
Weight	~ 0.5 kg	
Order No.: A6202004		

Order No.: A6202003

3.67

qatm.com



OPTION

EXTENSION FOR CONNECTION

I connection plugs for second etching/polishing unit Qetch 1000

Order No.: A6202005



ACCESSORIES

SET OF MASKS (5 PCS.)



Order No.: Z6202001

ELECTROLYTE VESSEL



volume 1 Ltr.incl. covermade from chemicalresistant plastic

Order No.: Z6202002

CONNECTION SET Qetch 1000

2x pression tubes R ½"; 2 m Order No.: Z6202003

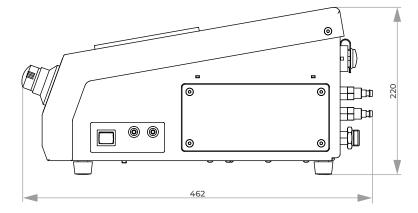


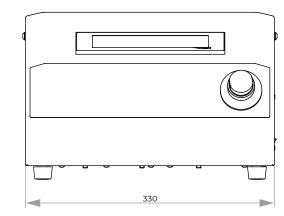




SPECIFICATIONS

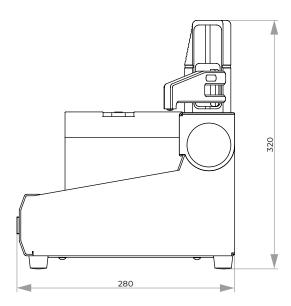
CONTROL UNIT				
	2 kVA			
	220-240 V / 50/60 Hz (1Ph/N/PE) 110-120 V / 50/60 Hz (1Ph/N/PE)			
	0-14 A			
	0-90 V ± 0.1V regulated			
	~ 330 x 220 x 462 mm			
	~ 7 kg			

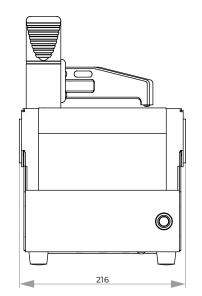




SPECIFICATIONSPOLISHING & ETCHING UNITPolishing duration1 sec.-25 min.

Etching duration	1 sec5 min.
Automatic drive	0-90 V
Polishing desk	~ 160 x 150 mm
WxHxD	~ 216 x 320 x 280 mm
Weight	~ 4 kg







ELECTROLYTIC POLISHER & ETCHER QETCH 100 M



POLISHING UNIT

The polishing head is integrated in the handle. Polishing and etching gets automatically ready by touching the piezo button in the handle. A multi-coloured LED on the handle indicates all program states. The operator can focus his attention completely to the checkpoint. The handle is connected to the unit by a flexible hose. For flat surfaces, the exchangeable sealing-lip ring is especially suitable. Complex surfaces (e.g. angled areas) can be examined by using an additional flexible end piece which can be cut to size individually. The pump's adjustable performance allows an infinitely variable flow rate regulation of electrolyte.



The epoxy-coated aluminium housing meets highest demands on fuctionality, stability and design. All sensitive parts are well protected for transport and local operation. For maximum comfort the Qetch 100 M is equipped with handle and carrying strap.

CONTROL PANEL

The LC-display clearly shows all important parameters like current, voltage, time as well as the charge of battery. All parameters can be adjusted via control panel during operation. You can choose between constant current and constant voltage.

The Qetch 100 M is a mobile battery supplied

construction, ideal for use outside of the lab.

The simple operation simultaneous with high

electrolytic polisher and etcher.

functionality is matchless.

It convinces by its compact and robust

BATTERY SUPPLIED OPERATION

The high capacity lithium battery allows with a single charge approximately 150 simple etching/polishing cycles including pre-grinding (state of charge display, charging and mains operation via external power supply). Up to 30 examinations are possible by using the mobile grinder at the same time.

INNOVATIVE DETAILS

Micro motor, straight handle and accessories of our mobile grinder Qpol 30 can optionally be connected directly to the controlling unit of the Qetch 100 M (suitable storage area inside the case). The electrolyte tanks are replaceable and with screwed top for external storage. The integrated return-flow filter optimizes the life time of the electrolyte.



SAFETY FUNCTIONS

An additional locking valve allows the flow of the electrolyte only during the cycle.





BASIC MODULE

Qetch 100 M

- I mobile electrolytic polisher and etcher
- I fully automatic, microprocessor controlled programm sequence
- I battery supplied by high capacity lithium battery
- l operation and charging by external power supply
- I polishing head with automatic start-stop function and multicolour LED for displaying current operating states
- I infinitely variable flow rate regulation of electrolyte
- I additional locking valve to avoid leakage of electrolyte
- I control panel with clear LC display
- variable power and voltage supply, adjustable time
 return-flow filter (filter pads exchangeable without tool)
- I replaceable electrolyte tank
- I flexible, exchangeable sealing-lip ring for flat surfaces; additional end-piece which can be cut to size for examination of complex surfaces (e.g. angled areas)
- I solid epoxy-coated aluminium case with carryingsling and handle
- I prepared for storing up and controlling manual grinder Saphir 300 (option)
- I incl. maintenance set

Order No.: M6201000

EQUIPMENT POWER SUPPLY Equipment 1

230 V/50 Hz (1Ph/N/PE) Order No.: A6201000 Equipment 2 110 V/60 Hz (1Ph/N/PE) Order No.: A6201001

FACILITY FOR TRANSPORTABLE GRINDER AND POLISHER

Equipment 1 without facility Order No.: A6201004 Equipment 2 with facility Order No.: A6201005



ACCESSORIES

TRANSPORTABLE GRINDER AND POLISHERvariable speed1000-14000 rpmOrder No.: Z6201002Variable Speed



BOTTLE FOR ELECTROLYTE I with screw top Volume 1 ltr. Order No.: 95003955

qatm.com



ACCESSORIES

ACCESSORIES SET FOR QETCH 100 M IN SUITCASE

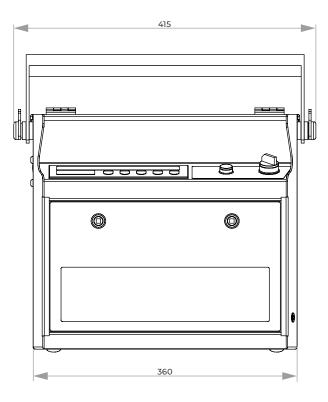


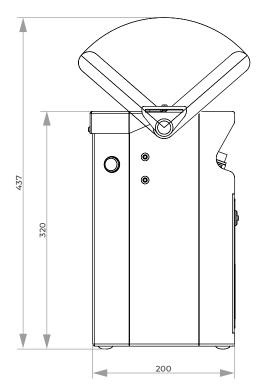
I set including Order No.: Z6201001

5x V-Ring Order No.: 95003606 1x profile ring-material (~ 150 mm) Order No.: 06201052 1x flexible end piece for profile ring Order No.: 06201051 1x tube cutter Order No.: 95004030 10x filter pads (Ø 40.5 mm) Order No.: 95003985 1x dolphin connector Order No.: 82000374

SPECIFICATIONS

Power	160 W	
Voltage	90 V DC	
External power supply	1 230 V/50 Hz (1Ph/N/PE) 2 110 V/60 Hz (1Ph/N/PE)	
Polishing area	~ Ø 9 mm	
WxHxD	~ 415 x 400 x 200 mm	
Weight	~ 8.5 kg*	
* without electrolyte (~ 1 ltr.)		







4. HARDNESS TESTING/ ANALYZING

TU P NA O



CONTENT HARDNESS TESTING/ANALYZING

HARDNESS TESTING		PAGE
Hardness testers acc. to Vickers, Brinell, Knoc	pp & Rockwell	4.4
Qness 60 A/A+ EVO	Micro Hardness Tester	4.5
Qness 250/750/3000 CS/C/M/E EVO	Macro Hardness Tester	4.5
Qness 150 CS ECO	Rockwell Hardness Tester	4.6
Premium Hardness Test Blocks		4.6
ANALYZING		PAGE
Qeye 800	Optical Analyzer	4.7



Qness 60 A/A+ EVO



Qness 250/750/3000 CS/C/M/E EVO



Qness 150 CS ECO



Hardness Test Blocks



Qeye 800



HARDNESS TESTERS VICKERS, BRINELL, KNOOP & ROCKWELL

The QATM hardness tester portfolio covers the entire test load range from 0.25 gf to 3000 kgf as well as all standard test standard test methods such as Vickers, Brinell, Knoop & Rockwell. The automated hardness testers are characterized by technical innovations, extreme precision, modern design and highest ease of use and feature advanced interfaces.



HARDNESS TESTERS

MICRO HARDNESS TESTERS QNESS 60 EVO



BASIC MODULE

Qness 60 M/A/A+ EVO

- I Wide test force range (0.25 gf 62.5 kgf)
- ASTM+DAkkS certified Vickers diamond included
- Dynamic test turret with 8-position tool changer
- I White LED light with motorized aperture shuttering I Qpix Control2 Software with intuitive 3D control elements
- I Modular activation of INSPECT microscopy features I Fully automated, unmanned test and analysis cycles
- I Variant A+ only: Sample image camera with
- automatic image acquisition (49 x 37 mm)

PIONEERING TECHNOLOGY - UNIQUE IMPLEMENTATION

The Vickers / Knoop / Brinell hardness tester series Qness 60 EVO takes micro hardness testing to a whole new level: The high-end laboratory devices of the latest generation combine the best of both worlds – hardness testing and microscopy without compromise and with maximum operating convenience. The revolutionary optical system with color camera provides reproducible and reliable results every time.




MICRO HARDNESS TESTERS Qness 60 EVO


OPTIONAL MICROSCOPY FUNCTIONS WITH QPIX INSPECT SOFTWARE MODULES



INSPECT Layer Thickness Measurement Semi-automated gauging of horizontal, vertical and radial layers.



INSPECT Phase Analysis Automatic image object dimensioning.



INSPECT Grain Size Determination EDocumentation of statistical characteristics of grain size and segment lengths cutting through the grains.

HARDNESS TESTERS

MACRO HARDNESS TESTERS QNESS 250/750/3000 EVO



BASIC MODULE

Qness 250/750/3000 CS/C/M/E EVO

- 3 test force ranges 0.3 kgf to 3000 kgf in a machine
 4 machine versions to serve all applications and test piece size
- I Maximum test height of variant CS: 175 mm
- I Maximum test height of variant C: 395 mm
- I Maximum test height of variants E and M: 510 mm

NEXT GENERATION UNIVERSAL HARDNESS TESTING

The new Vickers / Brinell / Rockwell / Knoop hardness tester series EVO by QATM combines extremely short cycle times with maximum precision.



MACRO HARDNESS TESTERS Qness 250/750/3000 CS/C/M/E EVO 4.5

qatm.com

NESS TESTEDS



HARDNESS TESTER ROCKWELL HARDNESS TESTER QNESS 150 CS ECO



BASIC MODULE

Qness 150 CS ECO

- I Large test force range (1 kgf 250 kgf)
- I Direct depth gauging system
- I Robust, welded steel frame
- I High-quality steel sheet covers
- I Integrated LED workspace lighting
- I Capacitive 7" touch screen display

UNMATCHED SIMPLE ROCKWELL HARDNESS TESTING

The Rockwell hardness tester Qness 150 CS ECO is part of the QATM ECO product line and combines high-quality workmanship with maximum operation simplicity. The characteristic "C" shaped machine frame in robust and compact design ("S" for "small") gives the product its name.

The proven concept with fixed test head and up/down moving spindle has been standard in Rockwell hardness testing for many decades and is ideally suited for small to medium-sized test pieces and application in almost any work surroundings.



ROCKWELL HARDNESS TESTER Qness 150 CS ECO

HARDNESS TESTING PREMIUM HARDNESS TEST BLOCKS



HARDNESS TEST BLOCKS

- I The shape enables periodic testing to be automated
- I The permissible value deviation is engraved on each hardness test block
- I On request, grid lines can be engraved and multiple calibrations can be provided
- I All hardness test blocks are calibrated in our accredited laboratory according to the latest ISO and optional to ASTM standards.
- I Free access to our comprehensive range of software for the documentation of hardness tests.



HARDNESS TEST BLOCKS



OPTICAL ANALYZER - INVERSE MACROSCOPE OPTICAL ANALYZER QEYE 800



BASIC MODULE

Qeve 800

- I Fast, high-resolution and efficient optical analysis and measurement of specimens
- I Innovative LED analysis area illumination I 8.5 megapixel color camera system
- 20x optical zoom
- 35x combined zoom (optical and digital)

WELD SEAM MEASUREMENT - FAST, HIGH-RESOLUTION AND EFFICIENT

The new Qeye 800 impresses with fast, high-resolution and efficient optical analysis and measurement of specimens. Especially for standardized weld seam measurement and inspection according to DIN EN ISO 5817.

Measurement tools such as A dimension, depth burn-in, evaluation limits and standard-compliant inspection report are included as standard in the proven and user-friendly Qpix Control2 Software. Integrated graphical template mode with predefined measurement elements and QATM standard catalog, as well as management of customer-specific templates.

Qeye saves time, providing detailed analysis and measurement with supreme accuracy. Robust modern industrial design. Easy replacement of the glass sample carrier. Absolutely dust-tight due to assembly in a clean room.



OPTICAL ANALYZER Qeye 800

MORE HARDNESS TESTERS BROCHURES



MICRO HARDNESS TESTERS Qness 10/30/60 CHD Master/Master+



ONLINE **PRODUCT CONFIGURATOR** www.qatm.com



ROCKWELL HARDNESS TESTERS Qness 150 R, A/A+



MACRO HARDNESS TESTERS Qness 250/750 CA/CA+ Qness 250/750/3000 A/A+



NOTES





4444786

5. SYSTEM LAB/ VARIOUS

-

0

URABZUG





11



CONTENT SYSTEM LAB / COMPLEMENTING DEVICES

SYSTEM LAB	PAGE
Passive vibration-cushioned worktop	5.4
Laboratory table with vibration-cushioned hard rock plate	5.4
System lab fume cupboard	5.5
Pharmacy fume cupboard	5.8
Acid-Bases Cabinets, Safety Cabinets	5.10
System Lab Furniture	5.12

COMPLEMENTING DEVICES	
Engraver, compressor	5.14
Equipment for cold mounting	5.15
Ultrasonic cleaners	5.16



LABORATORY TABLE, PASSIVE VIBRATION-CUSHIONED WORKTOP



SYSTEM LAB FUME CUPBOARD



PHARMACY FUME CUPBOARD



ACID-BASES CABINETS



ENGRAVER




EQUIPMENT FOR COLD MOUNTING



ULTRASONIC CLEANERS



SYSTEM LAB PASSIVE VIBRATION-CUSHIONED WORKTOP



VIBRATION-DAMPED LAB TOP

The hard rock plate is integrated in an independent stand. It can easily be placed on lab tables or cabinets. Basic requirement for the passive vibration cushioned hard rock plate is a stable foundation, such as the QATM system furniture.

VIBRATION-DAMPED LAB TOP

I integrated passive vibration-cushioned hard rock plate

 Hard rock plate
 500 x 570 mm

 WxDxH
 600 x 600 x 140 mm

Order No.: A5810431

SHOCK-FREE WORK

Sensitive measuring devices e.g. microscopes, hardness testers, scales are very exacting regarding their environment. The new passive vibration cushioned hard rock plate reduces external vibrations which could influence the measuring results.

LABORATORY TABLE WITH VIBRATION-CUSHIONED HARD ROCK PLATE

- I made of extremely solid aluminum metal framework (powder-coated)
- I plate made of high-quality HPL
- I integrated passive vibration-cushioned hard rock plate
- I with integrated cable duct and cable inlet

Hard rock plate	500 x 570 mm
Max. load plate	up to 80 kg
Max. load table	up to 400 kg



1-fold



W x H x T 880 x 770 x 800 cm Order No.: M7500006

W x H x T 880 x 900 x 800 cm Order No.: M7500009

1½-fold



2-fold



W x H x T 1320 x 770 x 800 cm Order No.: M7500007 W x H x T 1320 x 900 x 800 cm Order No.: M7500010

MW x H x T 1760 x 770 x 800 cm <mark>Order No.: M7500008</mark>

W x H x T 1760 x 900 x 800 cm Order No.: M7500011

SYSTEM LAB SYSTEM LAB FUME CUPBOARD



The System lab fume cupboard is conceived to meet the requirements of materialographic laboratories. The color scheme perfectly matches our laboratory furniture and all QATM machines. The epoxy powder coated solid aluminum cabinet is largely chemical resistant and guarantees a long operating life. The modular designed System Lab fume cupboard corresponds to the DIN EN 14175 safety regulations and is therefore also suitable for other applications.



FUNCTIONS

The two integrated sockets in the inside can be switched on and off from the outside. The workspace is equipped with a shock wave safety relief. In addition to the water connection, a gas and compressed air tap can be integrated (option). Access-points are provided for other supply lines.

WORK TOP

The ceramic working top with sink, available in different sizes, will meet highest demands..

INSTALLATION ADVANCE

The fume cupboard is shipped in two parts and can be transported through all common doors. Installing the unit takes only short time.

BASE CUPBOARD

Different accessories as for example a cabinet for acids and bases can be integrated in the base cupboard.

SASH

The electronic control of the sash shuts down automatically. In case of deviation from the stipulated airflow, the digital airflow monitoring system warns with acoustic and optic signals. The fume cupboard comes with a movement sensor for improved safety.







BASIC MODULE

SYSTEM LAB FUME CUPBOARD

- I tested according to DIN EN 14175
- I closed system with digital air-flow monitoring
- I single piece sash made of compound glass with automatic closure
- I integrated control panel at eye level
- I two integrated sockets switchable from outside
- I illumination module with shock wave safety relief
- I aluminium case, powder coated

Order No.: M7510000

EQUIPMENT

POWER SUPPLY Equipment 1 230 V/50 Hz (1Ph/N/PE) Order No.: A7510001

CONTROL SYSTEM

Equipment 1 Air flow monitoring | digital air-flow monitoring with optic and acoustic signal

Order No.: A7510010

Equipment 2

110 V/60 Hz (1Ph/N/PE) Order No.: A7510002

Equipment 2

Automatic air flow control I digital air-flow monitoring with optical and acoustic signal and automatic control Order No.: A7510011

SASH TYPE

Equipment 1 | Manual sash

Order No.: A7510015

WORK SURFACE Equipment 1

I Ceramic worktop with sink

Order No.: A7510022

Equipment 2
I Electronic controlled sash
Order No.: A7510016

Equipment 2

- Ceramic worktop with sink*
 Sink WxHxD
 360x250x360 mm
- Order No.: A7510050
- * only combinable with article A7510033 or A7510034



5.6

510015

qatm.com



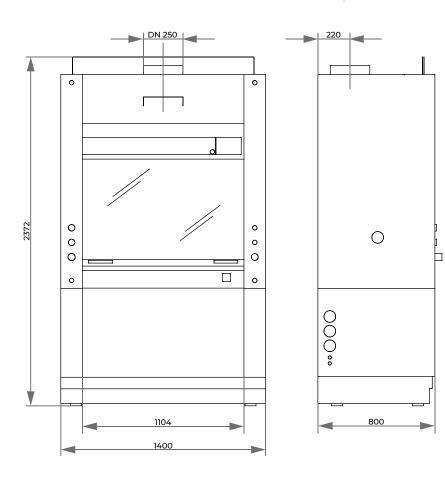
EQUIPMENT		
BASE CUPBOARD		
Equipment 1	Equipment 2	Equipment 3
Cupboard	Cupboard for large sink	Acid/base cupboard
l 2 storages per chamber		 2 storages per chamber 2 PVC collecting trays with exhaust air piping
Order No.: A7510031	Order No.: A7510034	Order No.: A7510032
Equipment 4	Equipment 5	
Acid/base cupboard for large sink	Safety cupboard	
	I for the storage of flammable liquids	
Order No.: A7510033	Order No.: A7510036	

MEDIA RAIL

Integrated taps		
Equipment 1	Equipment 2	Equipment 3
Water	Compressed air	Gas
Order No.: A7510040	Order No.: A7510041	Order No.: A7510042

SPECIFICATIONS

		Sash	
Workspace WxHxD	1300x700x630 mm	Sash opening	500 mm
WxHxD	1400x2372x800 mm	Max. sash opening	650 mm
Min. ceiling height	2500 mm		
Weight	~ 280 kg		





SYSTEM LAB PHARMACY FUME CUPBOARD



Pharmacy fume cupboard with base cabinet (base cabinet not included in delivery)

> The pharmacy fume cupboard according to DIN 12924 Part 4: 2012 is designed for the extraction of less toxic substances at workplaces and is ideally suited for the safe handling of chemicals and protection against harmful vapors and explosive atmospheres. In its design, it is space-saving and flexible in use.

AIR FLOW MONITORING

The hazardous substance workstation is equipped with monitoring electronics. Proper operation is indicated by green LEDs. A visual and acoustic signal indicates any irregularities in



operation. On-off switch, light switch and exhaust are integrated.

LAB QUALITY

The robust construction made of chemically highly resistant, plastic-coated fine steel sheet is equipped with a continuously height-adjustable acrylic glass slide. Easily accessible, glare-free lighting completely illuminates the work area. The work surface is made of mostly chemical-resistant plastic.

INSTALLATION

The pharmacy fume cupboard can simply be set up on a tabletop. For daily use in the laboratory, it is recommended to combine it with an acid-bases cabinet or safety cabinet.

MEDIA SUPPLY

Cold water supply, drain and two sockets are provided. The controls are located on the front side for easy access.







Pharmacy fume cupboard for connection to customer's existing exhaust air system

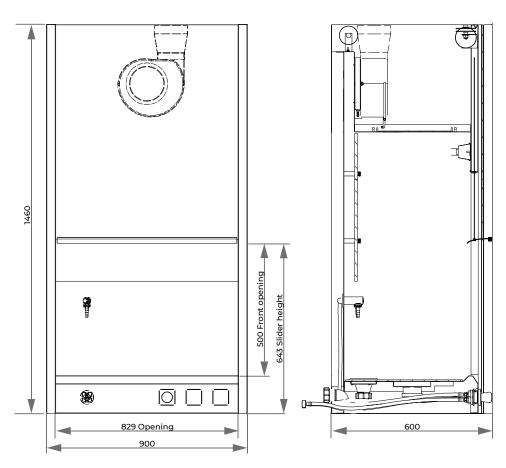
BASIC MODULE

PHARMACY FUME CUPBOARD **ACCORDING TO DIN 12924 PART 4: 2012**

- I safe handling of chemicals, protection against harmful vapors and explosive atmospheres I easy to set up on a table top
- I robust construction made of chemically highly
- resistant, plastic-coated sheet steel
- I work surface made of plastic
- I steplessly height-adjustable acrylic glass slider I Air-technical test by recognized test center
- I incl. monitoring electronics
- I with integrated exhaust fan
- I incl. workstation light
- I media supply and sockets:
 - 1 x water, cold (WNC)
 - 1 x drain
 - 2 x socket 230 V

Order No.: 95009711

SPECIFICATIONS			
Exhaust air			
Connection	DN100	Interior dim. HxWxD	924x890x440 mm
Flow rate	330 m³/h	Outer dim. HxWxD	1460x900x600 mm
Devices pressure loss	315 Pa	Weight	100 kg
Waste water			
Connection	1.5 Zoll	Further information on request.	





SYSTEM LAB ACID-BASES CABINET



Acid-bases cabinet

Storage of Chemicals

The System lab cabinet with acid-bases compartment and air flow monitoring is designed for lab-use and an essential element of lab equippment. The cabinet serves as safe and correct

AIR FLOW MONITORING

Air flow monitoring is controlled by an integrated pressure sensor. The cabinet is ventilated by connection piece (DN75) on the backside.

HANDLES

The handles fulfil highest demands on ergonomics and design and are supplementary equipped with an antibacterial coating.



storage for acids and bases in workrooms. The safety cabinet is specially suitable for the storage of flammable liquids.

OPERATION

The cabinet consists of two compartments for storing acids and bases, which can be used and closed separately from each other. Each of both compartments is equipped with two removable PP trays on a sliding shelf.



The outer frame is made of powder-coated aluminium, the inner frame consists of melamin-coated HPL composite panel. Doors and sliding shelves are manufactured of resistant HPL solid material. To be protected from aggressive chemical fume, hinges are attached outside. The safety cabinets are designed for storage of flammable liquids in the workplace according to EN14470-120 (Annex L). In case of fire, the doors seal automatically. A combination of two cabinet variants is possible..

5.10

Safety cabinet

LAB QUALITY





for 2-line-body H 800 mm

ACID-BASES CABINET

SYSTEM LAB CABINET WITH ACID-BASES-COMPARTMENT AND AIR FLOW MONITORING

I outer body made of powder-coated aluminium

I inner frame made of melamin coated HPL composite panel I doors and sliding shelves made of resistant HPL solid material

- I removable Polypropylene (PP) trays on each sliding e
- I both doors (opening angle approx. 100°) separatly operate and lockable I hinges outside to be protected against aggressive chemical fume
- I ventilation by connection piece (DN75) on backside



for 2-line-body H 800 mm



for 2-line-body H 800 mm



for 3-line-body H 800 mm

SYSTEM-LAB CABINET

The modules can be combined with the elements of the laboratory system according to the requirements and, for example be supplemented with shelves. All inserts are available for 800 and 900 cabinet height.



for 3-line-body H 800 mm

SAFETY CABINET

SYSTEM LAB CABINET FOR STORING FLAMMABLE LIQUIDS WITH AIR FLOW MONITORING

- I outer body made of powder-coated aluminium
- I inner body corresponds to the fire resistance class F90 according to DIN 4102
- I safety in case of fire: self-closing drawers and doors by the integrated thermal release
- I doors and drawers separately operable and lockable
- I doors lockable in any position (approx. 135 ° opening angle)
- I cabinet interior completely visible
- I insert trays of PE or PP, increased protection against corrosion; removable for easy cleaning
- I ventilation by connection piece (DN75) on backside

COMBINATION OF ACID-BASES AND SAFETY CABINET



for 3-line-body H 800 mm



SYSTEM LAB SYSTEM LAB FURNITURE



The concept of our system lab furniture is founded on 4 corner stones:

Quality

Criteria for our furniture are based on the exacting requirements of industry and laboratories. The combination of high-quality materials and carefully thought-out construction guarantees stability and lasting quality.

Flexibility

The QATM-system provides a customized and flexible platform for personal workspaces, entire buildings, and everything in between.

Functionality

Archiving solutions and covered cable guides ensure a well-organized and efficient workplace.

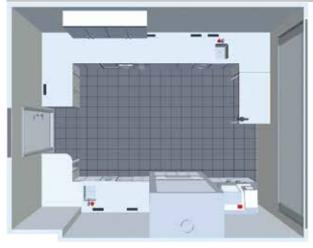
Design

Clean lines and high-quality materials create a fascinating, timeless and homogeneous style.





LAB PLANNING













BROCHURE SYSTEM LAB FURNITURE For a complete overview of System Lab Furniture, please refer to our separate brochure.



ENGRAVER, COMPRESSOR





I engraver to label metal, glass and plastic; with 6 different points Order No.: 95006339

ACCESSORIES

SET OF SPARE POINTS Order No.: Z5690032



COMPRESSOR WHISPER QUIET

I very low noise emission

I incl. pressure reduction filter

I suitable for providing compressed air to

QATM machines.

VERSION SMALL	VERSION LARGE
230 V/50 Hz	230 V/50 Hz
Order No.: 92007465	Order No.: 92007464
110 V/60 Hz	110 V/60 Hz
Order No.: 92007467	Order No.: 92007466

SPECIFICATIO	NS		VERSION SMALL	VERSION LARGE
Max. pressure	8 bar	Capacity	17 ltr./min	50 ltr./min
Tank	4 ltr.	Motor	0.13 kW	0.34 kW
WxHxD	420 x 300 x 310 mm	Sound	35 dB[A] 1 m	45 dB[A] 1 m
Weight	21 kg	pressure level		



SAMPLE DRYER

- I hot air fan with pressure sensor
- I stand made of HPL solid material
- I perforated stainless steel bowl to place the samples to be dryed
- I water protective mat below stainless steeel bowl

230 V/50 Hz

Order No.: A5810355

110 V/60 Hz

Order No.: A5810356

SPECIFICATIONS

Stainless steel bowl	300 x 150 x 40 mm
WxHxD	350 x 670 x 370 mm
Power	2200 W

COMPLEMENTING DEVICES - ENGRAVER, COMPRESSO

5.14

qatm.com







I for bubble free hardening of methacrylates, eg. Technovit 4004, KEM 20I compressed air required

Order No.: 92002281

SPECIFICATIONS

WxHxD

340 x 340 x 255 mm





INFILTRATION SET

- I for cold mounting in vacuum
- I desiccator incl. non-return valve, vacuum pump, hose and pressure gauge

Order No.: Z6510000

INFILTRATION UNIT

- I for cold mounting in vacuum
- I desiccator with mechanic dosing and vacuum
- pump
- I rotating disc

Order No.: M6500001

SPECIFICATIONS

for PTFE-mouting cups	8 cups Ø 50 mm 9 cups Ø 40 mm
Vacuum pressure	0.8 bar
Power supply	230 V/50 Hz (1 Ph)
Power	60 W
WxHxD	330 x 270 x 300 mm









I rotary button operation

I digital rotary button

Order No.: 92008793

VARIOUS **ULTRASONIC CLEANERS**



US 52







DT 52H

SPECIFICATIONS			
Inside ~ WxHxD	150 x 140 x 100 mm	HF power	60 W
Content	1.8 ltr.	Power	230 V/50 Hz (1 Ph/N/PE)



US 100



US 100H





DT 100H

SPECIFICATIONS

	3
BANDELIN	
-	-9065

Order No.: 92002608	
COVER VA Order No.: 92002631	

US 52H

DT 52H

operation

1 140 W heating

I 140 W heating Order No.: 92008790

ULTRASONIC CLEANER 52

I rotary button operation

Order No.: 92002607

I digital rotary button

Order No.: 92008792

PERFORATED INSERT BASKET

ACCESSORIES

US 52

DT 52

operation

ULTRASONIC CLEANER 100			
US 100	US 100H		
I rotary button operation	I rotary button operation I 140 W heating		
Order No.: 92002613	Order No.: 92002610		
DT 100	DT 100H		
digital rotary button operation	I digital rotary button operationI 140 W heating		
Order No.: 92008794	Order No.: 92008795		
ACCESSORIES			
PERFORATED INSERT BASKET			
Order No.: 92002609	A CONTRACT		

COVER VA Order No.: 92002632



SPECIFICATIONS			
Inside ~ WxHxD	240 x 140 x 100 mm	HF power	80 W
Content	3 ltr.	Power	230 V/50 Hz (1 Ph/N/PE)

qatm.com

.





US 255



DT 255

SPECIFICATIONS

Inside ~ WxHxD Content



DT 255H

5.4 ltr.

300 x 15

ULTRASONIC CLEANER 255

US 255	US 255H
I rotary button operation	I rotary button operation I 280 W heating
Order No.: 92008791	Order No.: 92002611
DT 255	DT 255H
I digital rotary button	I digital rotary button

operation Order No.: 92008797

operation 280 W heating Order No.: 92008796

ACCESSORIES

PERFORATED INSERT BASKET Order No.: 92002612

COVER VA Order No.: 92002633

50 x 150 mm	HF power	160 W
	Power	230 V/50 Hz (1 Ph/N/PE)



RK 106



DT 106

SPECIFICATIONS

Inside Ø/H	240/130 mm	HF power	120 W
Content	5.6 ltr.	Power	230 V/50 Hz (1 Ph/N/PE)

5.17

qatm.com

ULTRASONIC CLEANER 106 RK 106 I rotary button operation

Order No.: 92005839

DT 106 I digital rotary button operation Order No.: 95001285

ACCESSORIES PERFORATED INSERT BASKET Order No.: 92005840

COVER VA Order No.: 92005841





NOTES

NOTES	



Sign up for our newsletter!

You will occasionally receive exclusive information on seminars/webinars, applications and product news.

Subscribe now:



www.qatm.com/newsletter (You may unsubscribe any time)

This webinar offers an introduction into mounting techniques used for materialogr sample proparation. Basic concepts and terms are elaborated. The main focus is application examples and application tips. Commonly occurring midakes, and or application examples and application busices and application to app This webinar offers an introduction into mounting techniques of anothe means ration, such mountains and terms are alaberated. application examples and application tips, commonly occurring mistakes, and col The weblinar is primarily tocused on beginners of lateral extrants, who are inter-fundamentate and have india cractical experience in material onracivthe webinar is primarily tocused on beginners or lateral entrants, who fundamentals and have intile practical experience in materialography.

Live Webinar: Materialographic Mounting - Basics

MATA

and Applications

We look forward to your participation, QATM - Materialography & Hardness Testing

Join our live webinar and learn from our expens from the Date & Time Questions from attendees are velopme throughout the Questions from attendees are velcome throughout the presentations and vill be answered by our expert teams comfort of your deski The presentations will be held in English, attendance is per-

FREE. • Wednesday, May 26, 2021

Date:

Time:

Presented by

• 09:00 - 09:45 CEST" • 16:00 - 16:45 CEST"

+CEST#Central Burcowar



ATM Qness GmbH

Fax:

Phone: +49 2681 9539-0

ATM Qness GmbH

Reitbauernweg 26 5440 Golling

Phone: +43 6244 34393 +43 6244 3439330 Fax:

part of VERDER scientific

info@qatm.com www.qatm.com

+49 2681 9539-20